# SINGLE AUDIT

# FOR THE YEAR ENDED JUNE 30, 2006



Auditor of State Betty Montgomery



Mary Taylor, CPA Auditor of State

January 9, 2007

The attached audit report was completed and prepared for release prior to the commencement of my term of office on January 8, 2007. Thus, I am certifying this audit report for release under the signature of my predecessor.

Mary Jaylor

MARY TAYLOR, CPA Auditor of State

88 E. Broad St. / Fifth Floor / Columbus, OH 43215-3506 Telephone: (614) 466-4514 (800) 282-0370 Fax: (614) 466-4490 www.auditor.state.oh.us This Page is Intentionally Left Blank.

#### TABLE OF CONTENTS

TITLE	PAGE
Independent Accountants' Report on Internal Control Over Financial Reporting and on Compliance and Other Matters Required by <i>Government Auditing Standards</i>	1
Independent Accountants' Report on Compliance with Requirements Applicable to Its Major Federal Program and on Internal Control Over Compliance in Accordance with OMB Circular A-133	3
Federal Awards Revenues and Expenses Schedule	5
Notes to Federal Awards Revenues and Expenses Schedule	6
Schedule of Findings	7

This page intentionally left blank.



Auditor of State Betty Montgomery

#### INDEPENDENT ACCOUNTANTS' REPORT ON INTERNAL CONTROL OVER FINANCIAL REPORTING AND ON COMPLIANCE AND OTHER MATTERS REQUIRED BY *GOVERNMENT AUDITING STANDARDS*

HOPE Academy Northwest Campus Cuyahoga County 1441 W. 116th Street Cleveland, Ohio 44102

To the Board of Directors:

We have audited the financial statements of HOPE Academy Northwest Campus, Cuyahoga County, Ohio, (the School) as of and for the year ended June 30, 2006, and have issued our report thereon dated December 8, 2006. We conducted our audit in accordance with auditing standards generally accepted in the United States of America and the standards applicable to financial audits contained in the Comptroller General of the United States' *Government Auditing Standards*.

#### Internal Control Over Financial Reporting

In planning and performing our audit, we considered the School's internal control over financial reporting to determine our auditing procedures to express our opinion on the financial statements and not to opine on the internal control over financial reporting. Our consideration of the internal control would not necessarily disclose all matters in the internal control over financial reporting that might be material weaknesses. A material weakness is a reportable condition in which the design or operation of one or more of the internal control components does not reduce to a relatively low level the risk that misstatements caused by error or fraud in amounts material to the financial statements we audited may occur and not be timely detected by employees when performing their assigned functions. We noted no matters involving the internal control over financial reporting and its operation that we consider material weaknesses.

#### **Compliance and Other Matters**

As part of reasonably assuring whether the School's financial statements are free of material misstatement, we tested its compliance with certain provisions of laws, regulations, contracts, and grant agreements, noncompliance with which could directly and materially affect the determination of financial statement amounts. However, providing an opinion on compliance with those provisions was not an objective of our audit and, accordingly, we do not express an opinion. The results of our tests disclosed no instances of noncompliance or other matters we must report under *Government Auditing Standards*. In a separate letter to the School's management dated December 8, 2006, we reported other matters related to noncompliance we deemed immaterial.

 101 Central Plaza South / 700 Chase Tower / Canton, OH 44702

 Telephone: (330) 438-0617
 (800) 443-9272
 Fax: (330) 471-0001

 www.auditor.state.oh.us

HOPE Academy Northwest Campus Cuyahoga County Independent Accountants' Report on Internal Control Over Financial Reporting and on Compliance and Other Matters

Required by *Government Auditing Standards* Page 2

We intend this report solely for the information and use of the audit committee, management, Board of Directors, federal awarding agencies, and pass-through entities. It is not intended for anyone other than these specified parties.

Betty Montgomery

Betty Montgomery Auditor of State

December 8, 2006



Auditor of State Betty Montgomery

#### INDEPENDENT ACCOUNTANTS' REPORT ON COMPLIANCE WITH REQUIREMENTS APPLICABLE TO ITS MAJOR FEDERAL PROGRAM AND ON INTERNAL CONTROL OVER COMPLIANCE IN ACCORDANCE WITH OMB CIRCULAR A-133

HOPE Academy Northwest Campus Cuyahoga County 1441 W. 116th Street Cleveland, Ohio 44102

To the Board of Directors:

#### Compliance

We have audited the compliance of HOPE Academy Northwest Campus, Cuyahoga County, Ohio, (the School) with the types of compliance requirements described in the U.S. Office of Management and Budget (OMB) Circular A-133, Compliance Supplement that apply to its major federal program for the year ended June 30, 2006. The summary of auditor's results section of the accompanying Schedule of Findings identifies the School's major federal program. The School's management is responsible for complying with the requirements of laws, regulations, contracts, and grants applicable to each major federal program. Our responsibility is to express an opinion on the School's compliance based on our audit.

We conducted our audit of compliance in accordance with auditing standards generally accepted in the United States of America; the standards applicable to financial audits contained in *Government Auditing Standards* issued by the Comptroller General of the United States; and OMB Circular A-133, *Audits of States, Local Governments, and Non-Profit Organizations*. Those standards and OMB Circular A-133 require that we plan and perform the audit to reasonably assure whether noncompliance occurred with the types of compliance requirements referred to above that could directly and materially affect a major federal program. An audit includes examining, on a test basis, evidence about the School's compliance with those requirements and performing other procedures we considered necessary in the circumstances. We believe our audit provides a reasonable basis for our opinion. Our audit does not provide a legal determination on the School's compliance with those requirements.

In our opinion, the HOPE Academy Northwest Campus complied, in all material respects, with the requirements referred to above that apply to its major federal program for the year ended June 30, 2006.

 101 Central Plaza South / 700 Chase Tower / Canton, OH 44702

 Telephone: (330) 438-0617
 (800) 443-9272
 Fax: (330) 471-0001

 www.auditor.state.oh.us

HOPE Academy Northwest Campus Cuyahoga County Independent Accountants' Report on Compliance with Requirements Applicable to Its Major Federal Program and on Internal Control Over Compliance in Accordance with OMB Circular A-133 Page 2

#### **Internal Control Over Compliance**

The School's management is responsible for establishing and maintaining effective internal control over compliance with requirements of laws, regulations, contracts, and grants applicable to federal programs. In planning and performing our audit, we considered the School's internal control over compliance with requirements that could directly and materially affect a major federal program to determine our auditing procedures for the purpose of expressing our opinion on compliance and to test and report on internal control over compliance with OMB Circular A-133.

Our consideration of the internal control over compliance would not necessarily disclose all matters in the internal control that might be material weaknesses. A material weakness is a reportable condition in which the design or operation of one or more of the internal control components does not reduce to a relatively low level the risk that noncompliance with applicable requirements of laws, regulations, contracts and grants caused by error or fraud that would be material in relation to a major federal program being audited may occur and not be timely detected by employees when performing their assigned functions. We noted no matters involving the internal control over compliance and its operation that we consider to be material weaknesses.

#### Federal Awards Revenues and Expenses Schedule

We have audited the financial statements of the School as of and for the year ended June 30, 2006, and have issued our report thereon dated December 8, 2006. Our audit was performed to form an opinion on the basic financial statements taken as a whole. The accompanying Federal Awards Revenues and Expenses Schedule is presented for purposes of additional analysis as required by OMB Circular A-133 and is not a required part of the basic financial statements. We subjected this information to the auditing procedures applied in the audit of the basic financial statements. In our opinion, this information is fairly stated, in all material respects, in relation to the basic financial statements taken as a whole.

We intend this report solely for the information and use of the audit committee, management, Board of Directors, federal awarding agencies, and pass-through entities. It is not intended for anyone other than these specified parties.

Betty Montgomeny

Betty Montgomery Auditor of State

December 8, 2006

#### FEDERAL AWARDS REVENUES AND EXPENSES SCHEDULE FOR THE YEAR ENDED JUNE 30, 2006

Federal Grantor Pass Through Grantor/ Program Title	Pass Through Entity Number	Federal CFDA Number	Revenues	Expenses
U.S. DEPARTMENT OF AGRICULTURE Passed Through Ohio Department of Education				
Child Nutrition Cluster:				
National School Lunch Program	133678-LLP	10.555	\$96,225	\$96,225
School Breakfast Program	133678-06PU	10.553	27,548	27,548
Total U.S. Department of Agriculture - Child Nutrition Cluster			123,773	123,773
U.S. DEPARTMENT OF EDUCATION Passed Through Ohio Department of Education				
Special Education Grants to States (IDEA Part B)	133678-6BSF-2006	84.027	73,887	73,887
Improving Teacher Quality State Grants	133678-TRS1-2006	84.367	19,314	19,314
Education Technology State Grants	133678-TJS1-2006	84.318	947	947
Grants to Local Educational Agencies (ESEA Title 1)	133678-C1S1-2006	84.010	403,624	403,624
Innovative Educational Program Strategies	133678-C2S1-2006	84.298	821	821
Public Charter School Subsidy	133678-CH-S1-01	84.282	150,000	150,000
Safe and Drug-Free Schools and Communities State Grants	133678-DRS1-2006	84.186	3,559_	3,559
Total U.S. Department of Education			652,152	652,152
Total			\$775,925	\$775,925

The accompanying notes are an integral part of this schedule.

#### NOTES TO THE FEDERAL AWARDS REVENUES AND EXPENSES SCHEDULE FISCAL YEAR ENDED JUNE 30, 2006

#### **NOTE A - SIGNIFICANT ACCOUNTING POLICIES**

The accompanying Federal Awards Revenues and Expenses Schedule (the Schedule) summarizes activity of the School's federal award programs. The Schedule has been prepared using the full accrual basis of accounting.

#### SCHEDULE OF FINDINGS OMB CIRCULAR A -133 § .505 FOR THE YEAR ENDED JUNE 30, 2006

#### 1. SUMMARY OF AUDITOR'S RESULTS

(d)(1)(i)	Type of Financial Statement Opinion	Unqualified
(d)(1)(ii)	Were there any material control weakness conditions reported at the financial statement level (GAGAS)?	No
(d)(1)(ii)	Were there any other reportable control weakness conditions reported at the financial statement level (GAGAS)?	No
(d)(1)(iii)	Was there any reported material noncompliance at the financial statement level (GAGAS)?	No
(d)(1)(iv)	Were there any material internal control weakness conditions reported for major federal programs?	No
(d)(1)(iv)	Were there any other reportable internal control weakness conditions reported for major federal programs?	No
(d)(1)(v)	Type of Major Programs' Compliance Opinion	Unqualified
(d)(1)(vi)	Are there any reportable findings under § .510?	No
(d)(1)(vii)	Major Programs (list):	CFDA #84.010 – Grants to Local Educational Agencies (ESEA Title I)
(d)(1)(viii)	Dollar Threshold: Type A\B Programs	Type A: > \$ 300,000 Type B: all others
(d)(1)(ix)	Low Risk Auditee?	No


#### 2. FINDINGS RELATED TO THE FINANCIAL STATEMENTS REQUIRED TO BE REPORTED IN ACCORDANCE WITH GAGAS

None.

#### 3. FINDINGS AND QUESTIONED COSTS FOR FEDERAL AWARDS

None.

# **Comprehensive Annual Financial Report** *For the Year Ended June 30, 2006*



HOPE Academy Northwest Campus *Cleveland, Ohio* 

# Hope Academy Northwest Campus Cleveland, Ohio

**Comprehensive Annual Financial Report For the Year Ended June 30, 2006** 

Prepared by the Fiscal Officer and the School Finance Office Staff.

This page intentionally left blank.

# HOPE ACADEMY NORTHWEST CAMPUS COMPREHENSIVE ANNUAL FINANCIAL REPORT FOR THE YEAR ENDED JUNE 30, 2006

# **TABLE OF CONTENTS**

Page

## **INTRODUCTORY SECTION**

Letter of Transmittal	i
Board of Directors	iv
Government Finance Officers Association Certificate	
FINANCIAL SECTION	
Independent Accountants' Report	1
Management's Discussion and Analysis	3
Basic Financial Statements:	
	_
Statement of Net Assets	7
Statement of Revenues, Expenses, and	0
Changes in Net Assets	8
Statement of Cash Flows	0
Statement of Cash Flows	9
Notes to the Basic Financial Statements	11
Notes to the basic r-manetal statements	

# STATISTICAL TABLES

Operating Expenses by Category – Last Two Fiscal Years	25
Operating and Non-Operating Revenues – Last Two Fiscal Years	26
Full Time Equivalent (FTE) Enrollment – Last Two Fiscal Years	27
Grant Revenues By Source – Last Two Fiscal Years	28
Net Assets – Last Two Fiscal Years	29
State Basic Aid - Per Pupil Funding Amount – Last Two Fiscal Years	30
Student Population by Resident District-2006 Fiscal Year	31
Miscellaneous Statistics	32

# Introductory Section



1441 W. 116th St. Cleveland, Ohio 44102 216-226-6800 [P] 216-226-8501 [F] www.hope-academies.com

December 31, 2006

HOPE Academy Northwest Campus Community Members of the Board of Directors

We are pleased to present the Comprehensive Annual Financial Report (CAFR) of the HOPE Academy Northwest Campus (the School) for the fiscal year ended June 30, 2006. The CAFR is designed to assist and guide the reader in understanding its contents. The report consists of three major sections:

#### Introductory Section

The Introductory Section includes the Transmittal Letter and a list of our Board members.

#### Financial Section

The Financial Section consists of the Independent Accountants' Report, Management's Discussion and Analysis, and the Basic Financial Statements as well as the Notes to the Basic Financial Statements that provide an overview of the School's financial position and operating results.

#### Statistical Section

The Statistical Section includes selected financial and demographic information about the School on a multi-year basis.

The School's management is responsible for the reliability of the data presented and the completeness of the presentation, including all disclosures. To the best of our knowledge, the enclosed data is accurate in all material respects and is reported in a manner designed to present fairly the financial position and results of operations of the School. All disclosures necessary to enable the reader to gain an understanding of the School's financial activities have been included.

Further, the School has established a comprehensive framework that is designed to compile sufficient reliable information for the preparation of its financial statements in accordance with generally accepted accounting principles (GAAP). Because the cost of internal controls should not outweigh their benefits, the School's comprehensive framework of internal controls has been designed to provide reasonable rather than absolute assurance that the financial statements will be free from material misstatements.

Ohio law requires independent audits be performed on all financial operations of the School either by the Auditor of State or an independent public accounting firm in accordance with generally accepted accounting principles (GAAP) and generally accepted auditing standards (GAAS). The Auditor of State's Office rendered an opinion on the School's financial statements as of June 30, 2006 and the Independent Accountants' Report on the Basic Financial Statements is included in the Financial Section herein.

i

Letter of Transmittal Page Two

As required by GASB Statement No. 34, "Basic Financial Statements – and Management's Discussion and Analysis – for State and Local Governments", management is also responsible for preparing a discussion and analysis of the School. This Letter of Transmittal is designed to complement the Management's Discussion and Analysis and should be read in conjunction with it. This discussion follows the Independent Accountants' Report and provides an assessment of the School's finances for fiscal year 2006 and the outlook for the future.

#### Profile of the Government

Ohio charter schools began operating after the passage of a 1997 State law. Charter schools, commonly referred to as "community schools" in Ohio, are public, non-profit, non-sectarian schools established to operate independently of any School District. These schools also are exempt from many of the education laws of the State allowing them to bring innovation and efficiency to the traditional education model. More importantly, the passage of this law made the concept of school choice a reality in Ohio. As required by law, each of these community schools must have a sponsor. HOPE Academy Northwest Campus is sponsored by the Ohio Council for Community Schools (OCCS). OCCS provides oversight and advisory services to 45 community schools throughout the State serving nearly 17,000 children.

HOPE Academy Northwest Campus is an elementary school offering grades K-8. The School, which first opened its doors in August of 2004, is located in the city of Cleveland, Ohio, and is run by a five member Board of Directors. The School looks to its increased second year enrollment as a measure of its success (see more at <u>www.hope-academies.com</u>). The School has contracted with White Hat Management, LLC and its subsidiaries (the Company) to operate the School on a day-to-day basis. White Hat Management is a national leader in professional education management that serves nearly 18,000 students across multiple states. The Company has managed the School since its inception.

#### Economic Issues

Since the enactment of community school legislation, the School has been funded solely on the per pupil funding set forth by State of Ohio (See the Statistical Section for historical funding levels). Although per pupil funding in the State has increased over the past several years, this amount is still less than the amount that traditional school districts in the State receive per pupil, primarily because community schools are not authorized by statute to levy taxes in the communities that they operate in. By comparison, the Cleveland City School District receives nearly \$13,000 in average per pupil funding from all sources whereas the School, which is also located in the City of Cleveland, receives only about \$8,600. These disparities in funding are in part, the reason why contracting with a professional educational management firm like White Hat Management was an attractive option. By managing multiple schools, the Company is able to gain operational efficiencies that are more difficult to achieve in a stand-alone school. See Note 9 for a full description of services provided by the Company.

As discussed later, the School was funded on 378 full-time equivalent students for fiscal year 2006. As of the date of this letter, the School has continued to experience strong enrollment keeping the School at its capacity. Based on the School's consistent enrollment, coupled with increases in State funding, it is expected that revenues for fiscal year 2007 will exceed those of fiscal year 2006.

Also, management companies that operate schools in the State of Ohio are now required to provide more disclosure on how monies paid by the School to the company are spent. Auditor of State Bulletin No. 2004-009 provided the guidelines of how management companies are expected to comply with this new provision and Note 11 to the basic financial statements under the Financial Section includes the required information for fiscal year ended June 30, 2006.

Letter of Transmittal Page Three

#### Awards and Acknowledgments

The Government Finance Officer's Association of the United States and Canada (GFOA) awarded a Certificate of Achievement for Excellence in Financial Reporting to the Hope Academy Northwest Campus for its CAFR for the year ended June 30, 2005. This was the first year that the School has received the award. The Certificate of Achievement is a prestigious national award, recognizing conformance with the highest standards for preparation of state and local government financial reports.

In order to be awarded a Certificate of Achievement, a government unit must publish an easily readable and efficiently organized CAFR, whose contents conforms to program standards. The CAFR must satisfy both generally accepted accounting principles and applicable legal requirements. A Certificate of Achievement is valid for a period of one year only. We believe our current report, which is included herein, will conform to the high standards required by the Certificate of Achievement program.

The Comprehensive Annual Financial Report was prepared by the fiscal management team for the School. Their commitment to this process has helped to make this report possible. I would also like to thank Ms. Childs and other members of the Board of Directors for their support in this effort.

Finally, we would like to thank our School community for entrusting us with the education of your children. *You* are the reason we are here. We are committed to bettering our students, their parents and the communities we serve by providing the very best alternative in public education.

Sincerely,

ngela m. neeley Angela Neelev

Fiscal Officer HOPE Academy Northwest Campus

Bonnie Childs

Bonnie Childs President, Board of Directors HOPE Academy Northwest Campus

# HOPE Academy Northwest Campus Board of Directors June 30, 2006

Michelle Thomas*	Board President
Robert Engles	Board Member
K. Tyson Fankhauser	Board Member
Renea Collins	Board Member
Bonnie Childs	Board Member

\*Michelle Thomas resigned from the Board of Directors in July 2005. Bonnie Childs was appointed Board President at that time.

Certificate of Achievement for Excellence in Financial Reporting

Presented to

# Hope Academy Northwest Campus

# Ohio

For its Comprehensive Annual Financial Report for the Fiscal Year Ended June 30, 2005

A Certificate of Achievement for Excellence in Financial Reporting is presented by the Government Finance Officers Association of the United States and Canada to government units and public employee retirement systems whose comprehensive annual financial reports (CAFRs) achieve the highest standards in government accounting and financial reporting.

Carla E perge

President

fry R. Ener

Executive Director



# **Financial Section**



# Auditor of State Betty Montgomery

#### INDEPENDENT ACCOUNTANTS' REPORT

HOPE Academy Northwest Campus Cuyahoga County 1441 W. 116th Street Cleveland, Ohio 44102

To the Board of Directors:

We have audited the accompanying basic financial statements of the HOPE Academy Northwest Campus, Cuyahoga County, Ohio, (the School) as of and for the year ended June 30, 2006, as listed in the Table of Contents. These financial statements are the responsibility of the School's management. Our responsibility is to express an opinion on these financial statements based on our audit.

We conducted our audit in accordance with auditing standards generally accepted in the United States of America and the standards applicable to financial audits contained in the Comptroller General of the United States' *Government Auditing Standards*. Those standards require that we plan and perform the audit to reasonably assure whether the financial statements are free of material misstatement. An audit includes examining, on a test basis, evidence supporting the amounts and disclosures in the financial statements. An audit also includes assessing the accounting principles used and significant estimates made by management, as well as evaluating the overall financial statement presentation. We believe that our audit provides a reasonable basis for our opinion.

In our opinion, the financial statements referred to above present fairly, in all material respects, the net assets of HOPE Academy Northwest Campus, Cuyahoga County, Ohio, as of June 30, 2006, and the changes in its net assets and its cash flows for the year then ended in conformity with accounting principles generally accepted in the United States of America.

In accordance with *Government Auditing Standards*, we have also issued our report dated December 8, 2006, on our consideration of the School's internal control over financial reporting and our tests of its compliance with certain provisions of laws, regulations, contracts and grant agreements and other matters. While we did not opine on the internal control over financial reporting or on compliance, that report describes the scope of our testing of internal control over financial reporting and compliance and the results of that testing. That report is an integral part of an audit performed in accordance with *Government Auditing Standards*. You should read it in conjunction with this report in assessing the results of our audit.

 101 Central Plaza South / 700 Chase Tower / Canton, OH 44702

 Telephone: (330) 438-0617
 (800) 443-9272
 Fax: (330) 471-0001

 www.auditor.state.oh.us

HOPE Academy Northwest Campus Cuyahoga County Independent Accountants' Report Page 2

Management's Discussion and Analysis is not a required part of the basic financial statements but is supplementary information the Governmental Accounting Standards Board requires. We have applied certain limited procedures, consisting principally of inquiries of management regarding the methods of measuring and presenting the required supplementary information. However, we did not audit the information and express no opinion on it.

We conducted our audit to opine on the financial statements that collectively comprise the School's basic financial statements. The introductory and statistical sections provide additional information and are not a required part of the basic financial statements. We did not subject the introductory and statistical sections to the auditing procedures applied in the audit of the basic financial statements and, accordingly, we express no opinion on them.

Betty Montgomeny

Betty Montgomery Auditor of State

December 8, 2006

The discussion and analysis of the HOPE Academy Northwest Campus's (the School) financial performance provides an overall review of the School's financial activities for the fiscal year ended June 30, 2006. The intent of this discussion and analysis is to look at the School's financial performance as a whole; readers should also review the transmittal letter, the basic financial statements and the notes to the basic financial statements to enhance their understanding of the School's financial performance.

The Management's Discussion and Analysis (MD&A) is an element of the reporting model adopted by the Governmental Accounting Standards Board (GASB) in their Statement No. 34 *Basic Financial Statements – and Management's Discussion and Analysis – for State and Local Governments* issued June 1999. Certain comparative information between the current year and the prior year is required to be presented in the MD&A.

# Financial Highlights

- In total, Net Assets increased \$102,704, which represents a 220.5 percent increase from 2005. The increase is the result of an increase in the School's funding from 2005 and the purchase of capital assets.
- Total assets increased \$253,502, which represents a 65.8 percent increase from 2005. This is primarily the result of increased receivables related to the School's Federal grant subsidies.
- Liabilities increased \$150,798, which represents a 44.5 percent increase over 2005. As explained later, the increase in liabilities is a direct result of the increase in State and Federal Grant Funding receivables, which directly increases management fees owed.

# Using this Financial Report

This report consists of three parts, the MD&A, the basic financial statements, and notes to those statements. The basic financial statements include a Statement of Net Assets, a Statement of Revenues, Expenses and Changes in Net Assets, and a Statement of Cash Flows.

#### Statement of Net Assets

School receives.

The Statement of Net Assets answers the question of how the School did financially during 2006. This statement includes all assets and liabilities, both financial and capital, and short-term and long-term using the accrual basis of accounting and economic resources focus, which is similar to the accounting used by most private-sector companies. This basis of accounting takes into account all revenues and expenses during the year, regardless of when the cash is received or paid.

Table 1 provides a summary of the School's net assets for fiscal year 2006 and fiscal year 2005.

#### (Table 1) Net Assets 2006 2005 Assets \$ 590,684 Current Assets \$ 385,182 48,000 Capital Assets, net **Total Assets** \$ 638,684 \$ 385,182 Liabilities **Current** Liabilities 489,409 \$ 338,611 \$ **Net Assets Invested in Capital Assets** \$ 48,000 \$ Unrestricted 101,275 46,571 \$ **Total Net Assets** \$ 149,275 46,571

Total assets increased \$253,502. This increase was primarily due to the increase in the School's Federal grant subsidies from 2005, which resulted in an increase in Grant Funding receivables. Liabilities increased by \$150,798. This increase directly corresponds to the increase in receivables as the School operates under a management agreement with WHLS of Ohio, LLC (WHLS). Under the terms of the management agreement, WHLS is paid a specific percentage of the State and Federal revenues the

#### Statement of Revenues, Expenses, and Changes in Net Assets

Table 2 shows the changes in net assets for fiscal years 2006 and 2005, as well as a listing of revenues and expenses.

# (Table 2) Change in Net Assets

	2006		2005	
Operating Revenues				
State Aid	\$	2,579,093	\$	2,212,550
Non-Operating Revenues				
Grants		683,445		347,261
Interest		5,204		-
Miscellaneous		14		
Total Revenues		3,267,756		2,559,811
Operating Expenses				
Purchased Services: Management Fees		2,501,720		2,146,173
Purchased Services: Grant Programs		635,445		347,261
Sponsorship Fees		12,896		11,063
Legal		1,425		998
Insurance		7,437		7,299
Advertising		322		431
Auditing and Accounting		5,154		-
Miscellaneous		653		15
Total Expenses		3,165,052		2,513,240
Change in Net Assets	\$	102,704	\$	46,571

The reason for the increase in operating and non-operating revenues in 2006 was the result of an increase in the School's full-time equivalent (FTE) enrollment by 45 students and the School's participation in the Federal Charter School Start Up Grant Program. The School's most significant expenses, "Purchased Services" increased as well because of the management agreement in place between the School and WHLS. As stated previously, the agreement provides that specific percentages of the revenues received by the School will be paid to WHLS to fund operations. (See Note 9.)

## **Capital Assets**

At the end of fiscal year 2006 the School had \$48,000, in computers & software. Table 3 shows the respective balance for fiscal year 2006.

# (Table 3) Capital Assets (Net of Depreciation)

	2006		
Computers & Software	\$	48,000	

For more information on capital assets, see Note 7 in the Notes to the Basic Financial Statements.

#### **Current Financial Issues**

The HOPE Academy Northwest Campus received revenue for 378 students in 2006. State law governing community schools allows for the School to have open enrollment across traditional school district boundaries.

The School receives its support almost entirely from State Aid. Per pupil revenue from State Aid for the School averaged \$6,823 in fiscal year 2006 with a 2.2 percent increase in State Basic Aid planned for fiscal year 2007. The School receives additional revenues from grant subsidies.

#### **Contacting the School's Financial Management**

This financial report is designed to provide our readers with a general overview of the School's finances and to show the School's accountability for the money it receives. If you have questions about this report or need additional information, contact the Fiscal Officer for the HOPE Academy Northwest Campus, 159 South Main Street, Akron, Ohio 44308.

## HOPE ACADEMY NORTHWEST CAMPUS CUYAHOGA COUNTY STATEMENT OF NET ASSETS AS OF JUNE 30, 2006

#### **ASSETS**

Current Assets		
Cash and Cash Equivalents	\$	11,614
Sponsorship Fees Receivable		201
State Funding Receivable		34,937
Grants Funding Receivable	2	105,012
Continuing Fees Receivable		38,920
Total Current Assets		590,684
Noncurrent Assets		
Capital Assets, net		48,000
Total Current Assets	\$ (	538,684
LIABILITIES		
Current Liabilities		
Accounts Payable	\$	54
Grants Funding Payable	2	115,167
State Funding Payable		40,124
Sponsorship Fees Payable		175
Continuing Fees Payable		33,889
Total Current Liabilities	\$ 4	189,409
<u>NET ASSETS</u>		
Invested in Capital Assets	\$	48,000
Unrestricted		01,275
Total Net Assets	\$	49,275
10001100110000	φ	

The notes to the basic financial statements are an integral part of this statement.

## HOPE ACADEMY NORTHWEST CAMPUS CUYAHOGA COUNTY STATEMENT OF REVENUES, EXPENSES, AND CHANGES IN NET ASSETS FOR THE YEAR ENDED JUNE 30, 2006

## **OPERATING REVENUE**

State Aid	\$ 2,579,093
Total Operating Revenue	2,579,093
OPERATING EXPENSES	
Purchased Services: Management Fees	2,501,720
Purchased Services: Grant Programs	635,445
Sponsorship Fees	12,896
Legal	1,425
Advertising	322
Insurance	7,437
Auditing and Accounting	5,154
Miscellaneous	 653
Total Operating Expenses	 3,165,052
Operating Loss	(585,959)
NON-OPERATING REVENUES	
Miscellaneous	14
Grants	683,445
Interest	 5,204
Total Non-Operating Revenues	 688,663
Change in Net Assets	102,704
Net Assets, July 1, 2005	 46,571
Net Assets, June 30, 2006	\$ 149,275

The notes to the basic financial statements are an integral part of this statement.

## HOPE ACADEMY NORTHWEST CAMPUS **CUYAHOGA COUNTY** STATEMENT OF CASH FLOWS FOR THE YEAR ENDED JUNE 30, 2006

#### **INCREASE (DECREASE) IN CASH AND CASH EQUIVALENTS**

#### **CASH FLOWS FROM OPERATING ACTIVITIES**

Cash Received from State Sources Cash Payments to Suppliers for Goods and Services	\$ 2,632,347 (3,093,499)
Net Cash Used for Operating Activities	(461,152)
CASH FLOWS FROM CAPITAL FINANCING ACTIVITIES	
Capital Expenditures	(48,000)
CASH FLOWS FROM NONCAPITAL FINANCING ACTIVITIES	
Cash Received from Grant Programs Cash Received from Miscellaneous Receipts	 507,302 14
Net Cash Received by Noncapital Financing Activities	507,316
CASH FLOWS FROM INVESTING ACTIVITIES	
Cash Received from Interest	5,204
Net Increase in Cash and Cash Equivalents	3,368
Cash and Cash Equivalents at Beginning of Year	 108,246
Cash and Cash Equivalents at End of Year	\$ 111,614
RECONCILIATION OF OPERATING LOSS TO NET CASH USED FOR OPERATING ACTIVITIES	
Operating Loss	\$ (585,959)
ADJUSTMENTS TO RECONCILE OPERATING LOSS TO NET CASH USED FOR OPERATING ACTIVITIES	
Changes in Assets and Liabilities:	10 100
State Funding Receivable	13,130
Continuing Fees Receivable Sponsorship Fees Receivable	(38,920) (201)
Accounts Payable	(8,218)
State Funding Payable	40,124
Sponsorship Fees Payable	(65)
Grants Funding Payable	142,515
Continuing Fees Payable	 (23,558)
Total Adjustments	 124,807
Net Cash Used for Operating Activities	\$ (461,152)

The notes to the basic financial statements are an integral part of this statement.  $$9\!$ 

This page intentionally left blank.

## **1. DESCRIPTION OF THE SCHOOL AND REPORTING ENTITY**

HOPE Academy Northwest Campus (the School) is a state nonprofit corporation established pursuant to Ohio Rev. Code Chapters 3314 and 1702 to maintain and provide a school exclusively for any educational, literary, scientific and related teaching service. The School, which is part of the State's education program, is independent of any school district. The School may sue and be sued, acquire facilities as needed, and contract for any services necessary for the operation of the School.

The School contracts with WHLS of Ohio, LLC (WHLS) for most of its functions. (See Note 9.)

The School was approved for operation under contract with the Ohio Council of Community Schools (Sponsor) for a period of five years from July 1, 2004 through June 30, 2009. The School operates under a self-appointing, five-member Board of Directors (the Board). The School's Code of Regulations specify that vacancies that arise on the Board will be filled by the appointment of a successor director by a majority vote of the then existing directors. The Board is responsible for carrying out the provisions of the contract with the Sponsor, which includes, but is not limited to, state-mandated provisions regarding student population, curriculum, academic goals, performance standards, admission standards, and qualifications of teachers. The School has one instructional/support facility, which is leased by WHLS. The facility is staffed with teaching personnel employed by WHLS, who provide services to 378 students. The Board also operates the Life Skills Center of North Akron in the city of Akron and Life Skills Center of Metro Cleveland in the city of Cleveland.

## 2. SUMMARY OF SIGNIFICANT ACCOUNTING POLICIES

The basic financial statements of the School have been prepared in conformity with generally accepted accounting principles as applied to governmental nonprofit organizations. The Governmental Accounting Standards Board (GASB) is the accepted standard-setting body for establishing governmental accounting and financial reporting principles. The School also applies Financial Accounting Standards Board (FASB) statements and interpretations issued on or before November 30, 1989, provided they do not conflict with GASB pronouncements. The School does not apply FASB statements and interpretations issued after November 30, 1989. The more significant of the School's accounting policies are described below.

#### 2. SUMMARY OF SIGNIFICANT ACCOUNTING POLICIES (Continued)

#### A. BASIS OF PRESENTATION

The School's basic financial statements consist of a Statement of Net Assets, a Statement of Revenues, Expenses and Changes in Net Assets, and a Statement of Cash Flows. Enterprise fund reporting focuses on the determination of the change in net assets, financial position and cash flows.

Auditor of State of Ohio Bulletin No. 2000-005 requires the presentation of all financial activity to be reported within one enterprise fund for year-end reporting purposes. Enterprise accounting is used to account for operations that are financed and operated in a manner similar to private business enterprises where the intent is that the costs (expenses) of providing goods or services to the general public on a continuing basis be financed or recovered primarily through user charges.

## B. MEASUREMENT FOCUS AND BASIS OF ACCOUNTING

The accounting and financial reporting treatment applied to a fund is determined by its measurement focus. Enterprise accounting uses a flow of economic resources measurement focus. With this measurement focus, all assets and all liabilities are included on the Statement of Net Assets. Operating statements present increases (i.e., revenues) and decreases (i.e., expenses) in net total assets. The accrual basis of accounting is utilized for reporting purposes. Revenues are recognized when they are earned, and expenses are recognized when they are incurred.

#### C. BUDGETARY PROCESS

Unlike traditional public schools located in the State of Ohio, community schools are not required to follow budgetary provisions set forth in Ohio Rev. Code Section 5705, unless specifically provided in the School's contract with its Sponsor. The contract between the School and its Sponsor requires a detailed school budget for each year of the contract. In addition, the Board adopted an operating budget at the beginning of fiscal year 2006. However, the budget does not have to follow the provisions of Ohio Rev. Code Section 5705, except for section 5705.391 as it relates to five-year forecasts and spending plans.

## 2. SUMMARY OF SIGNIFICANT ACCOUNTING POLICIES (Continued)

## D. CASH AND CASH EQUIVALENTS

All cash received by the School is maintained in a demand deposit account and STAR Ohio. For purposes of the Statement of Cash Flows and for presentation on the Statement of Net Assets, investments with an original maturity of three months or less at the time they are purchased are considered to be cash equivalents.

During fiscal year 2006, investments were limited to the State Treasurer's Investment Pool, STAR Ohio. STAR Ohio is an investment pool managed by the State Treasurer's Office, which allows governments within the State to pool their funds for investment purposes. STAR Ohio is not registered with the SEC as an investment company, but does operate in a manner consistent with Rule 2a7 of the Investment Company Act of 1940. Investments in STAR Ohio are valued at STAR Ohio's share price, which is the price the investment could be sold for on June 30, 2006.

## E. INTERGOVERNMENTAL REVENUES

The School currently participates in the State Foundation Program which is reflected under "State Aid" on the Statement of Revenues, Expenses, and Changes in Net Assets. Revenue received from this program is recognized as operating revenue in the accounting period in which all eligibility requirements have been met.

Non-exchange transactions, in which the School receives value without directly giving equal value in return, include grants, entitlements, and contributions. Grants entitlements, and contributions are recognized as non-operating revenues in the accounting period in which all eligibility requirements have been met.

Eligibility requirements include timing requirements, which specify the year when the resources are required to be used or the fiscal year when use is first permitted; matching requirements, in which the school must provide local resources to be used for a specified purpose; and expenditure requirements, in which the resources are provided to the School on a reimbursement basis. Amounts awarded under the above programs for the 2006 school year totaled \$3,262,538.

## 2. SUMMARY OF SIGNIFICANT ACCOUNTING POLICIES (Continued)

#### F. CAPITAL ASSETS AND DEPRECIATION

For purposes of recording capital assets, the Board has a capitalization threshold of \$5,000.

The capital assets are recorded on the accompanying Statement of Net Assets at cost, net of accumulated depreciation. Depreciation is computed by the straight-line method over three years for "Computers & Software."

Aside from those mentioned above, the School has no other capital assets, as the School operates under a management agreement with WHLS. (See Note 9.)

## G. USE OF ESTIMATES

In preparing the financial statements, management is sometimes required to make estimates and assumptions that affect the reported amounts of assets and liabilities, the disclosure of contingent assets and liabilities at the date of the financial statements, and the reported amounts of revenues and expenses during the reporting period. Actual results could differ from those estimates.

## H. NET ASSETS

Net assets represent the difference between assets and liabilities. Net assets consist of capital assets, net of accumulated depreciation, and unrestricted net assets.

#### I. OPERATING REVENUES AND EXPENSES

Operating revenues are those revenues that are generated directly from the School's primary activities. For the School, these revenues are primarily State Aid payments. Operating expenses are necessary costs incurred to provide the goods and services that are the primary activities of the School. Revenues and expenses not meeting this definition are reported as non-operating.

#### 3. **DEPOSITS AND INVESTMENTS**

#### A. Deposits with Financial Institutions

At June 30, 2006, the carrying amount of all School deposits was \$3,182. Based on the criteria described in GASB Statement No. 40, "Deposits and Investment Risk Disclosures", as of June 30, 2006, none of the School's bank balance of \$4,640 was exposed to custodial risk as discussed below.

Custodial credit risk is the risk that, in the event of bank failure, the School's deposits may not be returned. All deposits are collateralized with eligible securities in amounts equal to at least 105% of the carrying value of the deposits. Such collateral, as permitted by the Ohio Revised Code, is held in single financial institution collateral pools at Federal Reserve Banks, or at member banks of the federal reserve system, in the name of the respective depository bank and pledged as a pool of collateral against all of the public deposits it holds or as specific collateral held at the Federal Reserve Bank in the name of the School.

#### **B.** Investments

As of June 30, 2006, the School had the following investments and maturities:

		Investment Maturities					
	Balance at	6 months or	7 to 12	Greater than			
Investment type	Fair Value	less	months	24 months			
STAR Ohio	\$ 108,432	<u>\$ 108,432</u>	<u>\$</u>	<u>\$ -</u>			

*Interest Rate Risk:* As a means of limiting its exposure to fair value losses arising from rising interest rates and according to state law, the School's investment policy limits investment portfolio maturities to five years or less.

*Credit Risk:* Standard & Poor's has assigned STAR Ohio an AAAm money market rating.

*Concentration of Credit Risk:* The School places no limit on the amount that may be invested in any one issuer. The following table includes the percentage of each investment type held by the School at June 30, 2006:

Investment type	Fai	ir Value	<u>% to Total</u>		
STAR Ohio	\$	108,432	100.00		

## 4. STATE FUNDING RECEIVABLE/PAYABLE

The School has recognized on its Statement of Net Assets a "State Funding Receivable" for the amount of State Aid estimated to be paid to the School by the Ohio Department of Education (ODE) based on the difference in the amount the School actually received versus the amount earned through qualified student full-time equivalent (FTE) enrollment as determined at the end of the year. A receivable reflects that the School was funded on a lower estimated, qualified enrollment figure throughout the year than what the actual FTE enrollment figure was calculated to be at year-end. At June 30, 2006, the amount of "State Funding Receivable" was \$34,937.

The School has also recognized on its Statement of Net Assets a "State Funding Payable" for the final amount of State Aid directly related to FTE to be repaid by the School to the Ohio Department of Education (ODE) based on the difference in the amount the School actually received versus the amount earned through student full-time equivalent (FTE) enrollment as determined at the end of fiscal year 2005. A payable reflects that the School was funded on a higher estimated enrollment figure than what the actual FTE enrollment figure was calculated to be. At June 30, 2006, the amount of "State Funding Payable" was \$40,124.

#### 5. CONTINUING FEES PAYABLE/RECEIVABLE

Under the terms of the management agreement with WHLS (See Note 9.), a related "Continuing Fees Payable" in the amount of \$33,889 has been recorded by the School for 97 percent of the amount of "State Funding Payable" due to the State. (See Note 4.)

Conversely, a "Continuing Fees Receivable" from WHLS has been recorded by the School in the amount of \$38,920 for 97 percent of the "State Funding Payable" due to the State for the FTE liability. (See Note 4.)

## 6. GRANTS FUNDING RECEIVABLE/PAYABLE

The School has recorded "Grants Funding Receivable" in the amount of \$405,012 to account for the remainder of State and Federal awards allocated to the School, but not received as of June 30, 2006.

Additionally, under the terms of the management agreement (See Note 9.), the School has recorded a liability to WHLS in the amount of \$415,167 for 100 percent of any State and Federal monies uncollected or unpaid to WHLS as of June 30, 2006.

## 7. CAPITAL ASSETS AND DEPRECIATION

For the year ended June 30, 2006, the School's capital assets consisted of the following:

	Balance 06/30/05	Additions	Deletions	Balance <u>06/30/06</u>
Capital Assets				
<b>Being Depreciated:</b>				
Computers & Software	\$0	\$48,000	0	\$48,000
<b>Total Capital Assets</b>				
<b>Being Depreciated</b>	0	\$48,000	0	\$48,000
Less Accumulated Depreciation:				
Computers & Software	0	0	0	0
Total Accumulated Depreciation	0	0	0	0
Total Capital Assets Being Depreciated, Net	\$0	\$48,000	\$0	\$48,000

## 8. RISK MANAGEMENT

**Property and Liability** - The School is exposed to various risks of loss related to torts; theft or damage to, and destruction of assets; errors and omissions; injuries to employees; and natural disasters. As part of its management agreement with WHLS, WHLS has contracted with an insurance company for property and general liability insurance pursuant to the Management Agreement. Claims did not exceed insurance coverage over the past year. (See Note 9.)

**Director and Officer** - Coverage has been purchased by the School with a \$1,000,000 aggregate limit and no deductible.

#### 9. AGREEMENT WITH WHLS

Effective June 15, 2006, the School entered into an amended three-year Management Agreement (Agreement) with WHLS, which is an educational consulting and management company. The Agreement's term will end on June 30, 2009. The Agreement will renew for additional, successive one (1) year terms unless one party notifies the other party by February 1<sup>st</sup> of the then-current year of its intention to not renew the agreement. Substantially all functions of the School have been contracted to WHLS. WHLS is responsible and accountable to the School's Board of Directors for the administration and operation. The School is required to pay WHLS a monthly continuing fee of 97 percent of the School's "Qualified Gross Revenues", defined in the Agreement as, "...all revenues and income received by the School except for charitable contributions" and "WHLS shall receive 100 percent of any and all grants or funding of any kind generated by WHLS, and its affiliates beyond the regular per pupil state funding received by the School, subject to any terms and conditions attached to the grants, if any." The continuing fee is paid to WHLS based on the previous month's qualified gross revenues. The School had purchased service expenses for the year ended June 30, 2006, to WHLS of \$3,137,165 and payables to WHLS at June 30, 2006, aggregating \$449,056. WHLS will be responsible for all costs incurred in providing the educational program at the School, which include but are not limited to, salaries and benefits of all personnel, curriculum materials, textbooks, library books, computers and other equipment, software, supplies, building payments, maintenance, capital, and insurance.

#### **10. SPONSORSHIP FEES**

Under Paragraph D(5) of the sponsor contract with OCCS, it states that the School "...shall pay to the Sponsor the amount of one half of one percent (1/2%) of the total state funds received each year, in consideration for the time, organization, oversight, fees and costs of the Sponsor pursuant." Such fees are paid to the OCCS monthly. As indicated on the Statement of Revenues, Expenses, and Changes in Net Assets, the School incurred \$12,869 in sponsorship fees to OCCS.

## 11. MANAGEMENT COMPANY EXPENSES

For the year ended June 30, 2006, WHLS of Ohio, LLC and its affiliates incurred the following expenses on behalf of the School.

	2006			
Expenses				
Direct Expenses:				
Salaries & wages	\$	1,611,859		
Employees' benefits		394,975		
Professional & technical services		236,532		
Property services		276,230		
Travel		30,391		
Communications		12,733		
Utilities		104,930		
Books, periodicals, & films		53,226		
Other supplies		210,898		
Food & Related Supplies		130,519		
Depreciation		337,163		
Interest		2,843		
Other direct costs		39,064		
Indirect Expenses:				
Overhead		583,521		
Total Expenses	\$	4,024,884		

Overhead charges are assigned to the School based on a percentage of revenue. These charges represent the indirect cost of services provided in the operation of the School. Such services include, but are not limited to facilities management, equipment, operational support services, management and management consulting, board relations, human resources management, training and orientation, financial reporting and compliance, purchasing and procurement, education services, technology support and marketing and communications.

#### **12. DEFINED BENEFIT PENSION PLANS**

The School has contracted with WHLS to provide employee services and to pay those employees. However, these contract services do not relieve the School of the obligation for remitting pension contributions. The retirement systems consider the School as the Employer-of-Record and the School ultimately responsible for remitting retirement contributions to each of the systems noted below: (See Note 9.)

#### **12. DEFINED BENEFIT PENSION PLANS (Continued)**

#### A. SCHOOL EMPLOYEES RETIREMENT SYSTEM

WHLS, on behalf of the School, contributes to the School Employees Retirement System of Ohio (SERS), a cost-sharing multiple-employer defined benefit pension plan. SERS provides retirement and disability benefits, annual cost-of-living adjustments, and death benefits to plan members and beneficiaries. Authority to establish and amend benefits is provided by Chapter 3309 of the Ohio Revised Code. SERS issues a publicly available, stand-alone financial report that includes financial statements and required supplementary information. The report may be obtained by writing to the School Employees Retirement System, 300 East Broad Street, Suite 100, Columbus, Ohio 43215-3746, by calling (800) 878-5853, or by visiting the SERS website at ohsers.org.

Plan members are required to contribute 10 percent of their annual covered salary and the School is required to contribute at an actuarially determined rate. The current School rate is 14 percent of annual covered payroll. A portion of the School's contribution is used to fund pension obligations with the remainder being used to fund health care benefits; for fiscal year 2006, 10.58 percent of annual covered salary was the portion used to fund pension obligations, compared to 10.57 percent for fiscal year 2005. The contribution requirements of plan members and employers are established and may be amended, up to a statutory maximum amount, by the SERS Retirement Board. The School's required contribution for pension obligations to SERS for the years ended June 30, 2006 and 2005 were \$62,824 and \$34,885, respectively; of which 100 percent has been contributed.

### **B.** STATE TEACHERS RETIREMENT SYSTEM

WHLS, on behalf of the School, contributes to the State Teachers Retirement System of Ohio (STRS Ohio), which is a cost-sharing, multiple-employer public employee retirement system. STRS Ohio provides retirement and disability benefits to members and death and survivor benefits to beneficiaries. STRS Ohio issues a stand-alone financial report, which may be obtained by writing to STRS Ohio, 275 East Broad Street, Columbus, Ohio 43215-3371, by calling (614) 227-4090, or by visiting the STRS Ohio website at www.strsoh.org.

New members have a choice of three retirement plans, a Defined Benefit (DB) Plan, a Defined Contribution (DC) Plan, and a Combined Plan. The DB plan offers an annual retirement allowance based on final average salary times a percentage that varies based on years of service, or an allowance based on member contributions and earned interest matched by STRS Ohio funds times an actuarially determined annuity factor.

#### **12. DEFINED BENEFIT PENSION PLANS (Continued)**

#### **B. STATE TEACHERS RETIREMENT SYSTEM (Continued)**

The DC Plan allows members to place all their member contributions and employer contributions equal to 10.5 percent of earned compensation into an investment account. Investment decisions are made by the member. A member is eligible to receive a retirement benefit at age 50 and termination of employment. The Combined Plan offers features of both the DB Plan and the DC Plan. In the Combined Plan, member contributions are invested by the member, and employer contributions are used to fund the defined benefit payment at a reduced level from the regular DB Plan. DC and Combined Plan members will transfer to the Defined Benefit Plan during their fifth year of membership unless they permanently select the DC or Combined Plan. Existing members with less than five years of service credit as of June 30, 2001, were given the option of making a one time irrevocable decision to transfer their account balances from the existing DB Plan into the DC Plan or the Combined Plan. This option expired on December 31, 2001. Benefits are established by Chapter 3307 of the Ohio Revised Code.

A DB or Combined Plan member with five or more years credited service that becomes disabled may qualify for a disability benefit. Eligible spouses and dependents of these active members who die before retirement may qualify for survivor benefits. Members in the DC Plan who become disabled are entitled only to their account balance. If a member dies before retirement benefits begin, the member's designated beneficiary is entitled to receive the member's account balance.

For the fiscal year ended June 30, 2006, plan members were required to contribute 10 percent of their annual covered salaries. The School was required to contribute 14 percent; 13 percent was the portion used to fund pension obligations. For fiscal year 2005, the portion used to fund pension obligations was also 13 percent. Contribution rates are established by the State Teachers Retirement Board, upon recommendations of its consulting actuary, not to exceed statutory maximum rates of 10 percent for members and 14 percent for employers. Chapter 3307 of the Ohio Revised Code provides statutory authority for member and employer contributions.

The School's required contribution for pension obligations for the fiscal years ended June 30, 2006 and 2005 were \$131,908 and \$79,097, respectively; of which 100 percent has been contributed.

## **13. POSTEMPLOYMENT BENEFITS**

WHLS, on behalf of the School, provides comprehensive health care benefits to retired teachers and their dependents through the State Teachers Retirement System of Ohio(STRS Ohio), and to retired classified employees and their dependents through the School Employees Retirement System (SERS). Benefits include hospitalization, physicians' fees, prescription drugs, and reimbursement of monthly Medicare premiums. Benefit provisions and the obligations to contribute are established by the Systems based on authority granted by State statute. Both Systems are funded on a pay-as-you-go basis.

STRS Ohio retirees who participated in the DB or Combined Plans and their dependents are eligible for health care coverage. The STRS Ohio Board has statutory authority over how much, if any, of the health care costs will be absorbed by STRS Ohio. All benefit recipients pay a portion of health care cost in the form of a monthly premium. By law, the cost of coverage paid from STRS Ohio funds is included in the employer contribution rate, currently 14 percent of covered payroll. For the fiscal year ended June 30, 2006, the STRS Ohio Board allocated employer contributions equal to 1 percent of covered payroll to the Health Care Stabilization Fund. For the School, this amount equaled \$10,147 for fiscal year 2006.

STRS Ohio pays health care benefits from the Health Care Stabilization Fund. At June 30, 2005, (the latest information available) the balance in the Fund was \$3.3 billion. For the fiscal year ended June 30, 2005, net health care costs paid by STRS Ohio were \$254,780,000 and STRS Ohio had 115,395 eligible benefit recipients.

For SERS, coverage is made available to service retirees with ten or more fiscal years of qualifying service credit, and to disability and survivor benefit recipients. All retirees and beneficiaries are required to pay a portion of their premium for health care. The portion is based on years of service, Medicare eligibility, and retirement status.

After the allocation for basic benefits, the remainder of the employer's 14 percent contribution is allocated to providing health care benefits. For the fiscal year ended June 30, 2006, employer contributions to fund health care benefits were 3.42 percent of covered payroll, compared to 3.43 percent of covered payroll for fiscal year 2005. In addition, SERS levies a surcharge to fund health care benefits equal to 14 percent of the difference between a minimum pay and the member's pay, pro-rated for partial service credit. For fiscal year 2006, the minimum pay was established at \$35,800. However, the surcharge is capped at 2 percent of each employer's SERS salaries. For the 2006 fiscal year, the School paid \$29,251 to fund health care benefits, including the surcharge.

## **13. POSTEMPLOYMENT BENEFITS (Continued)**

The surcharge, added to the unallocated portion of the 14 percent employer contribution rate, provides for maintenance of the asset target level for the health care fund. The target level for the health care reserve is 150 percent of the projected claims less premium contributions for the last fiscal year. Expenses for health care for the fiscal year ended June 30, 2005 (the latest information available), were \$178,221,113. At June 30, 2005, SERS had net assets available for payment of health care benefits of \$267.5 million. SERS has approximately 58,123 participants currently receiving health care benefits.

#### 14. CONTINGENCES

#### A. Grants

Amounts received from grantor agencies are subject to audit and adjustment by the grantor. Any disallowed costs may require refunding to the grantor. Amounts which may be disallowed, if any, are not presently determinable. However, in the opinion of the School, any such adjustments will not have a material adverse effect on the financial position of the School.

#### **B.** Full Time Equivalency

The Ohio Department of Education conducts reviews of enrollment data and fulltime equivalency (FTE) calculations made by the schools. These reviews are conducted to ensure the schools are reporting accurate student enrollment data to the State, upon which state foundation funding is calculated. The conclusions of this review could result in state funding being adjusted. However, in the opinion of the School, any such adjustments will not have a material adverse effect on the financial position of the School.

## **15. STATE SCHOOL FUNDING DECISION**

On December 11, 2002, the Ohio Supreme Court issued its latest opinion regarding the State's school funding plan. The decision reaffirmed earlier decisions that Ohio's current school-funding plan is unconstitutional.

The Supreme Court relinquished jurisdiction over the case and directed "...the Ohio General Assembly to enact a school-funding scheme that is thorough and efficient..." The School is currently unable to determine what effect, if any, this decision will have on its future State funding and on its financial operations.

## 16. FEDERAL TAX EXEMPTION STATUS

In accordance with the options granted under existing Ohio law, the School has not yet filed for tax-exempt status under Section 501(c)(3) of the Internal Revenue Code. Under federal statute, a corporate entity has 27 months from its date of incorporation to apply for federal tax exemption. The School has indicated that although it currently operates this School as an Ohio not-for-profit corporation, it will ultimately apply for tax-exempt status under Internal Revenue Code Section 501(c)(3). In the interim, the School has begun the process to file IRS Form 990, "Return of Organization Exempt From Income Tax".

#### **17. PENDING LITIGATION**

A suit was filed in the US District Court, Southern District of Ohio, Western Division on October 6, 2004, which challenges the funding of charter schools under Equal Protection, Due Process and claims violation of a right to vote on the bodies administering public schools. The case is still pending. The effect of this suit, if any, on the Hope Academy Northwest Campus is not presently determinable.

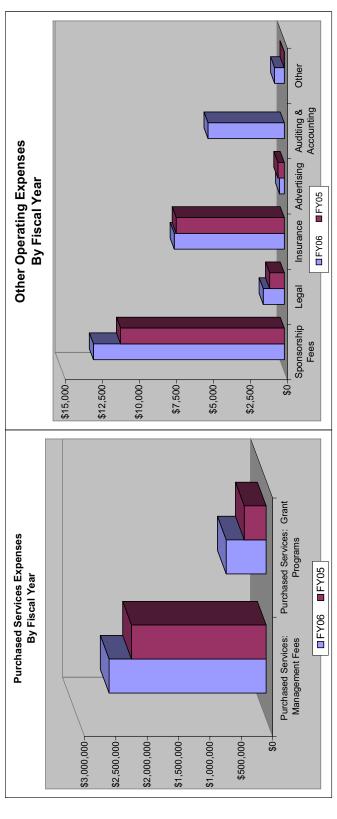
#### **18. SUBSEQUENT EVENTS**

The School filed for tax-exempt status under Section 501(c)(3) of the Internal Revenue Code in September 2006.

**Statistical Section** 

HOPE Academy Northwest Campus Operating Expenses by Category Last Two Fiscal Years

Per Pupil	xpense	8,373	7,547	
Ę	Ш	÷	ŝ	
FTE	Enrollment	378	333	
	Total	\$ 3,165,052	2,513,240	
		ŝ	ŝ	
	Other	\$ 653	15	
		ŝ	ŝ	
Auditing &	ounting	5,154		
Aud	Acco	ŝ	ŝ	
	Advertising	322	431	
	Adve	Ś	ŝ	
	Insurance	7,437	7,299	
	Inst	ŝ	ŝ	
	Legal	1,425	866	
	-1	ŝ	ŝ	
Sponsorship	Fees	12,896	11,063	
Spc		s	\$	
Purchased Services: Grant	ograms	\$ 635,445	347,261	
n v V	ፈ	ŝ	ŝ	
Purchased Services: Management	Fees	2,501,720	; 2,146,173 \$	
			\$	
	Year	2006	2005	

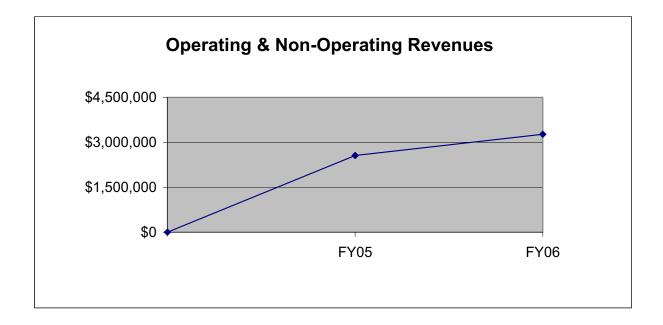


Note: The School began enrolling students in FY05.

Source: School Financial Records

# HOPE Academy Northwest Campus Operating and Non-Operating Revenues Last Two Fiscal Years


Year	State Aid		 Grants		Other		Total
2006	\$	2,579,093	\$ 683,445	\$	5,218	\$	3,267,756
2005	\$	2,212,550	\$ 347,261	\$	-	\$	2,559,811

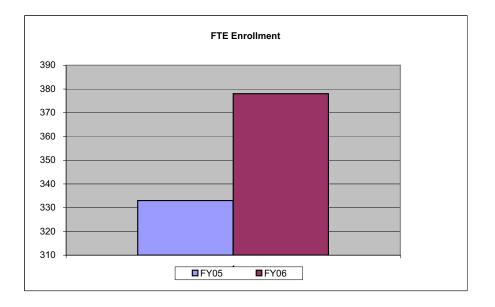


Note: The School began enrolling students in FY05.

Source: School Financial Records

# HOPE Academy Northwest Campus Full-Time Equivalent (FTE) Enrollment Last Two Fiscal Years

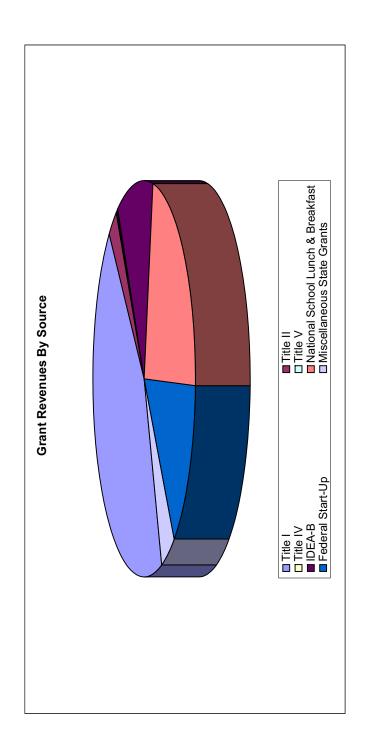




Note: The School began enrolling students in FY05. Source: School Financial Records

HOPE Academy Northwest Campus Grant Revenues By Source Last Two Fiscal Years

Total	683,445 347,261
	<del>\$</del> \$
Miscellaneous State Grants	14,675 29,833
St	φ φ
Federal start-Up Grant	\$ 150,000 \$ -
st	φ φ
lational School Lunch & Breakfast	129,592 105,172
Na	\$
IDEA-B Grant	118,373 -
DE	<del>လ</del> လ
Title V	868 370
	φ φ
Title IV	4,425 -
	<del>ର</del> ୫
Title II	15,224
	φ φ
Title I	250,288 197,979
	<del>လ</del> လ
Year	2006 \$ 250,288 \$ 2005 \$ 197,979 \$

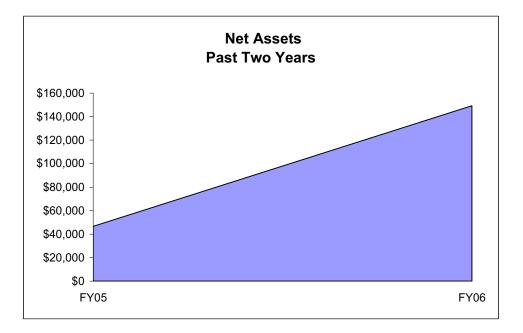


Source: School Financial Records

Note: The School began enrolling students in FY05.

#### HOPE Academy Northwest Campus Net Assets Last Two Fiscal Years

Year	 ested in tal Assets	Un	restricted	 Total	Change in Net Assets
2006	\$ 48,000	\$	101,275	\$ 149,275	\$ 102,704
2005	\$ -	\$	46,571	\$ 46,571	\$ 46,571

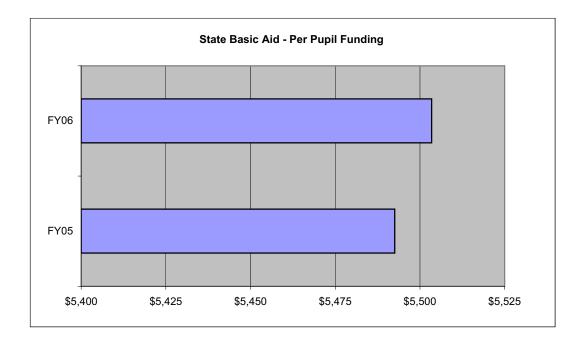


Note: The School began enrolling students in FY05.

Source: School Financial Records

# HOPE Academy Northwest Campus State Basic Aid - Per Pupil Funding Amount Last Two Fiscal Years

Year	er Pupil unding	Cost of Doing Business Factor	al Per Pupil Funding
2006	\$ 5,283	1.0417	\$ 5,503
2005	\$ 5,169	1.0626	\$ 5,493



Note 1: In addition to the above, the School also receives other sources of State Aid including Parity Aid, and Special Education funding. These revenues have collectively been identified on the Statement of Revenues, Expenses, and Changes in Net Assets as "State Aid". The Cost of Doing Business Factors are determined by the State of Ohio and vary by region.

Note 2: The School began enrolling students in FY05.

Source: Ohio Department of Education

# HOPE Academy Northwest Campus Student Population by Resident District 2006 Fiscal Year

Resident District	%
Cleveland Public Schools	90.12%
Lakewood Local Schools	7.85%
Other Public School Discticts	2.03%

Note: The School has open enrollment and draws its student population from a large surrounding area. The traditional school district the student resides in is referred to as the "Resident District".

Source: Ohio Department of Education website.

# Hope Academy Northwest Campus Miscellaneous Statistics

School Address:	1441 W 116th Stree Cleveland, OH 4410	
Square Footage:	16,992	
Date of Incorporation:	7/28/2004	
Number of FY06 Instructional Staff:	55	Note: All staff are employees of WHLS of Ohio, LLC. See Note 9 in Notes to the Basic Financial Statements.
Total FY06 Staff:		
Instructional Staff/ Student Ratio: Percent of	7:1	
Free/Reduced Lunch:	88.95%	

Source: School Records



88 East Broad Street P.O. Box 1140 Columbus, Ohio 43216-1140

Telephone 614-466-4514 800-282-0370 Facsimile 614-466-4490

HOPE ACADEMY NORTHWEST CAMPUS

# CUYAHOGA COUNTY

## **CLERK'S CERTIFICATION**

This is a true and correct copy of the report which is required to be filed in the Office of the Auditor of State pursuant to Section 117.26, Revised Code, and which is filed in Columbus, Ohio.

Susan Babbett

CLERK OF THE BUREAU

CERTIFIED JANUARY 16, 2007