### BASIC FINANCIAL STATEMENTS (Audited)

FOR THE FISCAL YEAR ENDED JUNE 30, 2009



# Mary Taylor, CPA Auditor of State

Board of Directors Mansfield Enhancement Academy 124 N. Linden Road Mansfield, Ohio 44906

We have reviewed the *Independent Auditor's Report* of the Mansfield Enhancement Academy, Richland County, prepared by Julian & Grube, Inc., for the audit period July 1, 2008 through June 30, 2009. Based upon this review, we have accepted these reports in lieu of the audit required by Section 117.11, Revised Code. The Auditor of State did not audit the accompanying financial statements and, accordingly, we are unable to express, and do not express an opinion on them.

Our review was made in reference to the applicable sections of legislative criteria, as reflected by the Ohio Constitution, and the Revised Code, policies, procedures and guidelines of the Auditor of State, regulations and grant requirements. The Mansfield Enhancement Academy is responsible for compliance with these laws and regulations.

Mary Taylor, CPA Auditor of State

Mary Taylor

January 11, 2010



#### BASIC FINANCIAL STATEMENTS FOR THE FISCAL YEAR ENDED JUNE 30, 2009

#### TABLE OF CONTENTS

Independent Auditor's Report	1 - 2
Management's Discussion and Analysis	3 - 6
Basic Financial Statements:	
Statement of Net Assets	7
Statement of Revenues, Expenses and Changes in Net Assets	8
Statement of Cash Flows	9
Notes to the Basic Financial Statements	10 - 16
Report on Internal Control Over Financial Reporting and on Compliance and Other Matters Based on an Audit of Financial Statements Performed in Accordance With Government Auditing Standards	17 - 18



### Julian & Grube, Inc.

Serving Ohio Local Governments

333 County Line Rd. West, Westerville, OH 43082 Phone: 614.846.1899 Fax: 614.846.2799

#### Independent Auditor's Report

Board of Directors Mansfield Enhancement Academy 124 N. Linden Road Mansfield, OH 44906

We have audited the accompanying financial statements of Mansfield Enhancement Academy, Richland County, Ohio, (a component unit of Mansfield City School District), as of and for the fiscal year ended June 30, 2009, which collectively comprise the Mansfield Enhancement Academy's basic financial statements as listed in the table of contents. These financial statements are the responsibility of the Mansfield Enhancement Academy's management. Our responsibility is to express an opinion on these financial statements based on our audit.

We conducted our audit in accordance with auditing standards generally accepted in the United States of America and the standards applicable to financial audits contained in *Government Auditing Standards*, issued by the Comptroller General of the United States. Those standards require that we plan and perform the audit to obtain reasonable assurance about whether the financial statements are free of material misstatement. An audit includes examining, on a test basis, evidence supporting the amounts and disclosures in the financial statements. An audit also includes assessing the accounting principles used and the significant estimates made by management, as well as evaluating the overall financial statement presentation. We believe that our audit provides a reasonable basis for our opinion.

In our opinion, the financial statements referred to above present fairly, in all material respects, the respective financial position of the Mansfield Enhancement Academy, as of June 30, 2009, and the changes in financial position and its cash flows for the fiscal year then ended in conformity with accounting principles generally accepted in the United States of America.

In accordance with *Government Auditing Standards*, we have also issued our report dated November 9, 2009 on our consideration of the Mansfield Enhancement Academy's internal control over financial reporting and on our tests of its compliance with certain provisions of laws, regulations, contracts, and grant agreements and other matters. The purpose of that report is to describe the scope of our testing of internal control over financial reporting and compliance and the results of that testing, and not to provide an opinion on the internal control over financial reporting or on compliance. That report is an integral part of an audit performed in accordance with *Government Auditing Standards* and should be considered in assessing the results of our audit.

Independent Auditor's Report Mansfield Enhancement Academy Page Two

Julian & Sube, Ehc!

The management's discussion and analysis is not a required part of the basic financial statements, but is supplementary information required by accounting principles generally accepted in the United States of America. We have applied certain limited procedures, which consisted principally of inquiries of management regarding the methods of measurement and presentation of the required supplementary information. However, we did not audit the information and express no opinion on it.

Julian & Grube, Inc. November 9, 2009

#### MANAGEMENT'S DISCUSSION AND ANALYSIS FOR THE FISCAL YEAR ENDED JUNE 30, 2009

The management's discussion and analysis of the Mansfield Enhancement Academy's (the "Academy") financial performance provides an overall review of the Academy's financial activities for the fiscal year ended June 30, 2009. The intent of this discussion and analysis is to look at the Academy's financial performance as a whole; readers should also review the notes to the basic financial statements and financial statements to enhance their understanding of the Academy's financial performance.

#### **Financial Highlights**

Key financial highlights for fiscal year 2009 are as follows:

- In total, net assets were \$387,547 at June 30, 2009.
- The Academy had operating revenues of \$551,510, operating expenses of \$566,724 and non-operating revenues of \$111,162 for fiscal year 2009. Total change in net assets for the fiscal year was an increase of \$95,948.

#### **Using these Basic Financial Statements**

This annual report consists of a series of financial statements and notes to those statements. These statements are organized so the reader can understand the Academy's financial activities. The *statement of net assets* and *statement of revenues, expenses and changes in net assets* provide information about the activities of the Academy, including all short-term and long-term financial resources and obligations.

#### Reporting the Academy's Financial Activities

### Statement of Net Assets, Statement of Revenues, Expenses, and Changes in Net Assets and the Statement of Cash Flows

These documents look at all financial transactions and asks the question, "How did we do financially during fiscal year 2009?" The statement of net assets and the statement of revenues, expenses and changes in net assets answer this question. These statements include *all assets, liabilities, revenues and expenses* using the *accrual basis of accounting* similar to the accounting used by most private-sector companies. This basis of accounting will take into account all of the current year's revenues and expenses regardless of when cash is received or paid.

These two statements report the Academy's *net assets* and changes in those assets. This change in net assets is important because it tells the reader that, for the Academy as a whole, the *financial position* of the Academy has improved or diminished. The causes of this change may be the result of many factors, some financial, some not. These statements can be found on pages 7 and 8 of this report.

The statement of cash flows provides information about how the Academy finances and meets the cash flow needs of its operations. The statement of cash flows can be found on page 9 of this report.

#### MANAGEMENT'S DISCUSSION AND ANALYSIS FOR THE FISCAL YEAR ENDED JUNE 30, 2009

The table below provides a summary of the Academy's net assets at June 30, 2009 and June 30, 2008.

	Net Assets	
	<u>2009</u>	<u>2008</u>
<u>Assets</u>		
Current assets	\$ 435,815	\$ 290,629
Capital assets, net	4,857	3,638
Total assets	440,672	294,267
<u>Liabilities</u>		
Current liabilities	53,125	2,668
Total liabilities	53,125	2,668
Net Assets		
Invested in capital assets	4,857	3,638
Restricted	30,664	13,781
Unrestricted	352,026	274,180
Total net assets	\$ 387,547	\$ 291,599

Over time, net assets can serve as a useful indicator of a government's financial position. At June 30, 2009, the Academy's net assets totaled \$387,547.

A portion of the Academy's net assets, \$30,664, represents resources that are subject to external restriction on how they may be used. The remaining balance of unrestricted net assets of \$352,026 may be used to meet the Academy's ongoing obligation to the students and creditors.

At year-end, capital assets represented 1.10% of total assets. Capital assets consisted of equipment. There is no debt related to these capital assets. Capital assets are used to provide services to the students and are not available for future spending.

### MANAGEMENT'S DISCUSSION AND ANALYSIS FOR THE FISCAL YEAR ENDED JUNE 30, 2009

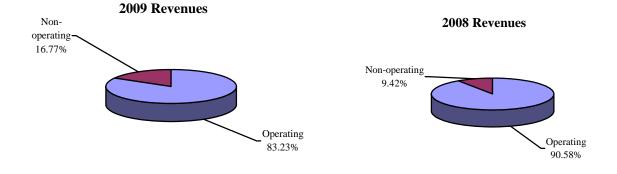
The table below shows the changes in net assets for fiscal years 2009 and 2008.

#### **Change in Net Assets**

	2009	2008
<b>Operating Revenues:</b>		
State foundation	\$ 551,510	\$ 518,938
Total operating revenue	551,510	518,938
Operating Expenses:		
Purchased services	551,623	519,520
Materials and supplies	3,833	8,472
Depreciation	1,290	1,040
Other	9,978	9,851
Total operating expenses	566,724	538,883
Non-operating Revenues:		
Federal and State grants	106,568	44,032
Interest revenue	4,594	9,930
Total non-operating revenues	111,162	53,962
Change in net assets	95,948	34,017
Net assets at beginning of year	291,599	257,582
Net assets at end of year	\$ 387,547	\$ 291,599

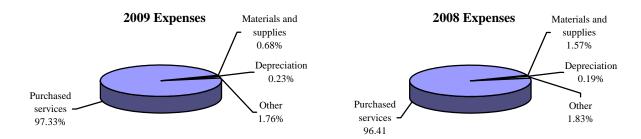
The increase in net assets in fiscal year 2009 compared to fiscal year 2008 can mainly be attributed to increased State foundation receipts as well as increased federal and State grant receipts.

The charts below illustrate the revenues for the Academy during fiscal years 2009 and 2008.



#### MANAGEMENT'S DISCUSSION AND ANALYSIS FOR THE FISCAL YEAR ENDED JUNE 30, 2009

The charts below illustrate the expenses for the Academy during fiscal years 2009 and 2008.



#### **Capital Assets**

At June 30, 2009, the Academy had \$4,857 invested in equipment. See Note 5 to the basic financial statements for more detail on capital assets.

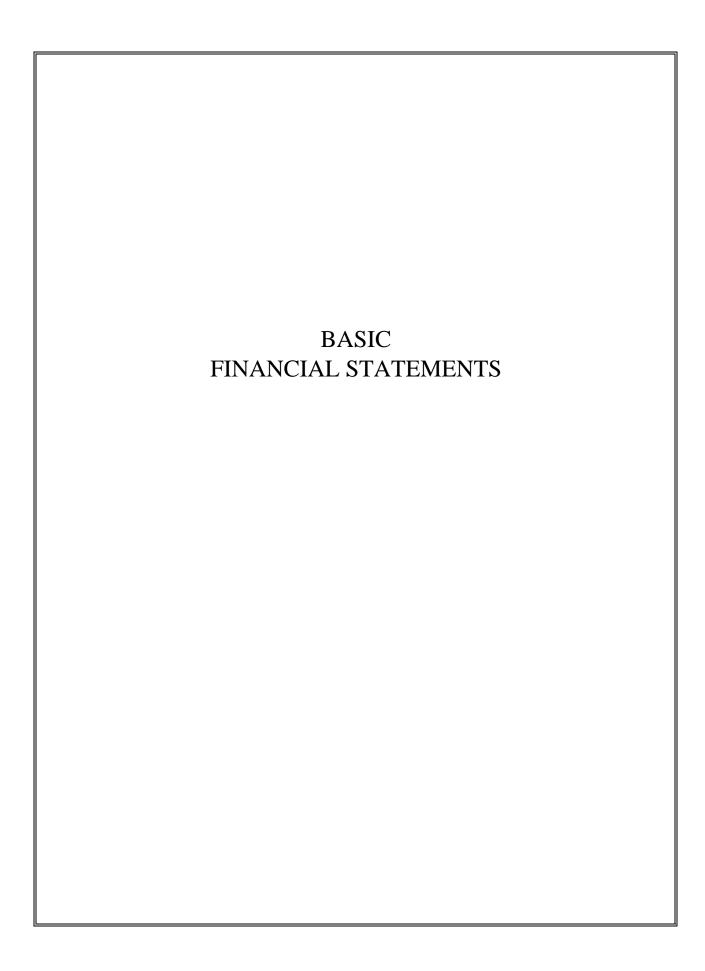
#### **Current Financial Related Activities**

The Academy has entered into a service contract for fiscal year 2009 with its Sponsor, Mansfield City School District. In agreement with this contract, the Academy shall utilize certain resources converted to the Academy's use by the Sponsor, including but not limited to portions of the Sponsor's facilities, staff, equipment, instructional materials, curriculum and educational strategy, as determined to be appropriate by the Sponsor, at the Sponsor's sole discretion.

In order to continually provide learning opportunities to the Academy's students, the Academy will apply resources to best meet the needs of its students. It is the intent of the Academy to apply for State and Federal funds that are made available to finance its operations.

#### Contacting the Digital Academy's Financial Management

This financial report is designed to provide our citizens, investors, and creditors with a general overview of the Academy's finances and to show the Academy's accountability for the money it receives. If you have questions about this report or need additional financial information contact the Mansfield Enhancement Academy, 124 N. Linden Road Mansfield, Ohio 44906 or email mans\_treas@ncocc-k12.org.



#### STATEMENT OF NET ASSETS JUNE 30, 2009

Assets:	
Current assets:	
Cash and cash equivalents	\$ 357,588
Receivables:	
Intergovernmental	75,795
Prepayments	 2,432
T. ( )	425.015
Total current assets	 435,815
Non-current assets:	
Capital assets, net	4,857
	_
Total assets	 440,672
Liabilities:	
Current liabilities:	52 125
Accounts payable	 53,125
Total liabilities	53,125
Net Assets:	
Invested in capital assets	4,857
Restricted for:	
Federally funded programs	30,664
Unrestricted	 352,026
Total net assets	\$ 387,547

SEE ACCOMPANYING NOTES TO THE BASIC FINANCIAL STATEMENTS

### STATEMENT OF REVENUES, EXPENSES AND CHANGES IN NET ASSETS FOR THE FISCAL YEAR ENDED JUNE 30, 2009

State foundation.       \$ 551,510         Total operating revenue.       551,510         Operating expenses:         Purchased services.       551,623         Materials and supplies       3,833         Depreciation       1,290         Other       9,978         Total operating expenses.       566,724         Operating loss       (15,214)         Non-operating revenues:         Federal and State grants       106,568         Interest income       4,594         Total non-operating revenues       111,162         Change in net assets       95,948         Net assets at beginning of year       291,599         Net assets at end of year       \$ 387,547	Operating revenues:	
Operating expenses:         Purchased services.       551,623         Materials and supplies.       3,833         Depreciation.       1,290         Other.       9,978         Total operating expenses.       566,724         Operating loss.       (15,214)         Non-operating revenues:       106,568         Interest income.       4,594         Total non-operating revenues       111,162         Change in net assets.       95,948         Net assets at beginning of year.       291,599	State foundation	\$ 551,510
Purchased services.       551,623         Materials and supplies.       3,833         Depreciation.       1,290         Other.       9,978         Total operating expenses.       566,724         Operating loss.       (15,214)         Non-operating revenues:       106,568         Interest income.       4,594         Total non-operating revenues       111,162         Change in net assets.       95,948         Net assets at beginning of year.       291,599	Total operating revenue	 551,510
Materials and supplies       3,833         Depreciation       1,290         Other       9,978         Total operating expenses       566,724         Operating loss       (15,214)         Non-operating revenues:       106,568         Interest income       4,594         Total non-operating revenues       111,162         Change in net assets       95,948         Net assets at beginning of year       291,599	Operating expenses:	
Depreciation       1,290         Other       9,978         Total operating expenses       566,724         Operating loss       (15,214)         Non-operating revenues:       106,568         Interest income       4,594         Total non-operating revenues       111,162         Change in net assets       95,948         Net assets at beginning of year       291,599	Purchased services	551,623
Other         9,978           Total operating expenses.         566,724           Operating loss         (15,214)           Non-operating revenues:         \$\$\$-\$\$\$ Federal and State grants         106,568           Interest income         4,594           Total non-operating revenues         111,162           Change in net assets         95,948           Net assets at beginning of year         291,599	Materials and supplies	3,833
Total operating expenses.         566,724           Operating loss         (15,214)           Non-operating revenues:         106,568           Interest income         4,594           Total non-operating revenues         111,162           Change in net assets         95,948           Net assets at beginning of year         291,599	Depreciation	1,290
Non-operating revenues:         (15,214)           Federal and State grants         106,568           Interest income         4,594           Total non-operating revenues         111,162           Change in net assets         95,948           Net assets at beginning of year         291,599	Other	9,978
Non-operating revenues:  Federal and State grants 106,568 Interest income 4,594 Total non-operating revenues 111,162  Change in net assets 95,948  Net assets at beginning of year 291,599	Total operating expenses	566,724
Federal and State grants       106,568         Interest income       4,594         Total non-operating revenues       111,162         Change in net assets       95,948         Net assets at beginning of year       291,599	Operating loss	 (15,214)
Interest income         4,594           Total non-operating revenues         111,162           Change in net assets         95,948           Net assets at beginning of year         291,599	Non-operating revenues:	
Total non-operating revenues         111,162           Change in net assets         95,948           Net assets at beginning of year         291,599	Federal and State grants	106,568
Change in net assets	Interest income	4,594
Net assets at beginning of year	Total non-operating revenues	111,162
	Change in net assets	95,948
Net assets at end of year	Net assets at beginning of year	291,599
	Net assets at end of year	\$ 387,547

SEE ACCOMPANYING NOTES TO THE BASIC FINANCIAL STATEMENTS

#### STATEMENT OF CASH FLOWS FOR THE FISCAL YEAR ENDED JUNE 30, 2009

Cash flows from operating activities:		
Cash received from State foundation	\$	551,510
Cash payments to suppliers for goods and services	Ψ	(452,403)
Cash payments for materials and supplies		(1,609)
Cash payments for other expenses		(9,978)
custi puyinents 191 cuter enpenses 1 1 1 1 1 1 1 1 1 1 1 1		(2,270)
Net cash provided by		
operating activities		87,520
Cash flows from noncapital financing activities:		
Federal and State grants		66,323
rederar and state grants		00,323
Net cash provided by noncapital		
financing activities		66,323
Cash flows from capital and related		
financing activities:		
Acquisition of capital assets		(2,509)
1		( ) /
Net cash used in capital and related		
financing activities		(2,509)
Cash flows from investing activities:		
Interest received		4,594
interest received		7,374
Net cash provided by investing activities		4,594
Net increase in cash and cash equivalents		155,928
Coch and each conjugate at hasinning of year		201 660
Cash and cash equivalents at beginning of year  Cash and cash equivalents at end of year	\$	201,660 357,588
Cash and Cash equivalents at the or year	Φ	337,388
Reconciliation of operating loss		
to net cash provided by operating activities:		
	Ф	(15.01.4)
Operating loss	\$	(15,214)
Adjustments:		
Depreciation		1,290
		,
Changes in assets and liabilities:		
Decrease in intergovernmental receivable		50,956
Decrease in prepayments		31
Increase in accounts payable		52,960
(Decrease) in intergovernmental payable		(2,503)
Net cash provided by		
operating activities	\$	87,520
. r	Ψ	0.,0_0

NOTES TO BASIC FINANCIAL STATEMENTS FOR THE FISCAL YEAR ENDED JUNE 30, 2009

#### NOTE 1 - DESCRIPTION OF THE ACADEMY

The Mansfield Enhancement Academy (the "Academy") is a non-profit corporation established pursuant to the Ohio Revised Code Chapters 1702 and 3314 to address the needs of students who have met some graduation requirements but have failed to successfully complete all requirements necessary for the attainment of the high school diploma or graduation equivalence diploma. The Academy is nonsectarian in its programs, admission policies employment practices and all other operations. The Academy may sue and be sued, acquire facilities as needed and contract for any services necessary for the operation of the Academy. The Academy is considered a component unit of the Mansfield City School District for reporting purposes, in accordance with Governmental Accounting Standards Board (GASB) Statement No. 14 as amended by GASB Statement No. 39.

The Academy is an innovative initiative that will be a cooperative effort with Mansfield City School District (the "Sponsor"). It is a conversion community school sponsored by the Mansfield City School District. The Academy will use the latest technology to reach a diverse student population. This population includes, but is not limited to students ages 17 through 22 with 14 or more high school credits, a 12<sup>th</sup> plus grade level status, a risk of dropping out of high school and a failure to obtain a GED. Enrollment is limited to students within the attendance area of the Mansfield City School District.

The Academy was approved for sponsorship under contract resolution on June 9, 2004, with the Sponsor for a period of five years commencing on the first day of the 2004-2005 academic year. The Sponsor has designated three of its administrative officers to represent the Sponsor in the occupants' official capacities as members of the Academy's Board of Directors. The individuals who hold such office with the Sponsor shall be formally instructed by the Sponsor that, as directors of the Academy, they are to represent the Sponsor and its interests. From time to time in its discretion, the Sponsor may substitute other administrative positions for those previously designated for this purpose.

Pursuant to the Sponsor's authority under section 3314.08(G) of the Ohio Revised Code to provide the Academy with services, the Sponsor shall be the fiscal agent of the Academy and shall direct the Sponsor's treasurer to serve as the Academy's Treasurer. The Sponsor shall evaluate the performance of the Academy according to the standards set forth in the Assessment and Accountability Plan. The Sponsor is not legally responsible for the final outcome of the community school. Upon dissolution of the Academy, any assets remaining shall be conveyed to the Sponsor.

The service contract for the fiscal year 2008-2009 between the Academy and the Sponsor was also approved. In agreement with the contract, the Academy shall utilize certain resources converted to the Academy's use by the Sponsor, including, but not limited, to portions of the Sponsor's facilities, staff, equipment, instructional materials, curriculum, and educational strategy, as determined to be appropriate by the Sponsor, in the Sponsor's sole discretion. The price for services rendered by the Sponsor to the Academy is established as the Sponsor's "cost of providing such services including, without limitation, employee salaries and fringe benefits, equipment costs if any, and administrative overhead". All personnel providing services to the Academy on behalf of the Sponsor under the service contract are considered employees of the Sponsor and the Sponsor shall be solely responsible for all payroll functions.

NOTES TO BASIC FINANCIAL STATEMENTS FOR THE FISCAL YEAR ENDED JUNE 30, 2009

#### NOTE 2 - SUMMARY OF SIGNIFICANT ACCOUNTING POLICIES

The basic financial statements (BFS) of the Academy have been prepared in conformity with accounting principles generally accepted in the United States of America (GAAP) as applied to governmental units. The Governmental Accounting Standards Board (GASB) is the accepted standard-setting body for establishing governmental accounting and financial reporting principles. The Academy also applied Financial Accounting Standards Board (FASB) Statements and Interpretations issued prior to November 30, 1989, provided those pronouncements did not conflict with or contradict GASB pronouncements. The Academy had the option to also apply FASB Statements and Interpretations issued after November 30, 1989, subject to this same limitation. The Academy elected not to apply these FASB Statements and Interpretations. The Academy's significant accounting policies are described below.

#### A. Basis of Presentation

The Academy's basic financial statements consist of a statement of net assets, a statement of revenues, expenses and changes in net assets, and a statement of cash flows.

Enterprise reporting focuses on the determination of the change in net assets, financial position and cash flows.

#### **B.** Measurement Focus

Enterprise accounting uses a flow of economic resources measurement focus. With this measurement focus, all assets and all liabilities are included on the statement of net assets. The statements of revenues, expenses and changes in net assets presents increases (i.e., revenues) and decreases (i.e., expenses) in net total assets. The statement of cash flows provides information about how the Academy finances and meets the cash flow needs of its enterprise activities.

#### C. Basis of Accounting

Basis of accounting determines when transactions are recorded in the financial records and reported on the basic financial statements. The Academy's basic financial statements are prepared using the accrual basis of accounting.

Revenue resulting from exchange transactions, in which each party gives and receives essentially equal value, is recorded upon the accrual basis when the exchange takes place.

Nonexchange transactions, in which the Academy receives value without directly giving equal value in return, include grants, entitlements and donations. Revenue from grants, entitlements and donations is recognized in the fiscal year in which all eligibility requirements have been satisfied. Eligibility requirements include timing requirements, which specify the fiscal year when the resources are required to be used or the fiscal year when use is first permitted, matching requirements, in which the Academy must provide local resources to be used for a specified purpose and expenditure requirements, in which the resources are provided to the Academy on a reimbursement basis.

Grants and entitlements received before the eligibility requirements are met are recorded as deferred revenue. Expenses are recognized at the time they are incurred.

NOTES TO BASIC FINANCIAL STATEMENTS FOR THE FISCAL YEAR ENDED JUNE 30, 2009

#### NOTE 2 - SUMMARY OF SIGNIFICANT ACCOUNTING POLICIES - (Continued)

#### D. Budgetary Process

Unlike other public schools located in the State of Ohio, community schools are not required to follow budgetary provisions set forth in Ohio Revised Code Section 5705, unless specifically provided in the Academy's contract with its Sponsor. The contract between the Academy and its Sponsor requires a detailed school budget for each year of the contract; however, the budget does not have to follow the provisions of Ohio Revised Code Section 5705.

#### E. Cash

Cash held by the Academy is reflected as "cash and cash equivalents" on the statement of net assets. Investments with an original maturity of three months or less at the time they are purchased are presented on the financial statements as cash equivalents. Investments with an initial maturity of more than three months are reported as investments. During fiscal year 2009, the Academy had no investments. All monies received by the Academy are deposited in a demand deposit account.

#### F. Capital Assets

All capital assets are capitalized at cost and updated for additions and reductions during the fiscal year. Donated capital assets are recorded at their fair market value on the date donated. The Academy maintains a capitalization threshold of \$500. The Academy does not have any infrastructure. The costs of normal maintenance and repairs that do not add to the value of the asset or materially extend an asset's life are not capitalized.

All capital assets are depreciated. Depreciation is computed using the straight-line method. Equipment is depreciated over five years.

#### G. Prepayments

Certain payments to vendors reflected the costs applicable to future accounting periods and were recorded as prepaid items in the financial statements. These items were reported as assets on the statement of net assets using the consumption method. A current asset for the prepaid amounts was recorded at the time of the purchase and the expense is reported in the year in which services are consumed.

#### H. Net Assets

Net assets represent the difference between assets and liabilities. Net assets invested in capital assets consist of capital assets, net of accumulated depreciation. Net assets are reported as restricted when there are limitations imposed on their use either through enabling legislation or through external restrictions imposed by creditors, grantors or laws or regulations of other governments. The Academy first applies restricted resources when an expense is incurred for which both restricted and unrestricted net assets are available. Net assets have been restricted for federally funded programs.

The Academy applies restricted resources first when an expense is incurred for purposes for which both restricted and unrestricted net assets are available.

NOTES TO BASIC FINANCIAL STATEMENTS FOR THE FISCAL YEAR ENDED JUNE 30, 2009

#### NOTE 2 - SUMMARY OF SIGNIFICANT ACCOUNTING POLICIES - (Continued)

#### I. Operating Revenues and Expenses

Operating revenues are those revenues that are generated directly from the primary activity. For the Academy, these revenues are payments from the State Foundation Program. Operating expenses are necessary costs incurred to provide goods or services that are the primary activities of the Academy. All revenues and expenses not meeting this definition are reported as non-operating.

#### J. Intergovernmental Revenue

The Academy currently participates in the State foundation program through the Ohio Department of Education, the Federal IDEA Part B grant, the Federal Title I-Targeted Assistance grant, the Federal Title V-Innovative Programs grant, the Improving Teacher Quality grant, the Federal Title IV Drug Free Schools grant, the Title II-D Technology grant and the EMIS grant. Revenues from the State foundation program are recognized as operating revenue in the accounting period in which all eligibility requirements had been met. Revenues received from the remaining programs are recognized as non-operating revenues in the accompanying financial statements. Grants and entitlements are recognized as non-operating revenues in the accounting period in which all eligibility requirements have been met. Eligibility includes timing requirements, which specify the year when the resources are required to be used or the fiscal year when use is first permitted; matching requirements, in which the Academy must provide local resources to be used for a specified purpose; and expenditure requirements, in which the resources are provided to the Academy on a reimbursement basis. Federal and State grant revenue for the fiscal year 2009 was \$106,568.

#### K. Estimates

The preparation of basic financial statements in conformity with GAAP requires management to make estimates and assumptions that affect the amounts reported in the financial statements and accompanying notes. Actual results may differ from those estimates.

#### NOTE 3 - ACCOUNTABILITY AND COMPLIANCE

#### **Change in Accounting Principles**

For fiscal year 2009, the Academy has implemented GASB Statement No. 49, "<u>Accounting and Financial Reporting for Pollution Remediation Obligations</u>", GASB Statement No. 52, "<u>Land and Other Real Estate Held as Investments by Endowments</u>", GASB Statement No. 55, "<u>The Hierarchy of Generally Accepted Accounting Principles for State and Local Governments</u>", and GASB Statement No. 56 "<u>Codification of Accounting and Financial Reporting Guidance Contained in the AICPA Statements on Auditing Standards</u>".

GASB Statement No. 49 addresses accounting and financial reporting standards for pollution remediation obligations, which are obligations to address the current or potential detrimental effects of existing pollution by participating in pollution remediation activities such as site assessments and cleanups. The implementation of GASB Statement No. 49 did not have an effect on the financial statements of the Academy.

NOTES TO BASIC FINANCIAL STATEMENTS FOR THE FISCAL YEAR ENDED JUNE 30, 2009

#### NOTE 3 - ACCOUNTABILITY AND COMPLIANCE - (Continued)

GASB Statement No. 52 improves the quality of financial reporting by requiring endowments to report their land and other real estate investments at fair value, creating consistency in reporting among similar entities that exist to invest resources for the purpose of generating income. The implementation of GASB Statement No. 52 did not have an effect on the financial statements of the Academy.

GASB Statement No. 55 incorporates the hierarchy of generally accepted accounting principles (GAAP) for state and local governments into the GASB's authoritative literature. The implementation of GASB Statement No. 55 did not have an effect on the financial statements of the Academy.

GASB Statement No. 56 incorporates into the GASB's authoritative literature certain accounting and financial reporting guidance presented in the American Institute of Certified Public Accountants' (AICPA) Statements on Auditing Standards. The implementation of GASB Statement No. 56 did not have an effect on the financial statements of the Academy.

#### **NOTE 4 - DEPOSITS**

At June 30, 2009, the carrying amount of all Academy deposits was \$357,588. Based on the criteria described in GASB Statement No. 40, "Deposits and Investment Risk Disclosures", as of June 30, 2009, \$117,237 of the Academy's bank balance of \$367,237 was exposed to custodial risk as discussed below, while \$250,000 was covered by the FDIC.

Custodial credit risk is the risk that, in the event of bank failure, the Academy's deposits may not be returned. All deposits are collateralized with eligible securities in amounts equal to at least 105% of the carrying value of the deposits. Such collateral, as permitted by the Ohio Revised Code, is held in single financial institution collateral pools at Federal Reserve Banks, or at member banks of the federal reserve system, in the name of the respective depository bank and pledged as a pool of collateral against all of the public deposits it holds or as specific collateral held at the Federal Reserve Bank in the name of the Academy. The Academy has no deposit policy for custodial credit risk beyond the requirements of State statute. Although the securities were held by the pledging institutions' trust department and all statutory requirements for the deposit of money had been followed, noncompliance with federal requirements could potentially subject the Academy to a successful claim by the FDIC.

#### **NOTE 5 - CAPITAL ASSETS**

	Balance			Balance
	6/30/08	Additions	<u>Deductions</u>	06/30/09
Capital assets, being depreciated: Equipment		\$ 2,509		\$ 7,707
Less: accumulated depreciation	(1,560)	(1,290)		(2,850)
Capital assets, net	\$ 3,638	\$ 1,219	\$ -	\$ 4,857

#### NOTES TO BASIC FINANCIAL STATEMENTS FOR THE FISCAL YEAR ENDED JUNE 30, 2009

#### **NOTE 6 - RECEIVABLES**

The Academy had the following intergovernmental receivables at June 30, 2009:

Title I	\$ 74,254
Title V	64
Title VI-A	105
Title II-A	1,182
Title II-D	190
Total	\$ 75,795

The intergovernmental receivables are expected to be collected in the subsequent year.

#### **NOTE 7 - PURCHASED SERVICES**

For fiscal year ended June 30, 2009, purchased services expenses were as follows:

Professional and technical services	\$ 453,500
Property services	28,000
Travel and meetings	32,456
Communications	3,964
Contracted trade	4,621
Other	29,082
Total	\$ 551,623

#### **NOTE 8 - RISK MANAGEMENT**

The Academy is exposed to various risks of loss related to torts; theft of, damage to, and destruction of assets; errors and omissions; injuries to contracted personnel; and natural disasters. For fiscal year 2009, the Academy maintains comprehensive insurance coverage with a private carrier for property and general liability insurance. The Academy provides employee bond coverage through Cincinnati Insurance in the following amounts: Treasurer \$25,000 and Board of Directors \$20,000.

Settled claims have not exceeded commercial coverage in the past three years. There was no significant reduction in coverage from the prior fiscal year.

#### **NOTE 9 - CONTINGENCIES**

#### A. Grants

The Academy received financial assistance from federal and State agencies in the form of grants. The expenditure of funds received under these programs generally requires compliance with terms and conditions specified in the grant agreements and are subject to audit by the grantor agencies. Any disallowed claims resulting from such audits could become a liability. However, in the opinion of management, any such disallowed claims will not have a material adverse effect on the overall financial position of the Academy at June 30, 2009.

#### NOTES TO BASIC FINANCIAL STATEMENTS FOR THE FISCAL YEAR ENDED JUNE 30, 2009

#### **NOTE 9 - CONTINGENCIES - (Continued)**

#### B. Litigation

The Academy is not involved in any litigation.

#### C. State Foundation Funding

The Ohio Department of Education conducts reviews of enrollment data and full-time equivalency (FTE) calculations made by the schools. These reviews are conducted to ensure the schools are reporting accurate student enrollment data to the State, upon which State foundation funding is calculated. The Academy has not been reviewed as of June 30, 2009. The Academy does not anticipate any significant adjustments to State funding for fiscal year 2010, as a result of the reviews which have yet to be completed.

#### **NOTE 10 - SERVICE AGREEMENT**

The Academy is contracting with the Sponsor to manage its operations for school years 2005 through 2010. All services are to be provided on a purchased service or reimbursement basis. The Academy paid \$401,654 in fiscal year 2009 to the Sponsor for educational and administrative services.



### Julian & Grube, Inc.

Serving Ohio Local Governments

333 County Line Rd. West, Westerville, OH 43082 Phone: 614.846.1899 Fax: 614.846.2799

#### Report on Internal Control Over Financial Reporting and on Compliance and Other Matters Based on an Audit of Financial Statements Performed in Accordance With Government Auditing Standards

Board of Directors Mansfield Enhancement Academy 124 N. Linden Road Mansfield, OH 44906

We have audited the financial statements of the Mansfield Enhancement Academy, Richland County, Ohio, (a component unit of Mansfield City School District), as of and for the fiscal year ended June 30, 2009, which collectively comprise Mansfield Enhancement Academy's basic financial statements and have issued our report thereon dated November 9, 2009. We conducted our audit in accordance with auditing standards generally accepted in the United States of America and the standards applicable to financial audits contained in *Government Auditing Standards*, issued by the Comptroller General of the United States.

#### Internal Control Over Financial Reporting

In planning and performing our audit, we considered Mansfield Enhancement Academy's internal control over financial reporting as a basis for designing our auditing procedures for the purpose of expressing our opinion on the financial statements, but not for the purpose of expressing an opinion on the effectiveness of Mansfield Enhancement Academy's internal control over financial reporting. Accordingly we do not express an opinion on the effectiveness of Mansfield Enhancement Academy's internal control over financial reporting.

A control deficiency exists when the design or operation of a control does not allow management or employees, in the normal course of performing their assigned functions, to prevent or detect misstatements on a timely basis. A significant deficiency is a control deficiency, or combination of control deficiencies, that adversely affects Mansfield Enhancement Academy's ability to initiate, authorize, record, process or report financial data reliably in accordance with generally accepted accounting principles such that there is more than a remote likelihood that a misstatement of Mansfield Enhancement Academy's financial statements that is more than inconsequential will not be prevented or detected by Mansfield Enhancement Academy's internal control.

A material weakness is a significant deficiency, or combination of significant deficiencies, that results in more than a remote likelihood that a material misstatement of the financial statements will not be prevented or detected by Mansfield Enhancement Academy's internal control.

Our consideration of internal control over financial reporting was for the limited purpose described in the first paragraph of this section and would not necessarily identify all deficiencies in internal control that might be significant deficiencies or material weaknesses. We did not identify any deficiencies in internal control over financial reporting that we consider to be material weaknesses, as defined above.

Board of Directors Mansfield Enhancement Academy

#### Compliance and Other Matters

As part of obtaining reasonable assurance about whether Mansfield Enhancement Academy's financial statements are free of material misstatement, we performed tests of its compliance with certain provisions of laws, regulations, contracts, and grant agreements, noncompliance with which could have a direct and material effect on the determination of financial statement amounts. However, providing an opinion on compliance with those provisions was not an objective of our audit, and accordingly, we do not express such an opinion. The results of our tests disclosed no instances of noncompliance or other matters that are required to be reported under *Government Auditing Standards*.

This report is intended solely for the information and use of the management and Board of Directors of Mansfield Enhancement Academy and is not intended to be and should not be used by anyone other than these specified parties.

Julian & Grube, Inc. November 9, 2009

Julian & Sube, the!



### Julian & Grube, Inc.

Serving Ohio Local Governments

333 County Line Rd. West, Westerville, OH 43082 Phone: 614.846.1899 Fax: 614.846.2799

#### **Independent Accountant's Report on Applying Agreed-Upon Procedures**

Mansfield Enhancement Academy Richland County 124 N. Linden Road Mansfield. Ohio 44906

#### To the Board of Directors:

Ohio Revised Code Section 117.53 states "the auditor of state shall identify whether the school district or community school has adopted an anti-harassment policy in accordance with Section 3313.666 of the Ohio Revised Code. This determination shall be recorded in the audit report. The auditor of state shall not prescribe the content or operation of any anti-harassment policy adopted by a school district or community school".

Accordingly, we have performed the procedures enumerated below, which were agreed to by the Board, solely to assist the Board in evaluating whether Mansfield Enhancement Academy has adopted an anti-harassment policy in accordance with Ohio Revised Code Section 3313.666. Management is responsible for complying with this requirement. This agreed-upon procedures engagement was conducted in accordance with attestation standards established by the American Institute of Certified Public Accountants. The sufficiency of these procedures is solely the responsibility of the Board. Consequently; we make no representation regarding the sufficiency of the procedures described below either for the purpose for which this report has been requested or for any other purpose.

- 1. We noted the Board adopted an anti-harassment policy at its meeting on September 22, 2009.
- 2. We read the policy, noting it included the following requirements from Ohio Revised Code Section 3313.666(B):
  - (1) A statement prohibiting harassment, intimidation, or bullying of any student on school property or at school-sponsored events;
  - (2) A definition of harassment, intimidation, or bullying that includes the definition in division (A) of Ohio Revised Code Section 3313.666;
  - (3) A procedure for reporting prohibited incidents;

Independent Auditor's Report on Applying Agreed-Upon Procedures Mansfield Enhancement Academy

- (4) A requirement that school personnel report prohibited incidents of which they are aware to the school principal or other administrator designated by the principal;
- (5) A requirement that parents or guardians of any student involved in a prohibited incident be notified and, to the extent permitted by section 3319.321 of the Ohio Revised Code and the "Family Educational Rights and Privacy Act of 1974," 88 Stat. 571, 20 U.S.C. 1232q, as amended, have access to any written reports pertaining to the prohibited incident;
- (6) A procedure for documenting any prohibited incident that is reported;
- (7) A procedure for responding to and investigating any reported incident;
- (8) A strategy for protecting a victim from additional harassment, intimidation, or bullying, and from retaliation following a report;
- (9) A disciplinary procedure for any student guilty of harassment, intimidation, or bullying, which shall not infringe on any student's rights under the first amendment to the Constitution of the United States.
- (10) A requirement that the district administration semiannually provide the president of the district board a written summary of all reported incidents and post the summary on its web site, if the district has a web site, to the extent permitted by section 3319.321 of the Ohio Revised Code and the "Family Educational Rights and Privacy Act of 1974," 88 Stat. 571, 20 U.S.C. 1232q, as amended.

We were not engaged to and did not conduct an examination, the objective of which would be the expression of an opinion on compliance with the anti-harassment policy. Accordingly, we do not express such an opinion. Had we performed additional procedures, other matters might have come to our attention that would have been reported to you.

This report is intended solely for the information and use of the Board of Directors of Mansfield Enhancement Academy and is not intended to be and should not be used by anyone other than this specified party.

Julian & Grube, Inc. November 9, 2009

Julian & Sube the



# Mary Taylor, CPA Auditor of State

### MANSFIELD ENHANCEMENT ACADEMY RICHLAND COUNTY

#### **CLERK'S CERTIFICATION**

This is a true and correct copy of the report which is required to be filed in the Office of the Auditor of State pursuant to Section 117.26, Revised Code, and which is filed in Columbus, Ohio.

**CLERK OF THE BUREAU** 

Susan Babbitt

CERTIFIED JANUARY 26, 2010