




TABLE OF CONTENTS

IIILE	PAGE
Independent Accountants' Report	1
Management's Discussion and Analysis	3
Basic Financial Statements: Government-Wide Financial Statements:	
Statement of Net Assets	14
Statement of Activities	15
Fund Financial Statements: Balance Sheet Governmental Funds	16
Reconciliation of Total Governmental Fund Balances to Net Assets of Governmental Activities	17
Statement of Revenues, Expenditures and Changes in Fund Balances Governmental Funds	18
Reconciliation of the Statement of Revenues, Expenditures, and Changes in Fund Balances of Governmental Funds to the Statement of Activities	19
Statement of Revenues, Expenditures and Changes in Fund Balance – Budget and Actual (Non-GAAP Budgetary Basis) General Fund	20
Statement of Fiduciary Net Assets Fiduciary Funds	21
Statement of Changes in Fiduciary Net Assets Fiduciary Funds	22
Notes to the Basic Financial Statements	23
Federal Awards Receipts and Expenditures Schedule	55
Notes to the Federal Awards Receipts and Expenditures Schedule	56
Independent Accountants' Report on Internal Control Over Financial Reporting and on Compliance and Other Matters Required by Government Auditing Standards	57
Independent Accountants' Report on Compliance with Requirements Applicable to Its Major Federal Program and on Internal Control Over Compliance Required by OMB Circular A-133	59
Schedule of Findings	61



INDEPENDENT ACCOUNTANTS' REPORT

North Canton City School District Stark County 525 Seventh Street NE North Canton, Ohio 44720

To the Board of Education:

We have audited the accompanying financial statements of the governmental activities, each major fund, and the aggregate remaining fund information of North Canton City School District, Stark County, Ohio (the District), as of and for the year ended June 30, 2012, which collectively comprise the District's basic financial statements as listed in the table of contents. These financial statements are the responsibility of the District's management. Our responsibility is to express opinions on these financial statements based on our audit.

We conducted our audit in accordance with auditing standards generally accepted in the United States of America and the standards applicable to financial audits contained in the Comptroller General of the United States' *Government Auditing Standards*. Those standards require that we plan and perform the audit to reasonably assure whether the financial statements are free of material misstatement. An audit includes examining, on a test basis, evidence supporting the amounts and disclosures in the financial statements. An audit also includes assessing the accounting principles used and significant estimates made by management, as well as evaluating the overall financial statement presentation. We believe our audit provides a reasonable basis for our opinions.

In our opinion, the financial statements referred to above present fairly, in all material respects, the respective financial position of the governmental activities, each major fund, and the aggregate remaining fund information of North Canton City School District, Stark County, Ohio, as of June 30, 2012, and the respective changes in financial position thereof and the budgetary comparison for the General Fund for the year then ended in conformity with accounting principles generally accepted in the United States of America.

In accordance with *Government Auditing Standards*, we have also issued our report dated September 7, 2012, on our consideration of the District's internal control over financial reporting and our tests of its compliance with certain provisions of laws, regulations, contracts and grant agreements and other matters. While we did not opine on the internal control over financial reporting or on compliance, that report describes the scope of our testing of internal control over financial reporting and compliance and the results of that testing. That report is an integral part of an audit performed in accordance with *Government Auditing Standards*. You should read it in conjunction with this report in assessing the results of our audit.

North Canton City School District Stark County Independent Accountants Report Page 2

Accounting principles generally accepted in the United States of America require this presentation to include Management's discussion and analysis as listed in the table of contents, to supplement the basic financial statements. Although this information is not part of the basic financial statements, the Governmental Accounting Standards Board considers it essential for placing the basic financial statements in an appropriate operational, economic, or historical context. We have applied certain limited procedures to the required supplementary information in accordance with auditing standards generally accepted in the United States of America, which consisted of inquiries of management about the methods of preparing the information and comparing the information for consistency with management's responses to our inquiries, the basic financial statements, and other knowledge we obtained during our audit of the basic financial statements. We do not express an opinion or provide any assurance on the information because the limited procedures do not provide us with sufficient evidence to express an opinion or provide any other assurance.

We conducted our audit to opine on the financial statements that collectively comprise the District's basic financial statements taken as a whole. The federal awards receipts and expenditure schedule provides additional information required by the U.S. Office of Management and Budget Circular A-133, *Audits of States, Local Governments, and Non-Profit Organizations*, and is not a required part of the basic financial statements. The federal awards receipts and expenditure schedule is management's responsibility, and as derived from and relates directly to the underlying accounting and other records used to prepare the basic financial statements. This schedule was subject to the auditing procedures we applied to the basic financial statements. We also applied certain additional procedures, including comparing and reconciling this information directly to the underlying accounting and other records used to prepare the basic financial statements or to the basic financial statements themselves, in accordance with auditing standards generally accepted in the United States of America. In our opinion, this information is fairly stated in all material respects in relation to the basic financial statements taken as a whole. We did not subject the federal award receipts and expenditure schedule to the auditing procedures applied in the audit of the basic financial statements and, accordingly, we express no opinion or any other assurance on it.

Dave Yost Auditor of State

September 7, 2012

MANAGEMENT'S DISCUSSION AND ANALYSIS FOR THE FISCAL YEAR ENDED JUNE 30, 2012 UNAUDITED

The Management's Discussion and Analysis of the North Canton City School District's (the "District") financial performance provides an overall review of the District's financial activities for the fiscal year ended June 30, 2012. The intent of this discussion and analysis is to look at the District's financial performance as a whole; readers should also review the basic financial statements and the notes to the basic financial statements to enhance their understanding of the District's financial performance.

Financial Highlights

Key financial highlights for 2012 are as follows:

- In total, net assets of governmental activities increased \$1,270,358 which represents a 13.66% increase from 2011.
- General revenues accounted for \$38,845,455 in revenue or 83.53% of all revenues. Program specific revenues in the form of charges for services and sales, grants and contributions accounted for \$7,659,653 or 16.47% of total revenues of \$46,505,108.
- The District had \$45,234,750 in expenses related to governmental activities; only \$7,659,653 of these expenses was offset by program specific charges for services, grants or contributions. General revenues supporting governmental activities (primarily taxes and unrestricted grants and entitlements) of \$38,845,455 were adequate to provide for these programs.
- The District's major governmental fund is the general fund. The general fund had \$40,566,450 in revenues and other financing sources and \$41,271,434 in expenditures and other financing uses. During fiscal year 2012, the general fund's fund balance decreased \$703,322 from \$2,333,920 to \$1,630,598.

Using the Basic Financial Statements

This annual report consists of a series of financial statements and notes to those statements. These statements are organized so the reader can understand the District as a financial whole, an entire operating entity. The statements then proceed to provide an increasingly detailed look at specific financial activities.

The Statement of Net Assets and Statement of Activities provide information about the activities of the whole District, presenting both an aggregate view of the District's finances and a longer-term view of those finances. Fund financial statements provide the next level of detail. For governmental funds, these statements tell how services were financed in the short-term as well as what remains for future spending. The fund financial statements also look at the District's most significant funds with all other nonmajor funds presented in total in one column. In the case of the District, the general fund is by far the most significant fund, and the only governmental fund reported as a major fund.

MANAGEMENT'S DISCUSSION AND ANALYSIS FOR THE FISCAL YEAR ENDED JUNE 30, 2012 UNAUDITED

Reporting the District as a Whole

Statement of Net Assets and the Statement of Activities

While this document contains the large number of funds used by the District to provide programs and activities, the view of the District as a whole looks at all financial transactions and asks the question, "How did we do financially during 2012?" The Statement of Net Assets and the Statement of Activities answer this question. These statements include *all assets, liabilities, revenues and expenses* using the *accrual basis of accounting* similar to the accounting used by most private-sector companies. This basis of accounting will take into account all of the current year's revenues and expenses regardless of when cash is received or paid.

These two statements report the District's *net assets* and changes in those assets. This change in net assets is important because it tells the reader that, for the District as a whole, the *financial position* of the District has improved or diminished. The causes of this change may be the result of many factors, some financial, some not. Non-financial factors include the District's property tax base, current property tax laws in Ohio restricting revenue growth, facility conditions, required educational programs and other factors.

In the Statement of Net Assets and the Statement of Activities, the governmental activities include the District's programs and services, including instruction, support services, operation of non-instructional services and extracurricular activities,

The District's Statement of Net Assets and Statement of Activities can be found on pages 14-15 of this report.

Reporting the District's Most Significant Funds

Fund Financial Statements

The analysis of the District's major governmental funds begins on page 9. Fund financial reports provide detailed information about the District's major funds. The District uses many funds to account for a multitude of financial transactions. However, these fund financial statements focus on the District's most significant funds. The District's major governmental fund is the general fund.

Governmental Funds

Most of the District's activities are reported in governmental funds, which focus on how money flows into and out of those funds and the balances left at year-end available for spending in future periods. These funds are reported using an accounting method called *modified accrual* accounting, which measures cash and all other *financial assets* that can readily be converted to cash. The governmental fund financial statements provide a detailed *short-term* view of the District's general government operations and the basic services it provides. Governmental fund information helps you determine whether there are more or fewer financial resources that can be spent in the near future to finance educational programs. The relationship (or differences) between governmental *activities* (reported in the Statement of Net Assets and the Statement of Activities) and governmental *funds* is reconciled in the basic financial statements. The basic governmental fund financial statements can be found on pages 16-20 of this report.

Reporting the District's Fiduciary Responsibilities

The District is the trustee, or fiduciary, for its scholarship programs. This activity is presented as a private-purpose trust fund. The District also acts in a trustee capacity as an agent for individuals. These activities are reported in an agency fund. All of the District's fiduciary activities are reported in separate statements of fiduciary net assets and changes in fiduciary net assets on pages 21 and 22. These activities are excluded from the District's other financial statements because the assets cannot be utilized by the District to finance its operations.

MANAGEMENT'S DISCUSSION AND ANALYSIS FOR THE FISCAL YEAR ENDED JUNE 30, 2012 UNAUDITED

Notes to the Basic Financial Statements

The notes provide additional information that is essential to a full understanding of the data provided in the government-wide and fund financial statements. These notes to the basic financial statements can be found on pages 23-54 of this report.

The District as a Whole

The Statement of Net Assets provides the perspective of the District as a whole.

The table below provides a summary of the District's net assets at June 30, 2012 and June 30, 2011.

Net Assets

	Governmental Activities 2012	Governmental Activities 2011
Assets		
Current and other assets	\$ 33,025,881	\$ 31,826,579
Capital assets, net	22,529,333	21,741,901
Total assets	55,555,214	53,568,480
<u>Liabilities</u>		
Current liabilities	28,275,320	26,731,750
Long-term liabilities	16,713,032	17,540,226
Total liabilities	44,988,352	44,271,976
Net Assets		
Invested in capital		
assets, net of related debt	9,303,949	7,350,477
Restricted	1,967,809	2,770,952
Unrestricted (deficit)	(704,896)	(824,925)
Total net assets	\$ 10,566,862	\$ 9,296,504

Over time, net assets can serve as a useful indicator of a government's financial position. At June 30, 2012, the District's assets exceeded liabilities by \$10,566,862. At year-end, restricted net assets were \$1,967,809.

At year-end, capital assets represented 40.55% of total assets. Capital assets include land, land improvements, buildings and improvements, furniture and equipment and vehicles. Capital assets, net of related debt to acquire the assets at June 30, 2012, were \$9,303,949. These capital assets are used to provide services to the students and are not available for future spending. Although the District's investment in capital assets is reported net of related debt, it should be noted that the resources to repay the debt must be provided from other sources, since capital assets may not be used to liquidate these liabilities.

Assets of the District increased \$1,986,734 or 3.71%. This increase is primarily the result of an increase in cash and cash equivalents and an increase in capital assets. Liabilities of the District increased \$716,376 or 1.62%. The most significant increase was in the area of unearned revenue which increased due to lower advances available for property taxes from the County.

MANAGEMENT'S DISCUSSION AND ANALYSIS FOR THE FISCAL YEAR ENDED JUNE 30, 2012 UNAUDITED

A portion of the District's net assets, \$1,967,809, represents resources that are subject to external restriction on how they may be used. The remaining balance of unrestricted net assets is a deficit of \$704,896. The unrestricted deficit decreased \$120,029 due to the collection of the new tax levy.

The graph below shows the District's assets, liabilities, and net assets at June 30, 2012 and 2011.

Governmental Activities



The table below shows the change in net assets for fiscal years 2012 and 2011.

Change in Net Assets

Revenues	Governmental Activities	Governmental Activities
Program revenues:		
Charges for services and sales	\$ 2,831,305	\$ 2,755,042
Operating grants and contributions	3,723,348	4,703,073
Capital grants and contributions	1,105,000	-
General revenues:		
Property taxes	22,231,361	25,378,664
Grants and entitlements	16,349,152	17,545,464
Investment earnings	10,945	30,912
Miscellaneous	253,997	153,316
Total revenues	\$ 46,505,108	\$ 50,566,471
		(Continued)

MANAGEMENT'S DISCUSSION AND ANALYSIS FOR THE FISCAL YEAR ENDED JUNE 30, 2012 UNAUDITED

Change in Net Assets

	Governmental Activities 2012	Governmental Activities 2011		
Expenses				
Program expenses:				
Instruction:				
Regular	\$ 18,632,172	\$ 18,955,494		
Special	3,019,130	3,236,843		
Vocational	1,838,805	1,907,298		
Adult/continuing	6,947	41,510		
Other	133,079	254,903		
Support services:				
Pupil	3,073,775	2,507,694		
Instructional staff	2,438,102	2,524,301		
Board of education	34,022	24,279		
Administration	3,453,499	3,417,875		
Fiscal	1,068,906	1,024,762		
Business	18,398	31,747		
Operations and maintenance	4,421,364	4,113,678		
Pupil transportation	2,941,246	2,692,320		
Central	430,570	308,785		
Operations of non-instructional services				
Other non-instructional services	291,993	277,182		
Food service operations	1,720,027	1,643,569		
Extracurricular activities	1,407,315	1,268,564		
Interest and fiscal charges	305,400	845,651		
Total expenses	45,234,750	45,076,455		
Change in net assets	1,270,358	5,490,016		
Net assets at beginning of year	9,296,504	3,806,488		
Net assets at end of year	\$ 10,566,862	\$ 9,296,504		

Governmental Activities

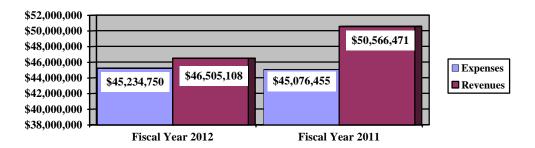
Net assets of the District's governmental activities increased \$1,270,358. Total governmental expenses of \$45,234,750 were offset by program revenues of \$7,659,653 and general revenues of \$38,845,455. Program revenues supported 16.93% of the total governmental expenses. The most significant decrease in program revenues was in the area of operating grants and contributions which decreased \$979,725. This decrease was primarily the result of a loss of state fiscal stabilization money related to the American Recovery and Reinvestment Act (ARRA). The District received roughly \$1,065,000 in fiscal stabilization money during fiscal year 2011.

The primary sources of revenue for governmental activities are derived from property taxes and grants and entitlements. These revenue sources represent 82.96% of total governmental revenue. Real estate property is reappraised every six years. The decrease in tax revenue was the result of a decrease of roughly \$1.7 million in the amount available for advance by the County at year end.

MANAGEMENT'S DISCUSSION AND ANALYSIS FOR THE FISCAL YEAR ENDED JUNE 30, 2012 UNAUDITED

The graph below presents the District's governmental activities revenue and expenses for fiscal years 2012 and 2011.

Governmental Activities - Revenues and Expenses



The Statement of Activities shows the cost of program services and the charges for services and grants offsetting those services. The following table shows, for governmental activities, the total cost of services and the net cost of services. That is, it identifies the cost of these services supported by tax revenue and unrestricted State grants and entitlements.

Governmental Activities

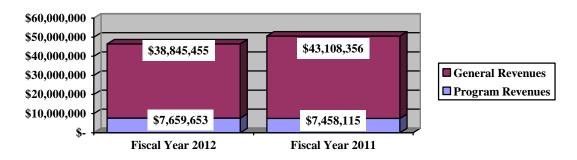
	Total Cost of Services 2012	Net Cost of Services 2012	Total Cost of Services 2011	Net Cost of Services 2011
Program expenses		2012	2011	2011
Instruction:				
Regular	\$ 18,632,172	\$ 17,867,199	\$ 18,955,494	\$ 18,201,151
Special	3,019,130	1,736,069	3,236,843	2,833,853
Vocational	1,838,805	1,563,186	1,907,298	1,670,127
Adult	6,947	(9,826)	41,510	4,376
Other	133,079	133,079	254,903	254,903
	155,079	155,079	234,903	234,903
Support services:	2 072 775	2 572 656	2 507 604	1 907 202
Pupil	3,073,775	2,572,656	2,507,694	1,807,302
Instructional staff	2,438,102	2,155,429	2,524,301	2,110,170
Board of education	34,022	34,022	24,279	24,279
Administration	3,453,499	2,845,843	3,417,875	2,207,333
Fiscal	1,068,906	1,068,906	1,024,762	1,024,762
Business	18,398	18,398	31,747	31,747
Operation and maintenance	4,421,364	4,365,353	4,113,678	3,055,676
Pupil transportation	2,941,246	2,855,611	2,692,320	2,614,374
Central	430,570	415,514	308,785	167,631
Operations of non-instructional services				
Other non-instructional services	291,993	16,115	277,182	1,996
Food service operations	1,720,027	(134,753)	1,643,569	29,249
Extracurricular activities	1,407,315	(233,104)	1,268,564	733,760
Interest and fiscal charges	305,400	305,400	845,651	845,651
Total expenses	\$ 45,234,750	\$ 37,575,097	\$ 45,076,455	\$ 37,618,340

MANAGEMENT'S DISCUSSION AND ANALYSIS FOR THE FISCAL YEAR ENDED JUNE 30, 2012 UNAUDITED

The dependence upon tax and other general revenues for governmental activities is apparent, 90.10% of instruction activities are supported through taxes and other general revenues. For all governmental activities, general revenue support is 83.07%. The District's taxpayers and unrestricted grants and entitlements from the State of Ohio, as a whole, are the primary support for District's students.

The graph below presents the District's governmental activities revenue for fiscal years 2012 and 2011.

Governmental Activities - General and Program Revenues



The District's Funds

The District's governmental funds (as presented on the balance sheet on page 16) reported a combined fund balance of \$3,617,421, which is a lower balance than last year's total balance of \$4,601,932. The schedule below indicates the fund balance and the total change in fund balance as of June 30, 2012 and 2011. The balances at June 30, 2011 have been restated as described in Note 3.B.

	Fund Balance June 30, 2012	Fund Balance June 30, 2011	(Decrease)		
General Other Governmental	\$ 1,630,598 1,986,823	\$ 2,333,920 2,268,012	\$ (703,322) (281,189)		
Total	\$ 3,617,421	\$ 4,601,932	\$ (984,511)		

General Fund

The District's general fund balance decreased \$703,322. The table that follows assists in illustrating the financial activities and fund balance of the general fund.

MANAGEMENT'S DISCUSSION AND ANALYSIS FOR THE FISCAL YEAR ENDED JUNE 30, 2012 UNAUDITED

		Restated		
	2012	2011	Increase	Percentage
	Amount	Amount	(Decrease)	Change
<u>Revenues</u>				
Taxes	\$ 20,985,895	\$ 24,153,665	\$ (3,167,770)	(13.12) %
Tuition	494,656	351,743	142,913	40.63 %
Earnings on investments	16,513	37,502	(20,989)	(55.97) %
Intergovernmental	17,275,248	17,660,129	(384,881)	(2.18) %
Other revenues	1,026,017	1,023,107	2,910	0.28 %
Total	\$ 39,798,329	\$ 43,226,146	\$ (3,427,817)	(7.93) %
Expenditures				
Instruction	\$ 22,694,133	\$ 23,115,238	\$ (421,105)	(1.82) %
Support services	16,563,812	13,004,135	3,559,677	27.37 %
Operation of non-instructional services	16,215	16,079	136	0.85 %
Extracurricular activities	828,611	824,166	4,445	0.54 %
Capital outlay	768,121	-	768,121	100.00 %
Facilities acquisition and construction	83,455	15,359	68,096	443.36 %
Debt services	158,205	204,269	(46,064)	(22.55) %
Total	\$ 41,112,552	\$ 37,179,246	\$ 3,933,306	10.58 %

Revenues of the general fund decreased \$3,427,817 or 7.93%. The most significant decrease was in the area of taxes which decreased \$3,167,770 or 13.12%. This decrease was the result of a decrease in advances available from the County at June 30th. Intergovernmental revenues decreased due to a decrease in State foundation revenues. Earnings on investments decreased due to lower interest rates earned on investments.

Expenditures of the general fund increased \$3,933,306 or 10.58%. The most significant increases were in the areas of support services and capital outlay which increased \$3,559,677 and \$768,121, respectively. The increase in support services was the result of bring back expenditures into the general that were previously recorded in the fiscal stabilization fund and the increase in capital outlay was the result of the District entering into a capital lease during fiscal year 2012.

General Fund Budgeting Highlights

The District's budget is prepared according to Ohio law and is based on accounting for certain transactions on a basis of cash receipts, disbursements and encumbrances. The most significant budgeted fund is the general fund.

During the course of fiscal year 2012, the District amended its general fund budget numerous times. For the general fund, original budgeted revenues of \$40,185,250 were increased to final budgeted revenues of \$40,800,250. Actual revenues and other financing sources for fiscal year 2012 was \$40,800,239. This represents an \$11 decrease from final budgeted revenues.

General fund original appropriations (appropriated expenditures plus other financing uses) of \$40,198,865 were increased to \$40,418,865 in the final budget. The actual budget basis expenditures and other financing uses for fiscal year 2012 totaled \$39,725,751, which was \$693,114 less than the final budget appropriations.

MANAGEMENT'S DISCUSSION AND ANALYSIS FOR THE FISCAL YEAR ENDED JUNE 30, 2012 UNAUDITED

Capital Assets and Debt Administration

Capital Assets

At the end of fiscal year 2012, the District had \$22,529,333 invested in land, land improvements, buildings and improvements, furniture and equipment and vehicles. This entire amount is reported in governmental activities. The following table shows June 30, 2012 balances compared to June 30, 2011:

Capital Assets at June 30 (Net of Depreciation)

	Government	Governmental Activities			
	2012	2011			
Land	\$ 1,785,562	\$ 1,785,562			
Land improvements	1,985,131	1,018,680			
Building and improvements	17,167,507	17,870,331			
Furniture and equipment	1,109,925	678,989			
Vehicles	481,208	388,339			
Total	\$ 22,529,333	\$ 21,741,901			

Total additions to capital assets for 2012 were \$2,171,059. The District recorded \$1,100,335 in depreciation expense and \$283,292 in disposals (net of accumulated depreciation) for fiscal year 2012.

Refer to Note 8 in the basic financial statements for further detail on the District's capital assets.

Debt Administration

At June 30, 2012, the District had \$13,481,258 in general obligation bonds, a capital lease and an energy conservation loan outstanding. Of this total, \$1,574,047 is due within one year and \$11,907,211 is due within more than one year. The following table summarizes the bonds, lease and loan outstanding.

Outstanding Debt, at Year End

	Governmental Activities 2012	Governmental Activities 2011		
General obligation bonds	\$ 11,665,000	\$ 12,945,000		
Capital lease	636,258	259,315		
Energy conservation loan	1,180,000	1,290,000		
Total	<u>\$ 13,481,258</u>	\$ 14,494,315		

At June 30, 2012, the District's voted debt margin was \$49,978,068 with an unvoted debt margin of \$665,652.

See Note 10 to the basic financial statements for further detail on the District's debt administration.

MANAGEMENT'S DISCUSSION AND ANALYSIS FOR THE FISCAL YEAR ENDED JUNE 30, 2012 UNAUDITED

Current Financial Related Activities

The District has continued to maintain the highest standards of service to our students, parents and community. The District is always presented with challenges and opportunities. National events economically continue to affect the District and the surrounding area. The District is still reviewing and analyzing the impact this has on its personal property tax base and collections.

The District's financial outlook is beginning to change. During this time, the Board of Education and administration will continue to closely monitor its revenues and expenditures to ensure they are in accordance with its financial forecast. Overall, the District continues to perform at the highest level determined by the State of Ohio, which is measured by a defined set of proficiency criteria. Our most recent State report card shows the District students achieving a 30 out of 30 and an "Excellent" rating. The District has been rated "Excellent" or higher for the 12th straight year.

The District has communicated to the community that they rely upon their support for the major part of its operations, and will continue to work diligently to plan expenses, staying carefully within the District's five-year financial plan. State law limits the growth of income generated by local levies rendering revenue relatively constant. This lack of revenue growth forces the District to come back to the voters from time to time and ask for additional financial support. The District successfully passed a 6.5 mill continuing operating levy in May 2006. Collection of this new levy began in January 2007. The District successfully passed a 4.5 mill continuing operation levy in November 2010, and collections began in January 2011. This levy will generate approximately \$2.9 million per year.

The State of Ohio was found by the Ohio Supreme Court in March 1997 to be operating an unconstitutional educational system, one that was neither "adequate" nor "equitable." Since 1997, the State has directed additional revenue growth toward the support of school districts with little property tax wealth. In May of 2000, the Ohio Supreme Court again ruled that, while the State had made some progress, the current funding system for schools is far too dependent on property taxes, which are inherently not "equitable" or "adequate." The Court directed the Governor and the legislature to address the fundamental issues creating the inequities. In September 2001, the Ohio Supreme Court issued an opinion regarding the State's school funding plan. The decision identified aspects of the current plan that require modification if the plan is to be considered constitutional.

The Supreme Court relinquished jurisdiction over the case based on anticipated compliance with its order. The State of Ohio, in a motion filed September 2001, asked the Court to reconsider and clarify the parts of the decision changing the school districts that are used as the basis for determining the base cost support amount and the requirement that change be made retroactive to July 1, 2001. In November 2001, the Court granted the request for reconsideration, but also ordered the parties to participate in a settlement conference with a court appointed mediator. On March 2002, the mediator issued his final report indicating that the conference was unable to produce a settlement. On December 11, 2002, the Supreme Court issued its latest opinion regarding the State's school funding plan. The decision reaffirmed earlier decisions that Ohio's current school funding plan is unconstitutional. At this time the District is unable to determine what effect, if any, this decision will have on its State funding and its financial operations.

The state funding formula was flat-lined for our District with regards to our basic education revenues for the years 2006-2009. The State funding formula for 2010-2011 began a pattern of reductions to basic education revenues. This was a loss of over \$550,000 from the flat-lined budgets we have received over the previous years. For 2012-2013, we will see even deeper reductions with an estimated total loss for the two years of over \$2.2 million. We have seen slight enrollment decreases since 2006. We do not anticipate any large enrollment increases in the near future. The State continues to share that the financial position of the state budget is dire.

MANAGEMENT'S DISCUSSION AND ANALYSIS FOR THE FISCAL YEAR ENDED JUNE 30, 2012 UNAUDITED

Also, Ohio was allocated \$845 million from the ARRA in State Fiscal Stabilization Funds (SFSF) to help stabilize state and local budgets in order to minimize and avoid reductions in education and other essential services. Education SFSF for primary and secondary education was distributed to school districts as part of the foundation settlement payments each month – total foundation support included both state and federal SFSF funds. We are received 6% and 9% of our foundation payments for the 2010-11 biennium from the SFSF funds. These funds ran out at the end of the 2010-11 biennium. This reduction is included in the total \$2.2 million reduction noted previously.

We also had access to another round of stimulus dollars for Ohio from the federal government called the Education Jobs Fund (Ed Jobs). The program provides \$10 billion for states to save or create education jobs. Ohio is estimated to receive \$361 million from this program. The North Canton City Schools allocation for the 2010-11 school year was \$726,454 and for the 2011-12 school year was \$19,499.

In addition to the uncertainty of State funding, the Amended Substitute House Bill 95 (HB95), effective June 26, 2003, authorized the phase-out of the \$10,000 exemption reimbursement of Personal Tangible values. This reduction, coupled with an Inventory Assessment Rate phase-out and the current down-turn in the economy, will cause our revenues in the area of Tangible Personal Property Taxes to begin to decrease on an annual basis as opposed to annual increases.

As a result, all of the District's financial abilities will be called upon to meet the challenges the future will bring. It is imperative the District's Board of Education and administration continue to carefully and prudently plan in order to provide the resources required to meet the student's desired needs over the next several years.

Contacting the District's Financial Management

This financial report is designed to provide our citizens, taxpayers, and investors and creditors with a general overview of the District's finances and to show the District's accountability for the money it receives. If you have questions about this report or need additional financial information contact Mr. Todd Tolson, Treasurer, North Canton Local School District, 525 7th Street NE, North Canton, Ohio 44720.

STATEMENT OF NET ASSETS JUNE 30, 2012

	Governmental Activities			
Assets:				
Equity in pooled cash and cash equivalents	\$	8,122,675		
Receivables:				
Property taxes		24,533,698		
Accounts.		6,729		
Accrued interest		5,588		
Intergovernmental		60,072		
Materials and supplies inventory		131,910		
Unamortized bond issuance costs		165,209		
Capital assets:				
Land		1,785,562		
Depreciable capital assets, net		20,743,771		
Capital assets, net		22,529,333		
Total assets		55,555,214		
Liabilities:				
Accounts payable		177,288		
Accrued wages and benefits		4,435,124		
Pension obligation payable		954,045		
Intergovernmental payable		196,452		
Unearned revenue		22,475,527		
Accrued interest payable		36,884		
Long-term liabilities:				
Due within one year		2,180,778		
Due in more than one year		14,532,254		
Total liabilities		44,988,352		
Net Assets:				
Invested in capital assets, net				
of related debt		9,303,949		
Restricted for:				
Capital projects		46,672		
Debt service		1,637,402		
Locally funded programs		21,030		
State funded programs		22,319		
Federally funded programs		125		
Student activities		124,593		
Other purposes		115,668		
Unrestricted (deficit)		(704,896)		
Total net assets	\$	10,566,862		

STATEMENT OF ACTIVITIES FOR THE FISCAL YEAR ENDED JUNE 30, 2012

Net (Expense)

				harges for	Oper	ram Revenues		pital Grants		Revenue and Changes in Net Assets overnmental
	Expenses		Servi	ices and Sales	and (Contributions	and	Contributions	Activities	
Governmental activities:										
Instruction:	ф	10 622 172	Ф	641.227	ф	100.606	Ф		Ф	(17.067.100)
Regular	\$	18,632,172	\$	641,337	\$	123,636	\$	-	\$	(17,867,199)
Special		3,019,130		23,311		1,259,750		-		(1,736,069)
Vocational		1,838,805		26,009		249,610		-		(1,563,186)
Adult/continuing		6,947		16,773		-		-		9,826
Other		133,079		-		-		-		(133,079)
Support services:		2 072 775				501 110				(2.572.656)
Pupil		3,073,775		-		501,119		-		(2,572,656)
Instructional staff		2,438,102		-		282,673		-		(2,155,429)
		34,022		265 499		242.169		-		(34,022)
Administration		3,453,499		365,488		242,168		-		(2,845,843)
Fiscal		1,068,906		-		-		-		(1,068,906)
Operations and maintenance		18,398 4,421,364		56,011		-		-		(18,398) (4,365,353)
1		2,941,246		30,011		85,635		-		
Pupil transportation		430,570		63		14,993		-		(2,855,611) (415,514)
Operation of non-instructional services:		430,370		03		14,993		-		(413,314)
Other non-instructional services		291,993		280		275,598		-		(16,115)
Food service operations		1,720,027		1,227,655		627,125		-		134,753
Extracurricular activities		1,407,315		474,378		61,041		1,105,000		233,104
Interest and fiscal charges		305,400								(305,400)
Totals	\$	45,234,750	\$	2,831,305	\$	3,723,348	\$	1,105,000		(37,575,097)
	Pr (neral Revenues: coperty taxes leving deneral purposes Debt service	ied for:							21,042,541 1,188,820
		o specific progra								16,349,152
		vestment earning								10,945
	M	iscellaneous								253,997
	Tota	al general revenu	ies							38,845,455
	Cha	nge in net assets								1,270,358
	Net	assets at begins	ning of	year						9,296,504
	Net	assets at end of	year .						\$	10,566,862

BALANCE SHEET GOVERNMENTAL FUNDS JUNE 30, 2012

	General		Other Governmental Funds		Total Governmental Funds	
Assets:						
Equity in pooled cash						
and cash equivalents	\$	5,811,676	\$	2,308,457	\$	8,120,133
Receivables:						
Property taxes		23,047,549		1,486,149		24,533,698
Accounts		6,729		-		6,729
Accrued interest		5,261		327		5,588
Interfund loans		62,500		-		62,500
Intergovernmental		-		60,072		60,072
Materials and supplies inventory		117,535		14,375		131,910
Restricted assets:						
Equity in pooled cash						
and cash equivalents		2,542		-		2,542
Total assets	\$	29,053,792	\$	3,869,380	\$	32,923,172
Liabilities:						
Accounts payable	\$	136,525	\$	40,763	\$	177,288
Accrued wages and benefits		4,139,581		295,543		4,435,124
Compensated absences payable		529,599		-		529,599
Interfund loans payable		-		62,500		62,500
Intergovernmental payable		185,132		11,320		196,452
Unearned revenue		21,100,367		1,375,160		22,475,527
Deferred revenue		452,539		22,677		475,216
Pension obligation payable		879,451		74,594		954,045
Total liabilities		27,423,194		1,882,557		29,305,751
Fund Balances:						
Nonspendable:						
Materials and supplies inventory		117,535		14,375		131,910
Restricted:		,		- 1,- 1		,
Debt service		-		1,734,410		1,734,410
Capital improvements		-		46,585		46,585
Extracurricular		-		124,593		124,593
Food service operations		-		152,140		152,140
Non-public schools		-		35,670		35,670
Other purposes		-		21,204		21,204
School bus purchases		2,542		-		2,542
Committed:						
Capital improvements		-		87		87
Assigned:						
Student instruction		76,311		-		76,311
Student and staff support		341,835		-		341,835
Extracurricular activities		146		-		146
Community education		43,198		-		43,198
Other purposes		20,121		-		20,121
Unassigned (deficit)		1,028,910		(142,241)		886,669
Total fund balances		1,630,598		1,986,823		3,617,421
Total liabilities and fund balances	\$	29,053,792	\$	3,869,380	\$	32,923,172

RECONCILIATION OF TOTAL GOVERNMENTAL FUND BALANCES TO NET ASSETS OF GOVERNMENTAL ACTIVITIES JUNE 30, 2012

Total governmental fund balances		\$	3,617,421
Amounts reported for governmental activities on the Statement of Net Assets are different because:			
Statement of tvet Assets are afferent because.			
Capital assets used in governmental activities are not financial			22 520 222
resources and therefore are not reported in the funds.			22,529,333
Other long-term assets are not available to pay for current-			
period expenditures and therefore are deferred in the funds.			
Property taxes receivable	\$ 469,899		
Accrued interest receivable	5,317		
Total			475,216
Unamortized bond issuance costs are not recognized in the funds.			165,209
Unamortized premiums on bond issuance costs are not			
recognized in the funds.			(227,484)
Unamortized amounts on refundings are not recognized in			
the funds.			318,149
Accrued interest payable is not due and payable in the			
current period and therefore is not reported in the funds.			(36,884)
Long-term liabilities, including bonds payable, are not due and			
payable in the current period and therefore are not reported			
in the funds.			
General obligation bonds	(11,665,000)		
Capital lease obligations	(636,258)		
Compensated absences	(2,792,840)		
Energy conservation loan	(1,180,000)		
Total		-	(16,274,098)
Net assets of governmental activities		\$	10,566,862

STATEMENT OF REVENUES, EXPENDITURES AND CHANGES IN FUND BALANCES GOVERNMENTAL FUNDS FOR THE FISCAL YEAR ENDED JUNE 30, 2012

		General	Go	Other vernmental Funds	Go	Total overnmental Funds
Revenues:						_
From local sources:						
Property taxes	\$	20,985,895	\$	1,185,692	\$	22,171,587
Tuition		494,656		-		494,656
Earnings on investments		16,513		1,442		17,955
Charges for services		14,211		1,227,655		1,241,866
Extracurricular		107,732		381,562		489,294
Classroom materials and fees		519,512		-		519,512
Rental income		56,011		-		56,011
Contributions and donations		6,459		58,287		64,746
Contract services		29,966		-		29,966
Other local revenues		292,126		23,105		315,231
Intergovernmental - intermediate		-		52,837		52,837
Intergovernmental - state		17,255,897		448,873		17,704,770
Intergovernmental - federal		19,351		2,168,418		2,187,769
Total revenues		39,798,329		5,547,871		45,346,200
Expenditures:						
Current:						
Instruction:						
Regular		18,250,763		133,564		18,384,327
Special		2,528,292		456,239		2,984,531
Vocational		1,777,441		31,496		1,808,937
		6,666		31,490		6,666
Adult/continuing		130,971		-		130,971
Other		130,971		-		130,971
Support services:		2.552.200		155 016		2 000 245
Pupil		2,552,299		455,946		3,008,245
Instructional staff		2,116,578		286,423		2,403,001
Board of education		33,530		100.052		33,530
Administration		3,267,455		190,953		3,458,408
Fiscal		1,022,741		21,692		1,044,433
Business		6,288		-		6,288
Operations and maintenance		4,157,127		100		4,157,127
Pupil transportation		2,999,857		100		2,999,957
Central		407,937		14,589		422,526
Operation of non-instructional services:		1 - 21 -		271 072		200.155
Operation of non-instructional		16,215		271,952		288,167
Food service operations		-		1,734,988		1,734,988
Extracurricular activities		828,611		490,240		1,318,851
Facilities acquisition and construction		83,455		54,841		138,296
Capital outlay		768,121		-		768,121
Debt service:						
Principal retirement		131,863		1,390,000		1,521,863
Interest and fiscal charges		26,342		457,557		483,899
Total expenditures		41,112,552		5,990,580		47,103,132
Excess of expenditures over revenues		(1,314,223)		(442,709)		(1,756,932)
Other financing sources (uses):						
Transfers in		-		158,882		158,882
Transfers (out)		(158,882)		-		(158,882)
Capital lease transaction		768,121		-		768,121
Total other financing sources (uses)		609,239		158,882		768,121
Net change in fund balances		(704,984)		(283,827)		(988,811)
Fund balance at beginning of year (restated).		2,333,920		2,268,012		4,601,932
Increase in reserve for inventory		1,662		2,638		4,300
Fund balances at end of year	\$	1,630,598	\$	1,986,823	\$	3,617,421
z una sumices at ena or jeur	Ψ	1,050,570	Ψ	1,700,023	Ψ	3,017,721

RECONCILIATION OF THE STATEMENT OF REVENUES, EXPENDITURES AND CHANGES IN FUND BALANCES OF GOVERNMENTAL FUNDS TO THE STATEMENT OF ACTIVITIES FOR THE FISCAL YEAR ENDED JUNE 30, 2012

Net change in fund balances - total governmental funds		\$	(988,811)
Amounts reported for governmental activities in the Statement of Activities are different because:			
Governmental funds report capital outlays as expenditures. However, in the statement of activities, the cost of those assets is allocated over their estimated useful lives as depreciation expense. This is the amount by which depreciation expense exceeds capital outlays in the current period. Capital asset additions Current year depreciation Total	\$ 1,066,05 (1,100,33		(34,276)
The net effect of various miscellaneous transactions involving capital assets is to increase net assets. The District received \$1,105,000 in capital contributions and reported (\$283,292) in disposals, net of accumulated depreciation.			821,708
Governmental funds report expenditures for inventory when purchased. However, in the Statement of Activities, they are reported as an expense when consumed.			4,300
Revenues in the Statement of Activities that do not provide current financial resources are not reported as revenues in the funds. Property taxes Earnings on investments Total	59,77 (5,86		53,908
Repayment of bonds, loans and capital lease principal is an expenditure in the governmental funds, but the repayment reduces long-term liabilities on the statement of net assets. Principal payments during the year were: Bonds Loans Capital leases Total	1,280,00 110,00 131,86	00	1,521,863
Capital lease obligation payable balance forgiven as part of the lease trade-in agreement. This reduces the long-term obligations on the statement of net assets.			259,315
Issuance of capital leases are recorded as other financing sources in the funds; however, in the statement of activities, they are not reported as other financing sources as they increase liabilities on the statement of net assets.			(768,121)
In the Statement of Activities, interest is accrued on outstanding bonds, whereas in governmental funds, an interest expenditure is reported when due. The following items resulted in less interest being reported in the Statement of Activities: Decrease in accrued interest payable Amortization of bond issuance costs Amortization of bond premiums Amortization of deferred charges Total	213,00 (22,27 30,67 (42,89	75) 71	178,499
Some expenses reported in the Statement of Activities, such as compensated absences, do not require the use of current financial resources and therefore are not reported as expenditures in governmental funds.			221,973
Change in net assets of governmental activities		\$	1,270,358
Change in het assets of governmental activities		Ψ	1,470,336

STATEMENT OF REVENUES, EXPENDITURES AND CHANGES IN FUND BALANCE - BUDGET AND ACTUAL (NON-GAAP BUDGETARY BASIS) GENERAL FUND

FOR THE FISCAL YEAR ENDED JUNE 30, 2012

	Budgeted	l Amounts		Variance with Final Budget Positive
	Original	Final	Actual	(Negative)
Revenues:	Original	1 11141	retuar	(reguire)
From local sources:				
Property taxes	\$ 22,319,421	\$ 22,661,000	\$ 22,667,117	\$ 6,117
Tuition	445,187	452,000	442,616	(9,384)
Earnings on investments	49,246	50,000	16,710	(33,290)
Extracurricular.	11,819	12,000	12,545	545
Rental income	132,965	135,000	56,011	(78,989)
Contract services	28,563	29,000	9,783	(19,217)
Other local revenues	250,418	254,250	253,487	(763)
Intergovernmental - state	16,947,631	17,207,000	17,255,897	48,897
Intergovernmental - federal	-	-	19,351	19,351
Total revenues	40,185,250	40,800,250	40,733,517	(66,733)
Expenditures:				
Current:				
Instruction:	10.261.002	10.422.041	10.000 50	222.25=
Regular	19,361,993	18,422,041	18,099,784	322,257
Special	3,163,529	2,928,650	2,579,726	348,924
Vocational	1,685,182	1,748,605	1,773,197	(24,592)
Adult/continuing	-	-	2,480	(2,480)
Other	65,054	168,397	143,936	24,461
Pupil	2,065,546	2,064,815	1,989,333	75,482
Instructional staff	2,427,113	2,163,677	2,196,035	(32,358)
Board of education	20,747	21,172	31,868	(10,696)
Administration	2,970,549	2,824,586	2,889,179	(64,593)
Fiscal	990,527	1,156,989	1,015,179	141,810
Business	36,064	28,093	26,810	1,283
Operations and maintenance	3,309,140	4,343,303	4,388,793	(45,490)
Pupil transportation	2,838,899	2,951,367	3,053,440	(102,073)
Central	227,097	419,890	415,853	4,037
Operation of non-instructional services:	221,071	417,070	413,033	4,037
Other non-instructional services.	11,334	17,496	14,922	2,574
Extracurricular activities	721.166	761,348	738,629	22,719
Facilities acquisition and construction	142,849	114,480	83,455	31,025
Total expenditures	40,036,789	40,134,909	39,442,619	692,290
Total experiences	40,030,789	40,134,909	39,442,019	092,290
Excess (deficiency) of revenues over (under)				
expenditures	148,461	665,341	1,290,898	625,557
Other financing sources ()				
Other financing sources (uses):			5.015	5.015
Refund of prior year's expenditures	-	- (50)	5,017	5,017
Refund of prior year's receipts	(1.50.07.5)	(50)	(45)	5
Transfers (out).	(162,076)	(158,906)	(158,882)	24
Advances in	-	- (40£063)	61,705	61,705
Advances (out)		(125,000)	(124,205)	795
Total other financing sources (uses)	(162,076)	(283,956)	(216,410)	67,546
Net change in fund balance	(13,615)	381,385	1,074,488	693,103
Fund balance at beginning of year	3,345,563	3,345,563	3,345,563	_
Prior year encumbrances appropriated	681,244	681,244	681,244	-
Fund balance at end of year	\$ 4,013,192	\$ 4,408,192	\$ 5,101,295	\$ 693,103
•				

STATEMENT OF FIDUCIARY NET ASSETS FIDUCIARY FUNDS JUNE 30, 2012

	Private-Purpose Trust			
	Scholarship		Agency	
Assets:				_
Equity in pooled cash				
and cash equivalents	\$	406,382	\$	186,852
Receivables:				
Accrued interest		441_		
Total assets		406,823	\$	186,852
Liabilities:				
Accounts payable		-	\$	2,971
Intergovernmental payable		-		3,396
Due to students		<u>-</u> _		180,485
Total liabilities		-	\$	186,852
Net assets:				
Held in trust for scholarships		406,823		
Total net assets	\$	406,823		

STATEMENT OF CHANGES IN FIDUCIARY NET ASSETS FIDUCIARY FUNDS FOR THE FISCAL YEAR ENDED JUNE 30, 2012

	Private-Purpose Trust	
	Scholarship	
Additions:		
Interest	\$	2,144
Total additions		2,144
Deductions:		
Scholarships awarded		25,403
Change in net assets		(23,259)
Net assets at beginning of year		430,082
Net assets at end of year	\$	406,823

NOTES TO THE BASIC FINANCIAL STATEMENTS FOR THE FISCAL YEAR ENDED JUNE 30, 2012

NOTE 1 - DESCRIPTION OF THE SCHOOL DISTRICT

The North Canton City School District (the "District") is organized under Article VI, Sections 2 and 3 of the Constitution of the State of Ohio. The District operates under a locally elected Board form of government consisting of five members elected at-large for staggered four-year terms. The District provides educational services as authorized by State statute and/or federal guidelines.

The District is the 76th largest in the State of Ohio (among 918 public and community school districts) in terms of enrollment. It is staffed by 246 non-certified employees and 336 certified teaching personnel, who provide services to 4,738 students and other community members. The Board controls the District's eight school buildings, a bus garage, a warehouse and an administration building.

NOTE 2 - SUMMARY OF SIGNIFICANT ACCOUNTING POLICIES

The basic financial statements of the District have been prepared in conformity with accounting principles generally accepted in the United States of America (GAAP) as applied to governmental units. The Governmental Accounting Standards Board (GASB) is the accepted standard-setting body for establishing governmental accounting and financial reporting principles. The District also applies Financial Accounting Standards Board (FASB) guidance issued on or before November 30, 1989, to its governmental activities provided it does not conflict with or contradict GASB pronouncements. The District's significant accounting policies are described below.

A. Reporting Entity

The reporting entity has been defined in accordance with GASB Statement No. 14, "<u>The Financial Reporting Entity</u>" as amended by GASB Statement No. 39, "<u>Determining Whether Certain Organizations Are Component Units</u>". The reporting entity is composed of the primary government and component units. The primary government consists of all funds, departments, boards and agencies that are not legally separate from the District. For the District, this includes general operations, food service and student related activities of the District.

Component units are legally separate organizations for which the District is financially accountable. The District is financially accountable for an organization if the District appoints a voting majority of the organization's Governing Board and (1) the District is able to significantly influence the programs or services performed or provided by the organization; or (2) the District is legally entitled to or can otherwise access the organization's resources; or (3) the District is legally obligated or has otherwise assumed the responsibility to finance the deficits of, or provide financial support to, the organization; or (4) the District is obligated for the debt of the organization. Component units may also include organizations that are fiscally dependent on the District in that the District approves the budget, the issuance of debt or the levying of taxes. Certain organizations are also included as component units if the nature and significance of the relationship between the primary government and the organization is such that exclusion by the primary government would render the primary governments financial statements incomplete or misleading. Based upon the application of these criteria, the District has no component units. The basic financial statements of the reporting entity include only those of the District (the primary government).

NOTES TO THE BASIC FINANCIAL STATEMENTS FOR THE FISCAL YEAR ENDED JUNE 30, 2012

NOTE 2 - SUMMARY OF SIGNIFICANT ACCOUNTING POLICIES - (Continued)

The following organizations are described due to their relationship to the District:

JOINTLY GOVERNED ORGANIZATIONS

Stark-Portage Area Computer Consortium (SPARCC)

The District is a member of SPARCC, a jointly governed organization which provides computer services to the school districts within the boundaries of Stark and Portage Counties. Each District's superintendent serves as a representative on the Board, which consists of 31 member districts; however, SPARCC is primarily governed by a five-member executive board, which is made up of two representatives from Stark County, two from Portage County, and a Treasurer. The Board meets monthly to address any current issues.

Stark County Tax Incentive Review Council (SCTIRC)

SCTIRC is a jointly governed organization, created as a regional council of governments pursuant to State statutes. SCTIRC has 24 members, consisting of three members appointed by the County Commissioners, four members appointed by municipal corporations, ten members appointed by township trustees, one member from the County Auditor's office and six members appointed by Boards of Education located within the enterprise zones of Stark County. The SCTIRC reviews and evaluates the performance of each Enterprise Zone Agreement. This body is advisory in nature and cannot directly impact an existing Enterprise Zone Agreement; however, the Council can make written recommendations to the legislative authority that approved the agreement. There is no cost associated with being a member of this Council. The continued existence of the SCTIRC is not dependent upon the District's continued participation and no measurable equity interest exists.

PUBLIC ENTITY RISK POOLS

Shared Risk Pool

Stark County School Council of Governments Health Benefit Plan

The Stark County School Council of Governments Health Benefit Plan (Council) is a shared risk pool created pursuant to State statute for the purpose of administering health care benefits. The Council is governed by an assembly which consists of one representative from each participating school district (usually the superintendent or designee). The assembly elects officers for one year terms to serve on the Board of Directors. The assembly exercises control over the operation of the Council. All Council revenues are generated from charges for services received from the participating school districts, based on the established premiums for the insurance plans. Each school district reserves the right to terminate the plan in whole or in part, at any time. If it is terminated, no further contributions will be made, but the benefits under the insurance contract shall be paid in accordance with the terms of the contract.

Insurance Purchasing Pool

Stark County Schools Council of Governments Workers' Compensation Group Rating Plan

The Stark County Schools Council of Governments Workers' Compensation Group Rating Plan has created a group insurance pool for the purpose of creating a group rating plan for workers' compensation. The governing body is comprised of the superintendents and the members who have been appointed by the respective governing body of each member.

NOTES TO THE BASIC FINANCIAL STATEMENTS FOR THE FISCAL YEAR ENDED JUNE 30, 2012

NOTE 2 - SUMMARY OF SIGNIFICANT ACCOUNTING POLICIES - (Continued)

The intent of the pool is to achieve a reduced rate for the District and the other group members. The injury claim history of all participating members is used to calculate a common rate for the group. An annual fee is paid to CompManagement, Inc. to administer the group and to manage any injury claims. Premium savings created by the group are prorated to each member entity annually based on its payroll percent of the group.

B. Fund Accounting

The District uses funds to maintain its financial records during the year. A fund is defined as a fiscal and accounting entity with a self balancing set of accounts. There are three categories of funds: governmental, proprietary and fiduciary.

GOVERNMENTAL FUNDS

Governmental funds are those through which most governmental functions typically are financed. Governmental fund reporting focuses on the sources, uses and balances of current financial resources. Expendable assets are assigned to the various governmental funds according to the purposes for which they may or must be used. Current liabilities are assigned to the fund from which they will be paid. The difference between governmental fund assets and liabilities is reported as fund balance. The following is the District's major governmental fund:

<u>General fund</u> -The general fund is used to account for and report all financial resources not accounted for and reported in another fund. The general fund balance is available for any purpose provided it is expended or transferred according to the general laws of Ohio.

Other governmental funds of the District are used to account for (a) financial resources that are restricted, committed, or assigned to expenditures for capital outlays including the acquisition or construction of capital facilities and other capital assets, (b) specific revenue sources that are restricted or committed to an expenditure for specified purposes other than debt service or capital projects and (c) financial resources that are restricted, committed, or assigned to expenditure for principal and interest.

PROPRIETARY FUNDS

Proprietary funds are used to account for the District's ongoing activities which are similar to those often found in the private sector. The District has no proprietary funds.

NOTES TO THE BASIC FINANCIAL STATEMENTS FOR THE FISCAL YEAR ENDED JUNE 30, 2012

NOTE 2 - SUMMARY OF SIGNIFICANT ACCOUNTING POLICIES - (Continued)

FIDUCIARY FUNDS

Fiduciary fund reporting focuses on net assets and changes in net assets. The fiduciary fund category is split into four classifications: pension trust funds, investment trust funds, private-purpose trust funds and agency funds. Trust funds are used to account for assets held by the District under a trust agreement for individuals, private organizations, or other governments and are therefore not available to support the District's own programs. The District's only trust fund is a private-purpose trust which accounts for a scholarship program for students. Agency funds are custodial in nature (assets equal liabilities) and do not involve measurement of results of operations. The District's agency fund primarily accounts for student activities.

C. Basis of Presentation and Measurement Focus

<u>Government-wide Financial Statements</u> - The Statement of Net Assets and the Statement of Activities display information about the District as a whole. These statements include the financial activities of the primary government, except for fiduciary funds.

The government-wide Statement of Activities presents a comparison between direct expenses and program revenues for each function or program of the governmental activities of the District. Direct expenses are those that are specifically associated with a service, program or department and therefore clearly identifiable to a particular function. Program revenues include amounts paid by the recipient of goods or services offered by the program and grants and contributions that are restricted to meeting the operational or capital requirements of a particular program. Revenues not classified as program revenues are presented as general revenues of the District.

The government-wide financial statements are prepared using the economic resources measurement focus. All assets and all liabilities associated with the operation of the District are included on the statement of net assets.

<u>Fund Financial Statements</u> - Fund financial statements report detailed information about the District. The focus of governmental fund financial statements is on major funds rather than reporting funds by type. Each major fund is presented in a separate column, and all nonmajor funds are aggregated into one column. Fiduciary funds are reported by fund type.

All governmental funds are accounted for using a flow of current financial resources measurement focus. With this measurement focus, only current assets and current liabilities generally are included on the balance sheet. The Statement of Revenues, Expenditures and Changes in Fund Balances reports on the sources (i.e., revenues and other financing sources) and uses (i.e., expenditures and other financing uses) of current financial resources. This approach differs from the manner in which the governmental activities of the government-wide financial statements are prepared. Governmental fund financial statements therefore include a reconciliation with brief explanations to better identify the relationship between the government-wide statements and the statements for governmental funds.

The private-purpose trust fund is reported using the economic resources measurement focus. Agency funds do not report a measurement focus as they do not report operations.

NOTES TO THE BASIC FINANCIAL STATEMENTS FOR THE FISCAL YEAR ENDED JUNE 30, 2012

NOTE 2 - SUMMARY OF SIGNIFICANT ACCOUNTING POLICIES - (Continued)

D. Basis of Accounting

Basis of accounting determines when transactions are recorded in the financial records and reported on the financial statements. Government-wide financial statements are prepared using the accrual basis of accounting. Governmental funds use the modified accrual basis of accounting. Fiduciary funds also use the accrual basis of accounting.

<u>Revenues - Exchange and Nonexchange Transactions</u> - Revenue resulting from exchange transactions, in which each party gives and receives essentially equal value are recorded on the accrual basis when the exchange takes place. On a modified accrual basis, revenue is recorded in the fiscal year in which the resources are measurable and become available. Available means that the resources will be collected within the current fiscal year or are expected to be collected soon enough thereafter to be used to pay liabilities of the current fiscal year. For the District, available means expected to be received within sixty days of fiscal year end.

Nonexchange transactions, in which the District receives value without directly giving equal value in return, include property taxes, grants, entitlements and donations. On an accrual basis, revenue from property taxes is recognized in the fiscal year for which the taxes are levied (See Note 6). Revenue from grants, entitlements and donations is recognized in the fiscal year in which all eligibility requirements have been satisfied. Eligibility requirements include timing requirements, which specify the year when the resources are required to be used or the fiscal year when use is first permitted, matching requirements, in which the District must provide local resources to be used for a specified purpose and expenditure requirements, in which the resources are provided to the District on a reimbursement basis. On a modified accrual basis, revenue from nonexchange transactions must also be available before it can be recognized.

Under the modified accrual basis, the following revenue sources are considered to be both measurable and available at fiscal year end: property taxes available as an advance, interest, tuition, grants, student fees and rentals.

<u>Unearned Revenue and Deferred Revenue</u> - Unearned revenue and deferred revenue arise when assets are recognized before revenue recognition criteria have been satisfied.

Property taxes for which there is an enforceable legal claim as of June 30, 2012, but which were levied to finance fiscal year 2013 operations, and other revenues received in advance of the fiscal year for which they are intended to finance, have been recorded as unearned revenue. Grants and entitlements received before the eligibility requirements are met and delinquent property taxes due at June 30, 2012 are recorded as deferred revenue.

On governmental fund financial statements, receivables that will not be collected within the available period have been reported as deferred revenue.

<u>Expenses/Expenditures</u> - On the accrual basis of accounting, expenses are recognized at the time they are incurred. The entitlement value of donated commodities received during the year is reported in the fund financial statements as an expenditure with a like amount reported as intergovernmental revenue.

NOTES TO THE BASIC FINANCIAL STATEMENTS FOR THE FISCAL YEAR ENDED JUNE 30, 2012

NOTE 2 - SUMMARY OF SIGNIFICANT ACCOUNTING POLICIES - (Continued)

The measurement focus of governmental fund accounting is on decreases in net financial resources (expenditures) rather than expenses. Expenditures are generally recognized in the accounting period in which the related fund liability is incurred, if measurable. Allocations of cost, such as depreciation and amortization, are not recognized in governmental funds.

E. Budgets

The budgetary process is prescribed by provisions of the Ohio Revised Code and entails the preparation of budgetary documents within an established timetable. The major documents prepared are the tax budget, the Certificate of Estimated Resources, and the appropriation resolution, all of which are prepared on the budgetary basis of accounting. The Certificate of Estimated Resources and the appropriations resolution are subject to amendment throughout the year with the legal restriction that appropriations cannot exceed estimated resources, as certified. All funds, other than agency funds, are legally required to be budgeted and appropriated. The legal level of budgetary control has been established at the first digit of the object level within each function for the general fund and at the fund level for all other funds. Any budgetary modifications at this level may only be made by resolution of the Board of Education.

Alternate Tax Budget:

On October 25, 2005, the Stark County Budget Commission voted to waive the requirement that school districts adopt a tax budget as required by Section 5705.28 of the Ohio Revised Code, by January 15 and the filing by January 20. The Budget Commission now requires an alternate tax budget be submitted by January 20 which no longer requires specific Board approval.

Estimated Resources:

By April 1, the Board of Education accepts, by formal resolution, the tax rates as determined by the Budget Commission and receives the Commission's Certificate of Estimated Resources, which states the projected revenue of each fund. Prior to June 30, the District must revise its budget so that total contemplated expenditures from any fund during the ensuing year will not exceed the amount stated in the certificate of estimated resources. The revised budget then serves as the basis for the appropriation measure. On or about July 1, the certificate is amended to include any unencumbered cash balances from the preceding year. The certificate may be further amended during the year if projected increases or decreases in revenue are identified by the District Treasurer. The amounts reported in the budgetary statement reflect the amounts from the Certificate of Estimated Resources that was in effect at the time the original and final appropriations were passed by the Board of Education.

Appropriations:

Upon receipt from the County Auditor of an Amended Certificate of Estimated Resources based on final assessed values and tax rates or a certificate saying no new certificate is necessary, the annual appropriation resolution is enacted by the Board of Education. Prior to the passage of the annual appropriation measure, the Board may pass a temporary appropriation measure to meet the ordinary expenses of the District. The appropriation resolution, at the first digit of the object level within each function for the general fund and at the fund level for all other funds, must be within the estimated resources as certified by the County Budget Commission and the total of expenditures may not exceed the appropriation totals at any level of control. Any revisions that alter the level of budgetary control must be approved by the Board of Education.

NOTES TO THE BASIC FINANCIAL STATEMENTS FOR THE FISCAL YEAR ENDED JUNE 30, 2012

NOTE 2 - SUMMARY OF SIGNIFICANT ACCOUNTING POLICIES - (Continued)

The Board may pass supplemental fund appropriations so long as the total appropriations by fund do not exceed the amounts set forth in the most recent Certificate of Estimated Resources. During the year, all supplemental appropriations were legally enacted.

The appropriation resolution is subject to amendment by the Board throughout the year with the restriction that appropriations may not exceed estimated revenues. The amounts reported as the original budget amounts reflect the first appropriation for that fund which covered the entire fiscal year, including amounts automatically carried over from prior year. The amounts reported as the final budgeted amounts represent the final appropriation amounts passed by the Board during the year.

Lapsing of Appropriations:

At the close of each fiscal year, the unencumbered balance of each appropriation reverts to the respective fund from which it was appropriated and becomes subject to future appropriation. Encumbered appropriations are carried forward to the succeeding fiscal year and are not reappropriated.

F. Cash and Investments

To improve cash management, cash received by the District is pooled in a central bank account. Monies for all funds are maintained in this pool. Individual fund integrity is maintained through the District's records. Each fund's interest in the pool is presented as "equity in pooled cash and cash equivalents" on the basic financial statements.

During fiscal year 2012, investments were limited to nonnegotiable certificates of deposit, repurchase agreements and State Treasury Asset Reserve of Ohio (STAR Ohio). Except for nonparticipating investment contracts, investments are reported at fair value, which is based on quoted market prices. Nonparticipating investment contracts, such as nonnegotiable certificates of deposit and repurchase agreements, are reported at cost.

STAR Ohio is an investment pool managed by the State Treasurer's Office which allows governments within the State to pool their funds for investment purposes. STAR Ohio is not registered with the SEC as an investment company, but does operate in a manner consistent with Rule 2a7 of the Investment Company Act of 1940. Investments in STAR Ohio are valued at STAR Ohio's shares price which is the price the investment could be sold for on June 30, 2012.

Under existing Ohio statutes all investment earnings are assigned to the general fund unless statutorily required to be credited to a specific fund. The Board of Education has, by resolution, specified the funds to receive an allocation of interest earnings. Interest revenue credited to the general fund during fiscal year 2012 amounted to \$16,513, which includes \$6,094 assigned from other District funds.

For presentation on the basic financial statements, investments of the cash management pool and investments with original maturities of three months or less at the time they are purchased by the District are considered to be cash equivalents. Investments with an initial maturity of more than three months are reported as investments.

An analysis of the District's investment account at fiscal year end is provided in Note 4.

NOTES TO THE BASIC FINANCIAL STATEMENTS FOR THE FISCAL YEAR ENDED JUNE 30, 2012

NOTE 2 - SUMMARY OF SIGNIFICANT ACCOUNTING POLICIES - (Continued)

G. Inventory

On government-wide and fund financial statements, purchased inventories are presented at the lower of cost or market and donated commodities are presented at their entitlement value. Inventories are recorded on a first-in, first-out basis and are expensed when used. Inventories are accounted for using the consumption method which means that the costs of inventory items are recorded as an expenditure in the governmental funds when consumed.

On the fund financial statements, reported material and supplies inventory is equally offset by nonspendable fund balance in the governmental funds which indicates that it does not constitute available spendable resources even though it is a component of net current assets.

Inventory consists of expendable supplies held for consumption, donated food, purchased food and non-food supplies.

H. Capital Assets

General capital assets are those assets specifically related to governmental activities. These assets result from expenditures in the governmental funds. These assets are reported in the governmental activities column of the government-wide Statement of Net Assets, but are not reported in the fund financial statements.

All capital assets are capitalized at cost (or estimated historical cost) and updated for additions and retirements during the year. Donated capital assets are recorded at their fair market values as of the date received. The District's capitalization threshold is \$5,000 for general capital assets. The District does not possess any infrastructure. Improvements are capitalized; the costs of normal maintenance and repairs that do not add to the value of the asset or materially extend an asset's life are not capitalized.

All reported capital assets except land are depreciated. Improvements are depreciated over the remaining useful lives of the related capital assets. Depreciation is computed using the straight-line method over the following useful lives:

-	Governmental
	Activities
<u>Description</u>	Estimated Lives
Land improvements	20 years
Buildings and improvements	20 - 50 years
Furniture and equipment	5 - 30 years
Vehicles	8 years

I. Unamortized Bond Issuance Cost/Bond Premium and Discount/Accounting Gain or Loss

On government-wide financial statements, issuance costs are deferred and amortized over the term of the bonds using the straight-line method. Unamortized bond issuance costs are recorded as a separate line item on the Statement of Net Assets.

NOTES TO THE BASIC FINANCIAL STATEMENTS FOR THE FISCAL YEAR ENDED JUNE 30, 2012

NOTE 2 - SUMMARY OF SIGNIFICANT ACCOUNTING POLICIES - (Continued)

Bond premiums are deferred and amortized over the term of the bonds using the straight-line method, which approximates the effective interest method. Bond premiums are presented as an addition to the face amount of the bonds.

For bond refundings resulting in the defeasance of debt reported in the government-wide financial statements, the difference between the reacquisition price and the net carrying amount of the old debt is deferred and amortized as a component of interest expense. This accounting gain or loss is amortized over the remaining life of the old debt or the life of the new debt, whichever is shorter and is presented as an addition to or reduction of the face amount of the new debt.

On the governmental fund financial statements, bond issuance costs and bond premiums are recognized in the current period. A reconciliation between the bonds face value and the amount reported on the Statement of Net Assets is presented in Note 10.A.

J. Interfund Balances

On fund financial statements, receivables and payables resulting from short-term interfund loans are classified as "interfund loans receivables/payables". These amounts are eliminated in the governmental activities column on the Statement of Net Assets.

K. Compensated Absences

The District reports compensated absences in accordance with the provisions of GASB No. 16, "Accounting for Compensated Absences". Vacation benefits are accrued as a liability as the benefits are earned if the employee's rights to receive compensation are attributable to services already rendered and it is probable that the District will compensate the employees for the benefits through paid time off or some other means. Sick leave benefits are accrued as a liability using the "vesting method". A liability for sick leave is based on the sick leave accumulated at the Balance Sheet date by those employees who are currently eligible to receive termination (severance) payments, as well as those employees expected to become eligible in the future. For purposes of establishing a liability for this future severance eligibility, all employees with fifteen (15) years of service at any age were included.

The entire compensated absence liability is reported on the government-wide financial statements.

For governmental fund financial statements, compensated absences are recognized as liabilities and expenditures as payments come due each period upon the occurrence of employee resignations and retirements.

L. Accrued Liabilities and Long-Term Obligations

All payables, accrued liabilities and long-term obligations are reported in the government-wide financial statements.

In general, governmental fund payables and accrued liabilities that, once incurred, are paid in a timely manner and in full from current financial resources are reported as obligations of the funds. However, claims and judgments and compensated absences that will be paid from governmental funds are reported as a liability in the fund financial statements only to the extent that they are due for payment during the current year. Bonds and loans are recognized on the fund financial statements when due.

NOTES TO THE BASIC FINANCIAL STATEMENTS FOR THE FISCAL YEAR ENDED JUNE 30, 2012

NOTE 2 - SUMMARY OF SIGNIFICANT ACCOUNTING POLICIES - (Continued)

M. Fund Balance

Fund balance is divided into five classifications based primarily on the extent to which the District is bound to observe constraints imposed upon the use of the resources in the governmental funds. The classifications are as follows:

<u>Nonspendable</u> - The nonspendable fund balance classification includes amounts that cannot be spent because they are not in spendable form or legally required to be maintained intact. The "not in spendable form" criterion includes items that are not expected to be converted to cash. It also includes the long-term amount of loans receivable.

<u>Restricted</u> - Fund balance is reported as restricted when constraints are placed on the use of resources that are either externally imposed by creditors (such as through debt covenants), grantors, contributors, or laws or regulations of other governments, or imposed by law through constitutional provisions or enabling legislation.

<u>Committed</u> - The committed fund balance classification includes amounts that can be used only for the specific purposes imposed by a formal action (resolution) of the District Board of Education (the highest level of decision making authority). Those committed amounts cannot be used for any other purpose unless the District Board of Education removes or changes the specified use by taking the same type of action (resolution) it employed to previously commit those amounts. Committed fund balance also incorporates contractual obligations to the extent that existing resources in the fund have been specifically committed for use in satisfying those contractual requirements.

<u>Assigned</u> - Amounts in the assigned fund balance classification are intended to be used by the District for specific purposes but do not meet the criteria to be classified as restricted nor committed. In governmental funds other than the general fund, assigned fund balance represents the remaining amount that is not restricted or committed. In the general fund, assigned amounts represent intended uses established by policies of the District Board of Education, which includes giving the Treasurer the authority to constrain monies for intended purposes.

<u>Unassigned</u> - Unassigned fund balance is the residual classification for the general fund and includes all spendable amounts not contained in the other classifications. In other governmental funds, the unassigned classification is only used to report a deficit fund balance resulting from overspending for specific purposes for which amounts had been restricted, committed, or assigned.

The District applies restricted resources first when expenditures are incurred for purposes for which restricted and unrestricted (committed, assigned, and unassigned) fund balance is available. Similarly, within unrestricted fund balance, committed amounts are reduced first followed by assigned, and then unassigned amounts when expenditures are incurred for purposes for which amounts in any of the unrestricted fund balance classifications could be used.

NOTES TO THE BASIC FINANCIAL STATEMENTS FOR THE FISCAL YEAR ENDED JUNE 30, 2012

NOTE 2 - SUMMARY OF SIGNIFICANT ACCOUNTING POLICIES - (Continued)

N. Net Assets

Net assets represent the difference between assets and liabilities. Net assets invested in capital assets, net of related debt consist of capital assets, net of accumulated depreciation, reduced by the outstanding balances of any borrowings used for the acquisition, construction or improvement of those assets. Net assets are reported as restricted when there are limitations imposed on their use either through the enabling legislation or through external restrictions imposed by creditors, grantors or laws or regulations of other governments. The restriction for other purposes consist of monies restricted by State statute for school bus purchases (See Note 17).

The District applies restricted resources first when an expense is incurred for purposes for which both restricted and unrestricted net assets are available.

O. Estimates

The preparation of the basic financial statements in conformity with GAAP requires management to make estimates and assumptions that affect the amounts reported in the basic financial statements and accompanying notes. Actual results may differ from those estimates.

P. Restricted Assets

Assets are reported as restricted assets when limitations on their use change the normal understanding of the availability of the asset. Such constraints are either imposed by creditors, contributors, grantors, or laws of other governments or imposed by enabling legislation. Restricted assets include the amount required to be set-aside for school bus purchases. See Note 17 for additional information regarding set-asides.

Q. Interfund Activity

Exchange transactions between funds are reported as revenues in the seller funds and as expenditures/expenses in the purchaser funds. Flows of cash or goods from one fund to another without a requirement for repayment are reported as interfund transfers. Interfund transfers are reported as other financing sources/uses in governmental funds. Repayments from funds responsible for particular expenditures/expenses to the funds that initially paid for them are not presented on the basic financial statements.

Interfund activity between governmental funds is eliminated in the Statement of Activities.

R. Nonpublic Schools

Within the District boundaries, St. Paul School is operated through the Youngstown Catholic Diocese. Current State legislation provides funding to this parochial school. The monies are received and disbursed on behalf of the parochial school by the Treasurer of the District, as directed by the parochial school. The activity of these State monies by the District is reflected in a nonmajor governmental fund for financial reporting purposes.

NOTES TO THE BASIC FINANCIAL STATEMENTS FOR THE FISCAL YEAR ENDED JUNE 30, 2012

NOTE 2 - SUMMARY OF SIGNIFICANT ACCOUNTING POLICIES - (Continued)

S. Extraordinary and Special Items

Extraordinary items are transactions or events that are both unusual in nature and infrequent in occurrence. Special items are transactions or events that are within the control of the Board of Education and that are either unusual in nature or infrequent in occurrence. Neither type of transaction occurred during fiscal year 2012.

NOTE 3 - ACCOUNTABILITY AND COMPLIANCE

A. Change in Accounting Principles

For fiscal year 2012, the District has implemented GASB Statement No. 57, "OPEB Measurements by Agent Employers and Agent Multiple-Employer Plans", and GASB Statement No. 64, "Derivative Instruments: Application of Hedge Accounting Termination Provisions - an Amendment of GASB Statement No. 53".

GASB Statement No. 57 addresses issues related to the use of the alternative measurement method and the frequency and timing of measurements by employers that participate in agent multiple-employer other postemployment benefit (OPEB) plans. The implementation of GASB Statement No. 57 did not have an effect on the financial statements of the District.

GASB Statement No. 64 clarifies the circumstances in which a hedge accounting should continue when a swap counterparty, or a swap counterparty's credit support provider, is replaced. The implementation of GASB Statement No. 64 did not have an effect on the financial statements of the District.

B. Fund Reclassifications

Fund reclassifications are required in order to report funds in accordance with Auditor of State (AOS) Bulletin 2011-004. These fund reclassifications had the following effect on the District's governmental fund balances as previously reported:

	General		Nonmajor Governmental		Total Governmental	
Fund balance as previously reported	\$	2,245,179	\$	2,356,753	\$	4,601,932
Fund reclassifications:						
Uniform school supplies fund		90,705		(90,705)		-
Adult education fund		(1,964)		1,964		_
Total fund reclassifications		88,741	_	(88,741)		
Restated fund balance at July 1, 2011	\$	2,333,920	\$	2,268,012	\$	4,601,932

The fund reclassifications did not have an effect on net assets as previously reported.

NOTES TO THE BASIC FINANCIAL STATEMENTS FOR THE FISCAL YEAR ENDED JUNE 30, 2012

NOTE 3 - ACCOUNTABILITY AND COMPLIANCE - (Continued)

C. Deficit Fund Balances

Fund balances at June 30, 2012 included the following individual fund deficits:

Nonmajor funds	<u>Deficit</u>
IDEA Part B	\$ 74,642
Title II-D	7
Title I	36,914
IDEA Part B Preschool	3,853
Improving Teacher Quality	26,825

The general fund is liable for any deficits in these funds and provides transfers when cash is required, not when accruals occur. The deficit fund balances resulted from adjustments for accrued liabilities and reporting short-term interfund loans as a fund liability rather than as an other financing source.

NOTE 4 - DEPOSITS AND INVESTMENTS

State statutes classify monies held by the District into three categories.

Active deposits are public deposits necessary to meet current demands on the treasury. Such monies must be maintained either as cash in the District treasury, in commercial accounts payable or withdrawable on demand, including negotiable order of withdrawal (NOW) accounts, or in money market deposit accounts.

Inactive deposits are public deposits that the Board of Education has identified as not required for use within the current five year period of designation of depositories. Inactive deposits must either be evidenced by certificates of deposit maturing not later than the end of the current period of designation of depositories, or by savings or deposit accounts including, but not limited to, passbook accounts.

Interim deposits are deposits of interim monies. Interim monies are those monies which are not needed for immediate use, but which will be needed before the end of the current period of designation of depositories. Interim deposits must be evidenced by time certificates of deposit maturing not more than one year from the date of deposit or by savings or deposit accounts including passbook accounts.

Interim monies may be deposited or invested in the following securities:

- 1. United States Treasury Notes, Bills, Bonds, or any other obligation or security issued by the United States Treasury or any other obligation guaranteed as to principal and interest by the United States;
- 2. Bonds, notes, debentures, or any other obligations or securities issued by any federal government agency or instrumentality, including, but not limited to, the Federal National Mortgage Association, Federal Home Loan Bank, Federal Farm Credit Bank, Federal Home Loan Mortgage Corporation, Government National Mortgage Association and Student Loan Marketing Association. All federal agency securities shall be direct issuances of federal government agencies or instrumentalities;

NOTES TO THE BASIC FINANCIAL STATEMENTS FOR THE FISCAL YEAR ENDED JUNE 30, 2012

NOTE 4 - DEPOSITS AND INVESTMENTS - (Continued)

- 3. Written repurchase agreements in the securities listed above provided that the market value of the securities subject to the repurchase agreement must exceed the principal value of the agreement by at least two percent and be marked to market daily and that the term of the agreement must not exceed thirty days;
- 4. Bonds and other obligations of the State of Ohio;
- 5. No-load money market mutual funds consisting exclusively of obligations described in items (1) and (2) above and repurchase agreements secured by such obligations, provided that investments in securities described in this division are made only through eligible institutions;
- 6. The State Treasurer's investment pool the State Treasury Asset Reserve of Ohio (STAR Ohio);
- 7. Certain banker's acceptance and commercial paper notes for a period not to exceed one hundred eighty days from the purchase date in an amount not to exceed twenty-five percent of the interim monies available for investment at any one time; and,
- 8. Under limited circumstances, corporate debt interests rated in either of the two highest classifications by at least two nationally recognized rating agencies.

Protection of the District's deposits is provided by the Federal Deposit Insurance Corporation (FDIC), by eligible securities pledged by the financial institution as security for repayment, by surety company bonds deposited with the Treasurer by the financial institution or by a single collateral pool established by the financial institution to secure the repayment of all public monies deposited with the institution.

Investments in stripped principal or interest obligations, reverse repurchase agreements and derivatives are prohibited. The issuance of taxable notes for the purpose of arbitrage, the use of leverage and short selling are also prohibited. An investment must mature within five years from the date of purchase unless matched to a specific obligation or debt of the District, and must be purchased with the expectation that it will be held to maturity. Investments may only be made through specified dealers and institutions. Payment for investments may be made only upon delivery of the securities representing the investments to the Treasurer or, if the securities are not represented by a certificate, upon receipt of confirmation of transfer from the custodian.

A. Deposits with Financial Institutions

At June 30, 2012, the carrying amount of all District deposits was \$6,484,687, based on the criteria described in GASB Statement No. 40, "Deposits and Investment Risk Disclosures", as of June 30, 2012, \$2,452,631 of the District's bank balance of \$6,622,243 was exposed to custodial risk as discussed below, while \$4,169,612 was covered by the FDIC.

Custodial credit risk is the risk that, in the event of bank failure, the District's deposits may not be returned. All deposits are collateralized with eligible securities in amounts equal to at least 105% of the carrying value of the deposits. Such collateral, as permitted by the Ohio Revised Code, is held in single financial institution collateral pools at Federal Reserve Banks, or at member banks of the federal reserve system, in the name of the respective depository bank and pledged as a pool of collateral against all of the public deposits it holds or as specific collateral held at the Federal Reserve Bank in the name of the District.

NOTES TO THE BASIC FINANCIAL STATEMENTS FOR THE FISCAL YEAR ENDED JUNE 30, 2012

NOTE 4 - DEPOSITS AND INVESTMENTS - (Continued)

The District has no deposit policy for custodial credit risk beyond the requirements of State statute. Although the securities were held by the pledging institutions' trust department and all statutory requirements for the deposit of money had been followed, noncompliance with federal requirements could potentially subject the District to a successful claim by the FDIC.

B. Investments

As of June 30, 2012, the District had the following investments and maturities:

		Investment
		Maturities
		6 months or
<u>Investment type</u>	Fair Value	less
STAR Ohio	\$ 11,222	\$ 11,222
Repurchase agreement	2,220,000	2,220,000
Total	\$ 2,231,222	\$ 2,231,222

Interest Rate Risk: As a means of limiting its exposure to fair value losses arising from rising interest rates and according to State law, the District's investment policy limits investment portfolio maturities to five years or less.

Credit Risk: The federal agency securities that underlie the repurchase agreement were rated AA+ and Aaa by Standard & Poor's and Moody's Investor Services, respectively. Standard & Poor's has assigned STAR Ohio an AAAm money market rating. STAR Ohio must maintain the highest letter or numerical rating provided by at least one nationally recognized standard service. The District's investment policy does not specifically address credit risk beyond the adherence to all relevant sections of the Ohio Revised Code.

Custodial Credit Risk: For an investment, custodial credit risk is the risk that, in the event of the failure of the counterparty, the District will not be able to recover the value of its investments or collateral securities that are in the possession of an outside party. Of the District's investment in repurchase agreements, the entire balance is collateralized by underlying securities that are held by the investment's counterparty, not in the name of the District. Ohio law requires that market value of securities subject to repurchase agreements must exceed the principal value of securities subject to a repurchase agreement by 2%. The District has no investment policy dealing with investment custodial risk beyond the requirement in State statute that prohibits payment for investments prior to the delivery of the securities representing such investments to the Treasurer or qualified trustee.

NOTES TO THE BASIC FINANCIAL STATEMENTS FOR THE FISCAL YEAR ENDED JUNE 30, 2012

NOTE 4 - DEPOSITS AND INVESTMENTS - (Continued)

Concentration of Credit Risk: The District places no limit on the amount that may be invested in any one issuer. The following table includes the percentage of each investment type held by the District at June 30, 2012:

<u>Investment type</u>	Fair Value	% of Total		
STAR Ohio	\$ 11,222	0.50		
Repurchase agreement	2,220,000	99.50		
Total	\$ 2,231,222	100.00		

C. Reconciliation of Cash and Investments to the Financial Statements

The following is a reconciliation of cash and investments as reported in the note above to cash and investments as reported on the financial statements as of June 30, 2012:

Cash and investments per note	
Carrying amount of deposits	\$ 6,484,687
Investments	 2,231,222
Total	\$ 8,715,909
Cash and investments per financial statements	
Governmental activities	\$ 8,122,675
Private-purpose trust funds	406,382
Agency funds	 186,852
Total	\$ 8,715,909

NOTE 5 - INTERFUND TRANSACTIONS

A. Interfund transfers for the year ended June 30, 2012, consisted of the following, as reported on the fund statements:

	<u>Amount</u>
<u>Transfers from general fund to</u> :	
Nonmajor governmental fund	\$ 158,882

Transfers are used to move revenues from the fund that statute or budget required to collect them to the fund that statute or budget requires to expend them and to use unrestricted revenues collected in the general fund to finance various programs accounted for in other funds in accordance with budgetary authorizations. The transfer to the debt service fund (a nonmajor governmental fund) is to provide resources for the repayment of long-term debt principal and interest.

NOTES TO THE BASIC FINANCIAL STATEMENTS FOR THE FISCAL YEAR ENDED JUNE 30, 2012

NOTE 5 - INTERFUND TRANSACTIONS - (Continued)

B. Interfund loans receivable/payable consisted of the following at June 30, 2012, as reported on the fund statement:

Receivable Fund	Payable Fund	 Amount
General fund	Nonmajor governmental funds	\$ 62,500

The primary purpose of the interfund balances is to cover costs in specific funds where revenues were not received by June 30. These interfund balances will be repaid once the anticipated revenues are received.

Interfund balances between governmental funds are eliminated on the government-wide statement of net assets.

NOTE 6 - PROPERTY TAXES

Property taxes are levied and assessed on a calendar year basis while the District fiscal year runs from July through June. First half tax collections are received by the District in the second half of the fiscal year. Second half tax distributions occur in the first half of the following fiscal year.

Property taxes include amounts levied against all real property, public utility property, and certain tangible personal (used in business) property located in the District. Real property tax revenues received in calendar year 2012 represent the collection of calendar year 2011 taxes. Real property taxes received in calendar year 2012 were levied after April 1, 2011, on the assessed values as of January 1, 2011, the lien date. Assessed values for real property taxes are established by State statute at 35 percent of appraised market value. Real property taxes are payable annually or semiannually. If paid annually, payment is due December 31; if paid semiannually, the first payment is due December 31, with the remainder payable by June 20. Under certain circumstances, State statute permits alternate payment dates to be established. Public utility property tax revenues received in calendar year 2012 represent the collection of calendar year 2011 taxes. Public utility real and tangible personal property taxes received in calendar year 2012 became a lien on December 31, 2010, were levied after April 1, 2011, and are collected with real property taxes. Public utility real property is assessed at 35 percent of true value; public utility tangible personal property is currently assessed at varying percentages of true value.

Tangible personal property tax revenues received in the District's fiscal year ended June 30, 2012 (other than public utility property) generally represent the collection of calendar year 2011 taxes levied against local and inter-exchange telephone companies. Tangible personal property taxes received from telephone companies in calendar year 2011 were levied after October 1, 2010 on the value as of December 31, 2010. Amounts paid by multi-county taxpayers were due September 20, 2011. Single county taxpayers could pay annually or semiannually. If paid semiannually, the first payment was due April 30, 2011, with the remainder payable by September 20, 2011.

NOTES TO THE BASIC FINANCIAL STATEMENTS FOR THE FISCAL YEAR ENDED JUNE 30, 2012

NOTE 6 - PROPERTY TAXES - (Continued)

The District receives property taxes from Stark County. The County Auditor periodically advances to the District its portion of the taxes collected. Second-half real property tax payments collected by the County by June 30, 2012, are available to finance fiscal year 2012 operations. The amount available as an advance at June 30, 2012 was \$1,499,633 in the general fund and \$88,639 in the debt service fund (a nonmajor governmental fund). This amount is recorded as revenue. The amount available for advance at June 30, 2011 was \$3,180,855 in the general fund and \$186,746 in the debt service fund (a nonmajor governmental fund). The amount of second-half real property taxes available for advance at fiscal year-end can vary based on the date the tax bills are sent.

Accrued property taxes receivable includes real property, public utility property and delinquent tangible personal property taxes which are measurable as of June 30, 2012 and for which there is an enforceable legal claim. Although total property tax collections for the next fiscal year are measurable, only the amount of real property taxes available as an advance at June 30 was levied to finance current fiscal year operations and is reported as revenue at fiscal year end. The portion of the receivable not levied to finance current fiscal year operations is offset by a credit to unearned revenue.

On the accrual basis of accounting, collectible delinquent property taxes have been recorded as a receivable and revenue, while on a modified accrual basis of accounting the revenue has been deferred.

The assessed values upon which the fiscal year 2012 taxes were collected are:

	2011 Second		2012 First		
		Half Collections		Half Collec	tions
		Amount	Percent	Amount	Percent
Agricultural/residential					
and other real estate	\$	655,964,940	98.34	\$ 654,915,310	98.39
Public utility personal		10,254,420	1.54	10,736,440	1.61
Tangible personal property		794,480	0.12		
Total	\$	667,013,840	100.00	\$ 665,651,750	100.00
Tax rate per \$1,000 of assessed valuation for:					
Operating		\$69.30		\$69.30	
Debt service		3.00		3.00	

NOTES TO THE BASIC FINANCIAL STATEMENTS FOR THE FISCAL YEAR ENDED JUNE 30, 2012

NOTE 7 - RECEIVABLES

Receivables at June 30, 2012 consisted of taxes, accounts (billings for user charged services and student fees), accrued interest and intergovernmental grants and entitlements. All receivables are considered collectible in full due to the ability to foreclose for the nonpayment of taxes, the stable condition of State programs and the current year guarantee of federal funds. A summary of the principal items of receivables reported on the Statement of Net Assets follows:

Governmental activities:

Taxes	\$ 24,533,698
Accounts	6,729
Intergovernmental	60,072
Accrued interest	5,588
Total	\$ 24,606,087

Receivables have been disaggregated on the face of the basic financial statements. All receivables are expected to be collected within the subsequent year.

NOTE 8 - CAPITAL ASSETS

Capital asset activity for the fiscal year ended June 30, 2012 was as follows:

	Balance			Balance
	06/30/11	Additions	Deductions	06/30/12
Governmental activities:				
Capital assets, not being depreciated:				
Land	\$ 1,785,562	\$ -	\$	\$ 1,785,562
Total capital assets, not being depreciated	1,785,562			1,785,562
Capital assets, being depreciated:				
Land improvements	2,872,441	1,105,000	-	3,977,441
Buildings and improvements	37,270,439	-	-	37,270,439
Furniture and equipment	3,423,148	853,837	(889,741)	3,387,244
Vehicles	2,694,806	212,222	(491,339)	2,415,689
Total capital assets, being depreciated	46,260,834	2,171,059	(1,381,080)	47,050,813
Less: accumulated depreciation:				
Land improvements	(1,853,761)	(138,549)	-	(1,992,310)
Buildings and improvements	(19,400,108)	(702,824)	-	(20,102,932)
Furniture and equipment	(2,744,159)	(155,978)	622,818	(2,277,319)
Vehicles	(2,306,467)	(102,984)	474,970	(1,934,481)
Total accumulated depreciation	(26,304,495)	(1,100,335)	1,097,788	(26,307,042)
Governmental activities capital assets, net	\$ 21,741,901	\$ 1,070,724	\$ (283,292)	\$ 22,529,333

NOTES TO THE BASIC FINANCIAL STATEMENTS FOR THE FISCAL YEAR ENDED JUNE 30, 2012

NOTE 8 - CAPITAL ASSETS - (Continued)

Depreciation expense was charged to governmental functions as follows:

<u>Instruction</u> :	
Regular	\$ 419,740
Special	48,495
Vocational	30,820
Adult/continuing	281
Other	2,108
Support services:	
Pupil	39,850
Instructional staff	48,748
Board of Education	492
Administration	58,440
Fiscal	16,516
Business	12,110
Operations and maintenance	169,774
Pupil transporation	126,629
Central	7,280
Operation of noninstructional services:	
Other non-instructional services	6,559
Food service operations	33,172
Extracurricular	 79,321
Total depreciation expense	\$ 1,100,335

NOTE 9 - CAPITALIZED LEASE - LESSEE DISCLOSURE

During the current fiscal year, the District entered into a capitalized lease for copier equipment. This lease agreement meets the criteria of capital lease as defined by FASB Statement No. 13, "Accounting for Leases", which defines a capital lease generally as one which transfers benefits and risks of ownership to the lessee. Capital lease payments have been reclassified and are reflected as debt service expenditures in the financial statements for the governmental funds. These expenditures are reported as function expenditures on the budgetary statements.

Capital leases consisting of equipment have been capitalized in the amount of \$768,121. This amount represents the present value of the minimum lease payments at the time of acquisition. Accumulated depreciation as of June 30, 2012 for copiers was \$76,812 leaving a current book value of \$691,309. A corresponding liability is recorded in the government-wide financial statements. Principal payments in fiscal year 2012 totaled \$131,863 paid by the general fund. In addition to the amount of principal retired, the District also traded in a lease with a principal balance of \$259,315.

NOTES TO THE BASIC FINANCIAL STATEMENTS FOR THE FISCAL YEAR ENDED JUNE 30, 2012

NOTE 9 - CAPITALIZED LEASE - LESSEE DISCLOSURE - (Continued)

The following is a schedule of the future long-term minimum lease payments required under the capital lease and the present value of the future minimum lease payments as of June 30, 2012:

Fiscal Year Ending June 30,		Amount
2013	\$	172,589
2014		172,589
2015		172,589
2016		172,589
2017	_	14,383
Total minimum lease payments		704,739
Less: amount representing interest	_	(68,481)
Total	\$	636,258

NOTE 10 - LONG-TERM OBLIGATIONS

A. During the fiscal year 2012, the following changes occurred in governmental activities long-term obligations:

											Amount
			Interest		Balance					Balance	Due in
	<u>Issued</u>	Due	Rate	_	06/30/11	-	Increase	_	Decrease	06/30/12	One Year
General obligation refunding bonds	2009	2019	2.0-4.0%	\$	12.945.000	\$	_	\$	(1,280,000)	11.665.000	\$ 1,315,000
Energy conservation loan		2021	3.96%	Ψ	1,290,000	Ψ	_	Ψ	(110,000)	1,180,000	115,000
	2000	2021	3.7070		· · · · · ·				` ' '	* *	,
Capital lease obligations					259,315		768,121		(391,178)	636,258	144,047
Compensated absences					3,123,802		382,339		(183,702)	3,322,439	606,731
Retirement incentive payab	le			_	25,000			_	(25,000)		
Total				\$	17,643,117	\$	1,150,460	\$	(1,989,880)	16,803,697	\$ 2,180,778
Add: Unamortized premium	1									227,484	
Less: Deferred charges on re	efunding	S								(318,149)	
Total on Statement of Net A	ssets									\$ 16,713,032	

Compensated absences will be paid from the fund from which the employee is paid, primarily the general fund and food service fund (a nonmajor governmental fund).

Capital lease obligations will be paid from the general fund. See Note 9 for details.

NOTES TO THE BASIC FINANCIAL STATEMENTS FOR THE FISCAL YEAR ENDED JUNE 30, 2012

NOTE 10 - LONG-TERM OBLIGATIONS - (Continued)

B. On November 12, 2009, the District issued general obligation bonds (Series 2009 refunding bonds) to refund \$13,440,000 of the Series 1998 current interest general obligation bonds.

The refunding issue is comprised of current interest bonds, par value \$13,435,000. The interest rates on the current interest bonds range from 2.0% to 4.0%.

These bonds are general obligations of the District for which the full faith and credit of the District is pledged for repayment. Accordingly, such unmatured obligations of the District are accounted for on the statement of net assets. Payments of principal and interest relating to this bond are recorded as an expenditure in the debt service fund.

Interest payments on the current interest bonds are due on December 1 of each year. The final maturity stated on this issue is December 1, 2019.

The following is a schedule of activity for fiscal year 2012 on the Series 2009 refunding bonds:

	Balance 6/30/11	Additions	Reductions	Balance	
Current interest bonds	\$ 12,945,000	<u>\$ -</u>	\$ (1,280,000)	\$ 11,665,000	

The reacquisition price exceeded the net carrying amount of the old debt by \$428,966. This amount is being netted against the new debt and amortized over the remaining life of the refunded debt, which is equal to the life of the new debt issued.

The following is a summary of the future debt service requirements to maturity for the Series 2009 refunding bonds:

Fiscal Year	Series	2009 refunding bonds			
Ending June 30,	<u>Principal</u>	Interest	Total		
2013	\$ 1,315,000	\$ 395,875	\$ 1,710,875		
2014	1,320,000	369,575	1,689,575		
2015	1,345,000	336,575	1,681,575		
2016	1,430,000	299,575	1,729,575		
2017	1,485,000	342,375	1,827,375		
2018 - 2020	4,770,000	373,800	5,143,800		
Total	\$ 11,665,000	\$ 2,117,775	\$13,782,775		

NOTES TO THE BASIC FINANCIAL STATEMENTS FOR THE FISCAL YEAR ENDED JUNE 30, 2012

NOTE 10 - LONG-TERM OBLIGATIONS - (Continued)

C. On September 21, 2005, the District issued an energy conservation loan for the purpose of upgrading buildings owned by the District to reduce energy consumption. The loan was issued at 3.96% for 15 years with semi-annual payments due in June and December. The loan will be retired from the debt service fund.

The following is a summary of the future annual debt service requirements to maturity for the energy conservation loan:

Fiscal Year		Ene	rgy	Loan			
Ending June 30,	_	Principal		rincipal Interest		Total	
2013	\$	115,000	\$	44,451	\$	159,451	
2014		115,000		39,897		154,897	
2015		120,000		35,244		155,244	
2016		125,000		30,393		155,393	
2017		130,000		25,344		155,344	
2018 - 2021		575,000		46,827		621,827	
Total	\$	1,180,000	\$	222,156	\$	1,402,156	

D. Legal Debt Margin

The Ohio Revised Code provides that voted net general obligation debt of the District shall never exceed 9% of the total assessed valuation of the District. The code further provides that unvoted indebtedness shall not exceed 1/10 of 1% of the property valuation of the District. The code additionally states that unvoted indebtedness related to energy conservation debt shall not exceed 9/10 of 1% of the property valuation of the District. The assessed valuation used in determining the District's legal debt margin has been modified by House Bill 530 which became effective March 30, 2006. In accordance with House Bill 530, the assessed valuation used in the District's legal debt margin calculation excluded tangible personal property used in business, telephone or telegraph property, interexchange telecommunications company property, and personal property owned or leased by a railroad company and used in railroad operations. The effects of these debt limitations at June 30, 2012, are a voted debt margin of \$49,978,068 (including available funds of \$1,734,410), an unvoted debt margin of \$665,652, and an energy conservation debt margin of \$4,810,866.

NOTES TO THE BASIC FINANCIAL STATEMENTS FOR THE FISCAL YEAR ENDED JUNE 30, 2012

NOTE 11 - OTHER EMPLOYEE BENEFITS

A. Compensated Absences

The criteria for determining vacation and sick leave components are derived from negotiated agreements and State laws. Classified employees earn ten to thirty days of vacation per fiscal year, depending upon the length of service. Accumulated, unused vacation time is paid to classified employees and administrators upon termination of employment. Teachers do not earn vacation time. Teachers, administrators and classified employees earn sick leave at the rate of one and one-fourth days per month. Sick leave may be accumulated up to a maximum of 324 days for classified personnel and 320 for certificated personnel. Upon completion of ten or more years of service with the district and retirement from the profession, payment is made for one-fourth of accrued, but unused sick leave credit up to a maximum of 67 days for classified and 68 days for certificated personnel. In addition, upon retirement, \$12 for both classified and certificated personnel is paid for each day of sick leave accumulated above 200 days. Upon completion of ten or more years of service with the State, or other political subdivision, but less then ten years of service with the district and retirement from the profession, payment is made for one-fourth of accrued, but unused sick leave credit up to a maximum of 57 days for classified personnel, and up to a maximum of 62 days for certificated personnel. In addition, upon retirement, \$10 for classified personnel and \$12 for certificated personnel, is paid for each day of sick leave accumulated above 200 days.

B. Retirement Incentive

The District provides a retirement incentive plan for State Teachers Retirement System of Ohio (STRS Ohio) employees who become first time eligible for retirement or reach 30 years of service under STRS Ohio guidelines and retire effective at the end of the school year in which they qualify. Employees who enroll in the retirement incentive plan must submit written notification to the Superintendent on or before April 15 of the year of retirement. Employees who retired at the end of the 2009-2010 school year could elect a onetime cash payment of \$25,000, payable in January of the second calendar year following retirement; or have the district purchase two (2) years of service credit from STRS on their behalf. One employee took advantage of the \$25,000 cash payment, and twelve employees took advantage of the STRS service credit purchase. All service credit payments were made during fiscal year 2012.

C. Insurance Benefits

The District provides life insurance and accidental death and dismemberment insurance to most employees through National Term Life Insurance Company.

NOTES TO THE BASIC FINANCIAL STATEMENTS FOR THE FISCAL YEAR ENDED JUNE 30, 2012

NOTE 12 - RISK MANAGEMENT

A. Comprehensive

The District is exposed to various risks of loss related to torts; theft of, damage to, and destruction of assets; errors and omissions, injuries to employees and natural disasters. During fiscal year 2012, the District has contracted with private companies for various types of insurance as follows:

Type of Coverage	Amount of Coverage	<u>Deductible</u>
Buildings and Contents		
Replacement Cost	\$128,634,809	\$ 5,000
Inland Marine Coverage	various	500
Automobile Liability	1,000,000	0
Automobile Comprehensive	1,000,000	250
Automobile Collision	1,000,000	500
Uninsured Motorists	50,000	0
Employee Stop Gap Liability	1,000,000	0
School Leaders	1,000,000	2,500
Law Enforcement Professional Liability	1,000,000	2,500
Sexual Misconduct	1,000,000	0
Employee Benefits Liability	1,000,000	1,000
Umbrella Policy	10,000,000	10,000
General Liability:		
Per occurrence	1,000,000	0
Aggregate	2,000,000	0

Settled claims have not exceeded this commercial coverage in any of the past three years. There has been no significant reduction in coverage from the prior year.

B. Group Health and Dental Insurance

The District participates in the Stark County School Council of Governments Health Benefit Plan, a shared risk pool (Note 2.A.) to provide employee medical/surgical benefits. Rates are set through an annual calculation process. The District pays a monthly contribution which is placed in a common fund from which claim payments are made for all participating districts. The certified staff pays 10 percent of medical, dental and vision premiums and the classified staff pays \$25 per month for medical dental and vision monthly premiums.

Claims are paid for all participants regardless of claims flow. Upon termination, all District claims would be paid without regard to the District's account balance or the Directors have the right to hold monies for an exiting school district subsequent to the settlement of all expenses and claims.

C. Workers' Compensation

The District participates in the Stark County Schools Council of Governments Workers' Compensation Group Rating Plan (GRP), an insurance purchasing pool (Note 2.A.). The intent of the GRP is to achieve the benefit of a reduced premium for the District by virtue of its grouping and representation with other participants in the GRP. The workers' compensation experience of the participating school districts is calculated as one experience and a common premium rate is applied to all school districts in the GRP.

NOTES TO THE BASIC FINANCIAL STATEMENTS FOR THE FISCAL YEAR ENDED JUNE 30, 2012

NOTE 12 - RISK MANAGEMENT - (Continued)

Each participant pays its workers' compensation premium to the state based on the rate for the GRP rather than its individual rate. Participation in the GRP is limited to school districts that can meet the GRP's selection criteria. The firm of Comp Management, Inc. provides administrative, cost control and actuarial services to the GRP.

NOTE 13 - PENSION PLANS

A. School Employees Retirement System

Plan Description - The District contributes to the School Employees Retirement System (SERS), a cost-sharing, multiple-employer defined benefit pension plan. SERS provides retirement, disability, survivor benefits, annual cost-of-living adjustments, and death benefits to plan members and beneficiaries. Authority to establish and amend benefits is provided by Chapter 3309 of the Ohio Revised Code. SERS issues a publicly available, stand-alone financial report that includes financial statements and required supplementary information. That report may be obtained by writing to the School Employees Retirement System, 300 East Broad Street, Suite 100, Columbus, Ohio 43215-3746. It is also posted on the SERS' Ohio website, www.ohsers.org, under "Employers/Audit Resources".

Funding Policy - Plan members are required to contribute 10 percent of their annual covered salary and the District is required to contribute at an actuarially determined rate. The current District rate is 14 percent of annual covered payroll. A portion of the District's contribution is used to fund pension obligations with the remainder being used to fund health care benefits. For fiscal year 2012, 12.65 percent and 0.05 percent of annual covered salary was the portion used to fund pension obligations and death benefits, respectively. The contribution requirements of plan members and employers are established and may be amended by the SERS' Retirement Board up to a statutory maximum amount of 10 percent for plan members and 14 percent for employers. Chapter 3309 of the Ohio Revised Code provides statutory authority for member and employer contributions. The District's required contributions for pension obligations and death benefits to SERS for the fiscal years ended June 30, 2012, 2011 and 2010 were \$755,978, \$702,743 and \$719,441, respectively; 63.15 percent has been contributed for fiscal year 2012 and 100 percent for fiscal years 2011 and 2010.

B. State Teachers Retirement System of Ohio

Plan Description - The District participates in the State Teachers Retirement System of Ohio (STRS Ohio), a cost-sharing, multiple-employer public employee retirement plan. STRS Ohio provides retirement and disability benefits to members and death and survivor benefits to beneficiaries. STRS Ohio issues a stand-alone financial report that may be obtained by writing to STRS Ohio, 275 E. Broad St., Columbus, OH 43215-3771, by calling (888) 227-7877, or by visiting the STRS Ohio website at www.strsoh.org, under "Publications".

NOTES TO THE BASIC FINANCIAL STATEMENTS FOR THE FISCAL YEAR ENDED JUNE 30, 2012

NOTE 13 - PENSION PLANS - (Continued)

New members have a choice of three retirement plans, a Defined Benefit (DB) Plan, a Defined Contribution (DC) Plan and a Combined Plan. The DB plan offers an annual retirement allowance based on final average salary times a percentage that varies based on years of service, or an allowance based on a member's lifetime contributions and earned interest matched by STRS Ohio funds divided by an actuarially determined annuity factor. The DC Plan allows members to place all their member contributions and employer contributions equal to 10.5 percent of earned compensation into an investment account. Investment decisions are made by the member. A member is eligible to receive a retirement benefit at age 50 and termination of employment. The member may elect to receive a lifetime monthly annuity or a lump sum withdrawal. The Combined Plan offers features of both the DC Plan and the DB Plan. In the Combined Plan, member contributions are invested by the member, and employer contributions are used to fund the defined benefit payment at a reduced level from the regular DB Plan. The DB portion of the Combined Plan payment is payable to a member on or after age 60; the DC portion of the account may be taken as a lump sum or converted to a lifetime monthly annuity at age 50. Benefits are established by Chapter 3307 of the Ohio Revised Code.

A DB or Combined Plan member with five or more years credited service who becomes disabled may qualify for a disability benefit. Eligible spouses and dependents of these active members who die before retirement may qualify for survivor benefits. Members in the DC Plan who become disabled are entitled only to their account balance. If a member of the DC Plan dies before retirement benefits begin, the member's designated beneficiary is entitled to receive the member's account balance.

Funding Policy - For fiscal year 2012, plan members were required to contribute 10 percent of their annual covered salaries. The District was required to contribute 14 percent; 13 percent was the portion used to fund pension obligations. Contribution rates are established by the State Teachers Retirement Board, upon recommendations of its consulting actuary, not to exceed statutory maximum rates of 10 percent for members and 14 percent for employers. Chapter 3307 of the Ohio Revised Code provides statutory authority for member and employer contributions.

The District's required contributions for pension obligations to STRS Ohio for the fiscal years ended June 30, 2012, 2011 and 2010 were \$2,734,247, \$2,662,045 and \$2,720,434, respectively; 84.22 percent has been contributed for fiscal year 2012 and 100 percent for fiscal years 2011 and 2010.

C. Social Security System

Effective July 1, 1991, all employees not otherwise covered by the SERS/STRS Ohio have an option to choose Social Security or the SERS/STRS Ohio. As of June 30, 2012, certain members of the Board of Education have elected Social Security. The District's liability is 6.2 percent of wages paid.

NOTES TO THE BASIC FINANCIAL STATEMENTS FOR THE FISCAL YEAR ENDED JUNE 30, 2012

NOTE 14 - POSTEMPLOYMENT BENEFITS

A. School Employees Retirement System

Plan Description - The District participates in two cost-sharing, multiple employer postemployment benefit plans administered by the School Employees Retirement System (SERS) for non-certificated retirees and their beneficiaries, a Health Care Plan and a Medicare Part B Plan. The Health Care Plan includes hospitalization and physicians' fees through several types of plans including HMO's, PPO's, Medicare Advantage, and traditional indemnity plans. A prescription drug program is also available to those who elect health coverage. SERS employs two third-party administrators and a pharmacy benefit manager to manage the self-insurance and prescription drug plans, respectively. The Medicare Part B Plan reimburses Medicare Part B premiums paid by eligible retirees and beneficiaries as set forth in Section 3309.69 of the Ohio Revised Code. Qualified benefit recipients who pay Medicare Part B premiums may apply for and receive a monthly reimbursement from SERS. The reimbursement amount is limited by statute to the lesser of the January 1, 1999 Medicare Part B premium or the current premium. The Medicare Part B premium for calendar year 2011 (latest information available) was \$96.40 for most participants, but could be as high as \$369.10 per month depending on their income and the SERS' reimbursement to retirees was \$45.50. Benefit provisions and the obligations to contribute are established by the System based on authority granted by State statute. The financial reports of both Plans are included in the SERS Comprehensive Annual Financial Report which is available by contacting SERS at 300 East Broad St., Suite 100, Columbus, Ohio 43215-3746. It is also posted on the SERS' Ohio website, www.ohsers.org, under "Employers/Audit Resources".

Funding Policy - State statute permits SERS to fund the health care benefits through employer contributions. Each year, after the allocation for statutorily required benefits, the Retirement Board allocates the remainder of the employer contribution of 14 percent of covered payroll to the Health Care Fund. The Health Care Fund was established and is administered in accordance with Internal Revenue Code Section 105(e). For 2012, 0.55 percent of covered payroll was allocated to health care. An additional health care surcharge on employers is collected for employees earning less than an actuarially determined minimum compensation amount, pro-rated according to service credit earned. Statutes provide that no employer shall pay a health care surcharge greater than 2.0 percent of that employer's SERS-covered payroll; nor may SERS collect in aggregate more than 1.5 percent of the statewide SERS-covered payroll for the health care surcharge. For fiscal year 2012, the actuarially determined amount was \$35,800.

Active members do not contribute to the postemployment benefit plans. The Retirement Board establishes the rules for the premiums paid by the retirees for health care coverage for themselves and their dependents or for their surviving beneficiaries. Premiums vary depending on the plan selected, qualified years of service, Medicare eligibility and retirement status.

The District's contributions for health care (including surcharge) for the fiscal years ended June 30, 2012, 2011 and 2010 were \$121,764, \$172,222 and \$113,706, respectively; 63.15 percent has been contributed for fiscal year 2012 and 100 percent for fiscal years 2011 and 2010.

The Retirement Board, acting with advice of the actuary, allocates a portion of the employer contribution to the Medicare B Fund. For fiscal year 2012, this actuarially required allocation was 0.75 percent of covered payroll. The District's contributions for Medicare Part B for the fiscal years ended June 30, 2012, 2011, and 2010 were \$44,644, \$45,223 and \$42,784, respectively; 63.15 percent has been contributed for fiscal year 2012 and 100 percent for fiscal years 2011 and 2010.

NOTES TO THE BASIC FINANCIAL STATEMENTS FOR THE FISCAL YEAR ENDED JUNE 30, 2012

NOTE 14 - POSTEMPLOYMENT BENEFITS - (Continued)

B. State Teachers Retirement System of Ohio

Plan Description - The District contributes to the cost sharing, multiple employer defined benefit Health Plan (the "Plan") administered by the State Teachers Retirement System of Ohio (STRS Ohio) for eligible retirees who participated in the defined benefit or combined pension plans offered by STRS Ohio. Benefits include hospitalization, physicians' fees, prescription drugs and reimbursement of monthly Medicare Part B premiums. The Plan is included in the report of STRS Ohio which may be obtained by visiting www.strsoh.org, under "Publications" or by calling (888) 227-7877.

Funding Policy - Ohio law authorizes STRS Ohio to offer the Plan and gives the Retirement Board authority over how much, if any, of the health care costs will be absorbed by STRS Ohio. Active employee members do not contribute to the Plan. All benefit recipients pay a monthly premium. Under Ohio law, funding for post-employment health care may be deducted from employer contributions. For 2012, STRS Ohio allocated employer contributions equal to 1 percent of covered payroll to the Health Care Stabilization Fund. The District's contributions for health care for the fiscal years ended June 30, 2012, 2011 and 2010 were \$210,327, \$204,773 and \$209,264, respectively; 84.22 percent has been contributed for fiscal year 2012 and 100 percent for fiscal years 2011 and 2010.

NOTE 15 - BUDGETARY BASIS OF ACCOUNTING

While reporting financial position, results of operations, and changes in fund balance on the basis of generally accepted accounting principles (GAAP), the budgetary basis as provided by law is based upon accounting for certain transactions on a basis of cash receipts and disbursements.

The Statement of Revenue, Expenditures and Changes in Fund Balance - Budget and Actual (non-GAAP budgetary basis) presented for the general fund is presented on the budgetary basis to provide a meaningful comparison of actual results with the budget. The major differences between the budget basis and the GAAP basis are that:

- (a) Revenues and other financing sources are recorded when received in cash (budget basis) as opposed to when susceptible to accrual (GAAP basis);
- (b) Expenditures and other financing uses are recorded when paid in cash (budget basis) as opposed to when the liability is incurred (GAAP basis);
- (c) In order to determine compliance with Ohio law, and to reserve that portion of the applicable appropriation, total outstanding encumbrances (budget basis) are recorded as the equivalent of an expenditure, as opposed to a reservation of fund balance for that portion of outstanding encumbrances not already recognized as an account payable (GAAP basis);
- (d) Advances-in and advances-out are operating transactions (budget basis) as opposed to balance sheet transactions (GAAP basis); and,
- (e) Some funds are included in the general fund (GAAP basis), but have separate legally adopted budgets (budget basis).

NOTES TO THE BASIC FINANCIAL STATEMENTS FOR THE FISCAL YEAR ENDED JUNE 30, 2012

NOTE 15 - BUDGETARY BASIS OF ACCOUNTING - (Continued)

The adjustments necessary to convert the results of operations for the year on the budget basis to the GAAP basis for the general fund is as follows:

Net Change in Fund Balance

	General fund
Budget basis	\$ 1,074,488
Net adjustment for revenue accruals	(1,679,726)
Net adjustment for expenditure accruals	(1,201,618)
Net adjustment for other sources/uses	825,649
Funds budgeted elsewhere	(23,587)
Adjustment for encumbrances	299,810
GAAP basis	\$ (704,984)

Certain funds that are legally budgeted in separate special revenue funds are considered part of the general fund on a GAAP basis. This includes the special rotary fund, the uniform school supplies fund, the adult education fund and the public school support fund.

NOTE 16 - CONTINGENCIES

A. Grants

The Auditor of State is currently performing a statewide review of supporting documentation for student attendance data reported to the Ohio Department of Education. The results of this review are still pending and will be reported separately to the Ohio Department of Education at a later date.

The School District received financial assistance from federal and State agencies in the form of grants. The expenditure of funds received under these programs generally requires compliance with terms and conditions specified in the grant agreements and is subject to audit by the grantor agencies. Any disallowed claims resulting from such audits could become a liability of the general fund or other applicable funds. This also encompasses the Auditor of State's ongoing review of student attendance data. However, the effect of any such disallowed claims on the overall financial position of the District at June 30, 2012, if applicable, cannot be determined at this time.

B. Litigation

The District is not a party to legal proceedings that would have a material effect on the financial condition of the District.

NOTES TO THE BASIC FINANCIAL STATEMENTS FOR THE FISCAL YEAR ENDED JUNE 30, 2012

NOTE 17 - STATUTORY RESERVES

The District is required by State law to annually set-aside certain general fund revenue amounts, as defined by statutory formula, for the acquisition and construction of capital improvements. Amounts not spent by the end of the fiscal year or offset by similarly restricted resources received during the year must be held in cash at fiscal year-end. This amount must be carried forward to be used for the same purpose in future years. Expenditures exceeding the set-aside requirement may not be carried forward to the next fiscal year.

The following cash-basis information describes the change in the fiscal year-end set-aside amount for capital improvements. Disclosure of this information is required by State statute.

	_	Capital covements
Set-aside balance June 30, 2011	\$	-
Current year set-aside requirement		802,905
Contributions in excess of the current fiscal year set-aside requirement		-
Current year qualifying expenditures	(1	,264,680)
Excess qualified expenditures from prior years		-
Current year offsets		-
Waiver granted by ODE		-
Prior year offset from bond proceeds		<u> </u>
Total	\$	(461,775)
Balance carried forward to fiscal year 2013	\$	
Set-aside balance June 30, 2012	\$	

In addition to the above statutory set-aside, the District also has \$2,542 in monies restricted for school bus purchases.

A schedule of the restricted assets at June 30, 2012 follows:

Amount restricted for school bus purchases \$ 2,542

NOTES TO THE BASIC FINANCIAL STATEMENTS FOR THE FISCAL YEAR ENDED JUNE 30, 2012

NOTE 18 - OTHER COMMITMENTS

The District utilizes encumbrance accounting as part of its budgetary controls. Encumbrances outstanding at year-end are reservations of fund balance for subsequent-year expenditures and may be reported as part of restricted, committed, or assigned classifications of fund balance. At year end, the District's commitments for encumbrances in the governmental funds were as follows:

	Y	ear-End
Fund Type	Enc	umbrances
General fund Other governmental	\$	215,506 43,440
Total	<u>\$</u>	258,946

FEDERAL AWARDS RECEIPTS AND EXPENDITURES SCHEDULE FOR THE YEAR ENDED JUNE 30, 2012

Federal Grantor/ Pass Through Grantor/ Program Title	Federal CFDA Number	Receipts	Non-Cash Receipts	Expenditures	Non-Cash Expenditures
U.S. DEPARTMENT OF AGRICULTURE Passed Through Ohio Department of Education:					
Child Nutrition Cluster: Cash Assistance: National School Breakfast Program National School Lunch Program	10.553 10.555	\$37,237 427,696		\$37,237 427,696	
Non-Cash Assistance (Food Distribution) National School Lunch Program	10.555	427,090	\$61,411	427,096	\$61,411
Total Child Nutrition Cluster	10.000	464,933	61,411	464,933	61,411
Total U.S. Department of Agriculture		464,933	61,411	464,933	61,411
U.S. DEPARTMENT OF EDUCATION Passed Through Ohio Department of Education:					
Special Education Cluster: Special Education Grants to States	84.027	964,340		991,893	
ARRA Special Education Grants to States	84.391	88,236		110,805	
Special Education Preschool Grants	84.173	26,714		26,714	
ARRA Special Education Preschool Grants	84.392	0		714	
Total Special Education Cluster		1,079,290		1,130,126	
Title I, Grants to Local Educational Agencies	84.010	351,700		348,585	
ARRA Title I, Grants to Local Educational Agencies	84.389	0		176	
Total Title I Grants		351,700		348,761	
Education Jobs Fund	84.410	19,499		19,499	
Improving Teacher Quality State Grants	84.367	128,478		133,381	
Safe and Drug-Free Schools and Communities National Programs	84.186	0		0	
Education Technology State Grants	84.318	0		0	
ARRA State Fiscal Stabilization Fund (SFSF)	84.394	0		0	
Passed Through Plain Local School District - Fiscal Agent of Compact:					
Career and Technical Education Basic Grants to States	84.048	31,500		31,500	
Total U.S. Department of Education		1,610,467		1,663,267	
Totals		\$2,075,400	\$61,411	\$2,128,200	\$61,411

The accompanying notes to this schedule are an integral part of this schedule.

NOTES TO THE FEDERAL AWARDS EXPENDITURES SCHEDULE FISCAL YEAR ENDED JUNE 30, 2012

NOTE A - SIGNIFICANT ACCOUNTING POLICIES

The accompanying Federal Awards Receipts and Expenditures Schedule (the Schedule) reports the North Canton City School District's (the District's) federal award programs' receipts and disbursements. The schedule has been prepared on the cash basis of accounting.

NOTE B - CHILD NUTRITION CLUSTER

The District commingles cash receipts from the U.S. Department of Agriculture with similar State grants. When reporting expenditures on this Schedule, the District assumes it expends federal monies first.

NOTE C - FOOD DONATION PROGRAM

The District reports commodities consumed on the Schedule at the fair value. The District allocated donated food commodities to the respective program that benefitted from the use of those donated food commodities.

INDEPENDENT ACCOUNTANTS' REPORT ON INTERNAL CONTROL OVER FINANCIAL REPORTING AND ON COMPLIANCE AND OTHER MATTERS REQUIRED BY GOVERNMENT AUDITING STANDARDS

North Canton City School District Stark County 525 Seventh Street NE North Canton, Ohio 44720

To the Board of Education:

We have audited the financial statements of the governmental activities, each major fund, and the aggregate remaining fund information of North Canton City School District, Stark County, (the District) as of and for the year ended June 30, 2012, which collectively comprise the District's basic financial statements and have issued our report thereon dated September 7, 2012. We conducted our audit in accordance with auditing standards generally accepted in the United States of America and the standards applicable to financial audits contained in the Comptroller General of the United States' *Government Auditing Standards*.

Internal Control Over Financial Reporting

In planning and performing our audit, we considered the District's internal control over financial reporting as a basis for designing our audit procedures for the purpose of expressing our opinion on the financial statements, but not for the purpose of opining on the effectiveness of the District's internal control over financial reporting. Accordingly, we have not opined on the effectiveness of the District's internal control over financial reporting.

A deficiency in internal control exists when the design or operation of a control does not allow management or employees, when performing their assigned functions, to prevent, or detect and timely correct misstatements. A material weakness is a deficiency, or combination of internal control deficiencies resulting in more than a reasonable possibility that a material misstatement of the District's financial statements will not be prevented, or detected and timely corrected.

Our consideration of internal control over financial reporting was for the limited purpose described in the first paragraph of this section and was not designed to identify all deficiencies in internal control over financial reporting that might be deficiencies, significant deficiencies or material weaknesses. We did not identify any deficiencies in internal control over financial reporting that we consider material weaknesses, as defined above.

Compliance and Other Matters

As part of reasonably assuring whether the District's financial statements are free of material misstatement, we tested its compliance with certain provisions of laws, regulations, contracts, and grant agreements, noncompliance with which could directly and materially affect the determination of financial statement amounts. However, providing an opinion on compliance with those provisions was not an objective of our audit and accordingly, we do not express an opinion. The results of our tests disclosed no instances of noncompliance or other matters we must report under *Government Auditing Standards*.

North Canton City School District Stark County Independent Accountants' Report on Internal Control Over Financial Reporting and on Compliance and Other Matters Required by *Government Auditing Standards* Page 2

We did note a certain matter not requiring inclusion in this report that we reported to the District's management in a separate letter dated September 7, 2012.

We intend this report solely for the information and use of management, the audit committee, Board of Education, federal awarding agencies and pass-through entities and others within the District. We intend it for no one other than these specified parties.

Dave Yost Auditor of State

September 7, 2012

INDEPENDENT ACCOUNTANTS' REPORT ON COMPLIANCE WITH REQUIREMENTS APPLICABLE TO EACH MAJOR FEDERAL PROGRAM AND ON INTERNAL CONTROL OVER COMPLIANCE REQUIRED BY OMB CIRCULAR A-133

North Canton City School District Stark County 525 Seventh Street NE North Canton, Ohio 44720

To the Board of Education:

Compliance

We have audited the compliance of North Canton City School District (the District) with the types of compliance requirements described in the U.S. Office of Management and Budget (OMB) *Circular A-133, Compliance Supplement* that could directly and materially affect each of the North Canton City School District's major federal programs for the year ended June 30, 2012. The *summary of auditor's results* section of the accompanying schedule of findings identifies the District's major federal programs. The District's management is responsible for complying with the requirements of laws, regulations, contracts, and grants applicable to each major federal program. Our responsibility is to opine on the District's compliance based on our audit.

Our compliance audit followed auditing standards generally accepted in the United States of America; the standards applicable to financial audits included in the Comptroller General of the United States' Government Auditing Standards; and OMB Circular A-133, Audits of States, Local Governments, and Non-Profit Organizations. These standards and OMB Circular A-133 require that we plan and perform the audit to reasonably assure whether noncompliance occurred with the compliance requirements referred to above that could directly and materially affect a major federal program. An audit includes examining, on a test basis, evidence about the District's compliance with these requirements and performing other procedures we considered necessary in the circumstances. We believe our audit provides a reasonable basis for our opinion. Our audit does not provide a legal determination on the District's compliance with these requirements.

In our opinion, the North Canton City School District complied, in all material respects, with the requirements referred to above that could directly and materially affect each of its major federal programs for the year ended June 30, 2012.

North Canton City School District Stark County Independent Accountants' Report on Compliance with Requirements Applicable to Each Major Federal Program and On Internal Control Over Compliance Required By OMB Circular A-133 Page 2

Internal Control Over Compliance

The District's management is responsible for establishing and maintaining effective internal control over compliance with the requirements of laws, regulations, contracts, and grants applicable to federal programs. In planning and performing our audit, we considered the District's internal control over compliance with requirements that could directly and materially affect a major federal program, to determine our auditing procedures for the purpose of opining on compliance and to test and report on internal control over compliance in accordance with OMB Circular A-133, but not for the purpose of opining on the effectiveness of internal control over compliance. Accordingly, we have not opined on the effectiveness of the District's internal control over compliance.

A deficiency in internal control over compliance exists when the design or operation of a control over compliance does not allow management or employees, when performing their assigned functions, to prevent, or to timely detect and correct, noncompliance with a federal program compliance requirement. A material weakness in internal control over compliance is a deficiency, or combination of deficiencies, in internal control over compliance, such that there is a reasonable possibility that material noncompliance with a federal program compliance requirement will not be prevented, or timely detected and corrected.

Our consideration of internal control over compliance was for the limited purpose described in the first paragraph of this section and would not necessarily identify all deficiencies in internal control over compliance that might be deficiencies, significant deficiencies or material weaknesses. We did not identify any deficiencies in internal control over compliance that we consider to be material weaknesses, as defined above.

We intend this report solely for the information and use of the audit committee, management, Board of Education, others within the entity, federal awarding agencies, and pass-through entities. It is not intended for anyone other than these specified parties.

Dave Yost Auditor of State

September 7, 2012

SCHEDULE OF FINDINGS OMB CIRCULAR A -133 § .505 JUNE 30, 2012

1. SUMMARY OF AUDITOR'S RESULTS

(d)(1)(i)	Type of Financial Statement Opinion	Unqualified
(d)(1)(ii)	Were there any material control weaknesses reported at the financial statement level (GAGAS)?	No
(d)(1)(ii)	Were there any significant deficiencies in internal control reported at the financial statement level (GAGAS)?	No
(d)(1)(iii)	Was there any reported material noncompliance at the financial statement level (GAGAS)?	No
(d)(1)(iv)	Were there any material internal control weaknesses reported for major federal programs?	No
(d)(1)(iv)	Were there any significant deficiencies in internal control reported for major federal programs?	No
(d)(1)(v)	Type of Major Programs' Compliance Opinion	Unqualified
(d)(1)(vi)	Are there any reportable findings under § .510(a)?	No
(d)(1)(vii)	Major Programs (list):	Nutrition Cluster CFDA #'s 10.555 and 10.553; Special Education Cluster CFDA #'s 84.027, 84.173, 84.391, and 84.392
(d)(1)(viii)	Dollar Threshold: Type A\B Programs	Type A: > \$ 300,000 Type B: all others
(d)(1)(ix)	Low Risk Auditee?	Yes

2. FINDINGS RELATED TO THE FINANCIAL STATEMENTS REQUIRED TO BE REPORTED IN ACCORDANCE WITH GAGAS

None.

3.	FINDINGS A	AND QUESTIONED C	OSTS FOR FEDERAL	AWARDS
----	------------	------------------	------------------	--------

None.





NORTH CANTON CITY SCHOOL DISTRICT

STARK COUNTY

CLERK'S CERTIFICATION

This is a true and correct copy of the report which is required to be filed in the Office of the Auditor of State pursuant to Section 117.26, Revised Code, and which is filed in Columbus, Ohio.

CLERK OF THE BUREAU

Susan Babbitt

CERTIFIED OCTOBER 18, 2012